

## FY 2006 Operating Budget

Miami-Dade Aviation Department A Department of Miami-Dade County, Florida

Prepared by: Financial Planning & Performance Analysis

# Carlos Alvarez *Mayor*

#### **Board of County Commissioners**

Joe A. Martinez *Chairman* 

Dennis C. Moss *Vice Chairman* 

Barbara J. Jordan Dorrin D. Rolle Dr. Barbara Carey-Shuler, Ed. D. Sally A. Heyman Bruno A. Barreiro Rebeca Sosa Carlos A. Gimenez Katy Sorenson Dennis C. Moss Sen. Javier D. Souto Joe A. Martinez José "Pepe" Diaz Natacha Seijas

Harvey Ruvin

Clerk of the Circuit & County Courts

George M. Burgess
County Manager

Robert A. Ginsburg

County Attorney

Jennifer Glazer-Moon

Director, Office of Strategic Business Management

#### Aviation Department Staff

José Abreu, P.E. Aviation Director

Susan Warner-Dooley Chief Financial Officer

Bruce Drum

Deputy Director of Operations

Deputy Director of Business & Administration

John Cosper Deputy Director of CIP

Mark Forare

Assistant Director for Security

Maximo Fajardo Assistant Director for Facilities Management

Bobbie Phillips
Assistant Director for Administration

Miguel Southwell
Assistant Director for Business

Narinder Jolly
Assistant Director for Facilities Development

# Table of Contents

	Page
Introduction	
Business Plan & Outlook	1
Budget Summary	
Operating Budget Summary	3
Aviation Statistics	
Passengers	4
Landed Weight	5
Seats	6
Operations	7
Airline Rates & Charges	
Calculation Summary	8
Airline Rate Comparison	9
Airline Cost Per Enplaned Passenger	10
rimine cost i er Emplaned i assenger	10
Revenues	
Operating Revenues Summary	11
Expenditures	
Operating Expenditure Summary	16
Administrative Reimbursement Calculation	
Reimbursement Summary	34
Summary of Direct & Indirect County Expenses	35
Investments	
Debt Service Coverage	36
Grant Funding Summary	37
Reserve Maintenance	
Reserve Maintenance Summary	38
Reserve Maintenance by Division	39
Divisional Budgets	
Budget by Group Summary	49

# Table of Contents

	Page
Group 1 – Aviation Director	
Group Summary	51
Executive	53
Legal	56
Governmental Affairs	59
Minority Affairs	62
Standards & Compliance	65
Group 2 – Chief Financial Officer	
Group Summary	68
Accounting	70
Capital Finance	73
Financial Planning & Performance Analysis	76
Grants Management	79
Strategic Planning	82
Group 3 – Deputy Director of Operations	
Group Summary	85
Security Summary	87
Security	89
Police Services	92
Security & Safety	95
Operations Summary	98
Fire & Rescue	100
Airside Operations	103
Terminal Operations	106
Landside Operations	109
General Aviation Airports	112
Aviation Noise Abatement	115
Facilities Contracts Management	118
Facilities Management Summary	121
Facilities Management	123
Maintenance	126

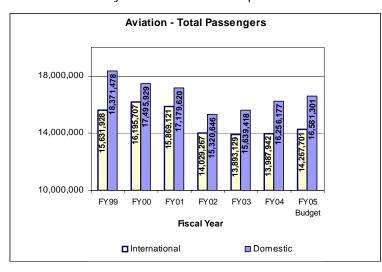
# Table of Contents

	Page
Group 4 – Deputy Director of Business Administration	
Group Summary	131
Administration Summary	133
Administration	135
Administrative Services	138
Contracts Administration.	141
Technical Support	144
Information Systems	147
Procurement	150
Business Summary	153
Business	155
Properties	158
Fine Arts & Cultural Affairs	161
Public Affairs	164
Marketing	167
Customer Service	170
Commercial Operations	173
Group 5 – Deputy Director of CIP	
Group Summary	176
Facilities Development	178
Facilities	181
Aviation Planning	184
Civil Environmental Engineering.	187
Group 6 – Non-Departmental Summary	190
Group 7 – Management Agreements Summary	191
Promotional Funding	192
Ordinance	195
Summary of New & Revised Rates	198

## Miami International Airport

Miami International Airport (MIA) continues to be a worldwide leader among airports. The Airport benefits from its geographical location, especially its proximity to Latin America and the Caribbean. MIA is among the leaders in the United States and international airports in passengers and cargo, ranking among the top ten in many categories. For example, 49% percent of all passenger flights between the United States and South America, 33% percent to Central America, and 21% percent to the Caribbean originate from MIA. Over 84,000 passengers use MIA daily for either business, pleasure, or to connect to another flight. MIA is third in international passenger seats available. MIA also ranks first in the United States for international freight. Airlines use MIA to serve a total of 145 cities on 4 continents with 35 freight operators, and processes 82% percent and 77% percent of all exports and imports between the United States, Latin America and the Caribbean, respectively.

MIA is a major economic catalyst in the community. MIA and its related businesses generate over \$19 billion annually in local economic impact and accounts for nearly 20 percent of the County's



gross product. Approximately 65 percent of the commercial and industrial developments in west Miami-Dade are directly related to MIA. Approximately 75 percent of the office space south of the Airport within the Blue Lagoon area is occupied multinational by major corporations such as Canon, Hewlett-Packard, Komatsu and Oracle that choose to be close to MIA for their extensive international transportation needs. Maior banks

financial institutions have been attracted to Miami-Dade County by the activities of hundreds of import/export companies, over 1,000 freight forwarders and an excess of 100 flower importers. Approximately 50 international banks currently conduct business in Miami-Dade County.

It is estimated that MIA sustains more than 200,000 jobs in our community. In excess of 37,000 people are employed at MIA and approximately 80,000 people work in aviation-related facilities near the Airport. The local community and economy benefit from MIA's growth. Restaurants, hotels, and retailers among many other local businesses, and the tourism and cruise industries benefited from \$9 billion in visitor spending in 2003. These visitor purchases in turn supported more than 156,000 direct, induced, and indirect jobs in the Miami-Dade County area.

MIA's passenger traffic has suffered since the mid-1990's due to increased competition for passengers and Latin America's continued economic turbulence. Overall passenger traffic declined from 1996 to 2001 by 1%.

With the further drastic reductions in passenger traffic due to the aftermath of the terrorist attacks of September 11, the war in Iraq, the continued slowdown of the U.S. and global economy, continued competition from other airports, and financial struggles in the airline industry, passenger activity is expected to slowly recover to FY 1999-00 levels in FY 2011-12 and is expected to reach 36 million annual passengers in FY 2014-15. MIA's air cargo traffic has seen significant fluctuations during the past ten years, but has consistently grown during the past three years.

MIA has an approved Capital Improvement Program (CIP) of \$5.2 to de-congest and expand MIA in a manner that accommodates its hub airline, and increases its airfield capacity. The CIP will continue to be an enormous stimulus to the local economy. Aviation industry trends have changed over the last several years. The CIP for MIA was modified in 2001 to support these trends, including changes to accommodate the alliance and code share partnering of airlines, passenger trends and new markets, and trends in aircraft type and level of service for commuter aircraft. The CIP is reviewed on an annual basis with some projects considered for deferment as higher priorities present themselves.

The Miami-Dade County System of Airports also includes Homestead General Airport, Kendall-Tamiami Executive Airport, Opa-locka Airport, Opa-locka West, and Dade-Collier Training and Transition Airport. These airports play an important system-wide role in serving corporate and general aviation needs throughout the county while preserving capacity at MIA for mainline service.

Currently, the Department's bonds are rated at A1 with negative outlook by Moody's, A- with negative outlook by Standard & Poors, and A with stable outlook by Fitch Ratings. All of the rating agencies cite MIA's role as the nation's largest international gateway to Latin America as an important strength. While the heightened security requirements in recent years and the current airline industry condition have negatively affected MIA, it can be expected that MIA will continue to be a strong economic driver of the local economy over the next five years.

		Adopted Budget FY 2005		Actual FY 2005	 Adopted Budget FY 2006
Operating Revenues		_		_	
Aviation Revenues	\$	230,510,509	\$	214,443,666	258,326,347
Rental Revenues		86,909,260		85,998,493	86,758,608
Other Revenues		21,958,732		24,702,384	19,606,641
Commercial Operations		60,097,811		68,649,479	66,518,221
Concessions		79,920,530		77,283,963	77,124,970
General Aviation Airports		3,653,233		4,328,151	4,522,898
Total Operating Revenues	\$	483,050,075	\$	475,406,136	\$ 512,857,685
Operating Expenses					
Salary/Fringes					
Regular	<i>\$</i>	100,542,065	\$	100,811,724	\$ 92,016,969
Over-time		6,306,262		8,546,295	4,695,154
Fringes		29,043,228		32,321,075	30,358,494
Total Salary/Fringes	\$	135,891,555	<b>\$</b>	141,679,094	\$ 127,070,617
Outside Contract Services		58,167,209		44,322,076	78,332,205
Utillities		38,349,966		36,933,692	44,985,626
G & A Expenses		17,721,364		20,045,465	16,575,873
G & A Administrative Support		9,587,584		9,587,584	8,896,416
Insurance		13,200,000		13,166,896	10,461,000
Other		-		-	-
Capital		1,484,010		2,962,495	583,320
Total Other	\$	138,510,133	\$	127,018,208	\$ 159,834,440
Management Agreements		62,908,385		59,211,897	67,893,947
Total Operating Expenses	\$	337,310,073	\$	327,909,199	\$ 354,799,004
Transfer to Other Funds		-		_	
Transfer to Improvement Fund		24,659,678		54,026,522	25,582,088
Transfer to Debt Service		143,993,793		138,932,742	157,910,448
Transfer to Reserve Maintenance		15,000,000		15,000,000	7,500,000
Transfer to Construction Fund		-		-	-
Transfer to Renewal & Replacement		-		_	-
Total Transfers	<i>\$</i>	183,653,471	\$	207,959,264	\$ 190,992,536
Cash Reserve		45,536,860		51,952,250	47,897,866
Total Expenses and Transfers	\$	566,500,404	\$	587,820,713	\$ 593,689,406
Net Operating Income	\$	145,740,002	\$	147,496,937	\$ 158,058,681
Total Enplaned Passengers Total Positions		1,868		1,657	1,644

### MONTHLY INTERNATIONAL ENPLANED PASSENGERS

	Projected					
	05-06	04-05	03-04	02-03	01-02	00-01
OCT	503,451	499,455	502,951	519,800	464,179	605,768
NOV	555,669	551,259	563,407	562,171	531,052	634,093
DEC	703,508	693,907	702,778	705,676	680,606	712,761
JAN	619,663	614,745	587,401	597,054	684,664	690,421
FEB	538,628	534,353	539,495	528,369	549,887	614,785
MAR	648,485	643,338	585,457	565,545	609,089	709,437
APR	542,446	538,141	549,707	527,422	553,145	662,433
MAY	580,235	575,630	545,980	523,972	560,490	632,167
JUN	631,621	626,608	617,211	602,701	621,582	704,695
JUL	698,011	692,471	687,896	679,631	691,553	764,112
AUG	650,310	610,987	641,939	661,670	689,334	761,619
SEP	477,264	489,285	430,433	473,517	503,283	462,810
	7,149,291	7,070,179	6,954,655	6,947,528	7,138,864	7,955,101

### MONTHLY DOMESTIC ENPLANED PASSENGERS

	Projected					
	05-06	04-05	03-04	02-03	01-02	00-01
OCT	614,722	609,843	586,445	573,510	483,002	634,991
NOV	652,800	647,619	666,496	625,106	566,439	700,140
DEC	670,006	660,670	679,618	676,440	603,906	688,390
JAN	775,003	768,852	758,874	716,221	684,664	814,351
FEB	668,503	663,197	702,011	625,496	629,559	701,551
MAR	818,119	811,626	808,693	767,160	771,513	856,937
APR	750,926	744,966	755,609	663,263	705,884	816,743
MAY	737,477	731,624	675,812	643,585	653,317	725,105
JUN	727,263	721,491	675,892	627,388	652,089	712,896
JUL	766,738	760,653	713,231	652,369	688,063	761,968
AUG	698,656	686,197	689,663	729,300	676,993	745,123
SEP	499,578	566,341	450,557	492,543	500,431	410,292
	8,379,791	8,373,079	8,162,901	7,792,381	7,615,860	8,568,487

#### MONTHLY COMBINED ENPLANED PASSENGERS

	Projected					
	05-06	04-05	03-04	02-03	01-02	00-01
OCT	1,118,173	1,109,298	1,089,396	1,093,310	947,181	1,240,759
NOV	1,208,469	1,198,878	1,229,903	1,187,277	1,097,491	1,334,233
DEC	1,373,514	1,354,577	1,382,396	1,382,116	1,284,512	1,401,151
JAN	1,394,666	1,383,597	1,346,275	1,313,275	1,369,328	1,504,772
FEB	1,207,131	1,197,550	1,241,506	1,153,865	1,179,446	1,316,336
MAR	1,466,604	1,454,964	1,394,150	1,332,705	1,380,602	1,566,374
APR	1,293,372	1,283,107	1,305,316	1,190,685	1,259,029	1,479,176
MAY	1,317,712	1,307,254	1,221,792	1,167,557	1,213,807	1,357,272
JUN	1,358,884	1,348,099	1,293,103	1,230,089	1,273,671	1,417,591
JUL	1,464,749	1,453,124	1,401,127	1,332,000	1,379,616	1,526,080
AUG	1,348,966	1,297,184	1,331,602	1,390,970	1,366,327	1,506,742
SEP	976,842	1,055,626	880,990	966,060	1,003,714	873,102
	15,529,082	15,443,258	15,117,556	14,739,909	14,754,724	16,523,588

#### MONTHLY INTERNATIONAL LANDED WEIGHT

	Projected					
	05-06	04-05	03-04	02-03	01-02	00-01
OCT	1,473,032	1,471,560	1,455,775	1,445,492	1,415,482	1,440,476
NOV	1,458,528	1,457,071	1,478,136	1,469,996	1,365,086	1,433,508
DEC	1,640,701	1,639,062	1,624,783	1,585,055	1,519,818	1,554,198
JAN	1,600,759	1,599,160	1,619,807	1,566,002	1,483,262	1,613,246
FEB	1,464,109	1,462,646	1,460,726	1,352,549	1,360,565	1,481,573
MAR	1,565,263	1,563,699	1,514,410	1,475,841	1,470,582	1,600,382
APR	1,513,408	1,511,896	1,481,318	1,401,524	1,425,831	1,542,284
MAY	1,447,744	1,446,298	1,498,730	1,359,074	1,451,233	1,576,418
JUN	1,428,524	1,427,097	1,500,959	1,374,885	1,421,314	1,488,104
JUL	1,495,365	1,493,871	1,651,959	1,485,029	1,547,770	1,465,555
AUG	1,433,075	1,431,643	1,571,607	1,497,328	1,565,449	1,533,536
SEP	1,361,834	1,356,408	1,324,738	1,392,546	1,454,635	1,264,753
	17,882,341	17,860,411	18,182,948	17,405,321	17,481,027	17,994,033

### MONTHLY DOMESTIC LANDED WEIGHT

	Projected					
	05-06	04-05	03-04	02-03	01-02	00-01
OCT	1,126,222	1,106,505	1,150,523	1,218,662	1,122,130	1,331,094
NOV	1,127,529	1,107,786	1,224,106	1,162,871	1,145,159	1,358,465
DEC	1,191,476	1,170,475	1,272,140	1,266,685	1,272,653	1,449,455
JAN	1,163,471	1,143,024	1,219,742	1,208,408	1,207,087	1,377,108
FEB	1,103,811	1,084,533	1,174,219	1,175,413	1,168,730	1,257,932
MAR	1,213,521	1,192,092	1,236,338	1,256,766	1,300,733	1,393,666
APR	1,144,199	1,124,129	1,169,985	1,209,528	1,218,356	1,324,947
MAY	1,156,024	1,135,723	1,116,907	1,177,933	1,231,817	1,244,546
JUN	1,107,869	1,088,512	1,055,074	1,090,873	1,178,899	1,246,938
JUL	1,135,719	1,115,816	1,090,845	1,159,412	1,209,028	1,204,388
AUG	1,072,407	1,053,745	1,087,784	1,159,064	1,210,530	1,311,485
SEP	969,624	965,761	918,935	1,078,039	1,104,521	982,240
	13,511,872	13,288,101	13,716,598	14,163,654	14,369,643	15,482,264

#### MONTHLY LANDED WEIGHT

	Projected					
	05-06	04-05	03-04	02-03	01-02	00-01
OCT	2,599,254	2,578,065	2,606,298	2,664,154	2,537,612	2,771,570
NOV	2,586,057	2,564,857	2,702,242	2,632,867	2,510,245	2,791,973
DEC	2,832,177	2,809,537	2,896,923	2,851,740	2,792,471	3,003,653
JAN	2,764,231	2,742,184	2,839,549	2,774,410	2,690,349	2,990,354
FEB	2,567,919	2,547,179	2,634,945	2,527,962	2,529,295	2,739,505
MAR	2,778,784	2,755,791	2,750,748	2,732,607	2,771,315	2,994,048
APR	2,657,606	2,636,025	2,651,303	2,611,052	2,644,187	2,867,231
MAY	2,603,769	2,582,021	2,615,637	2,537,007	2,683,050	2,820,964
JUN	2,536,393	2,515,609	2,556,033	2,465,758	2,600,213	2,735,042
JUL	2,631,084	2,609,687	2,742,804	2,644,441	2,756,798	2,669,943
AUG	2,505,482	2,485,388	2,659,391	2,656,392	2,775,979	2,845,021
SEP	2,331,458	2,322,169	2,243,673	2,470,585	2,559,156	2,246,993
	31,394,212	31,148,512	31,899,546	31,568,975	31,850,670	33,476,297

## MONTHLY INTERNATIONAL SEATS

	Projected					
	05-06	04-05	03-04	02-03	01-02	00-01
OCT	1,581,437	1,573,569	1,631,804	1,670,109	1,663,004	1,692,740
NOV	1,610,915	1,602,900	1,673,630	1,695,140	1,592,979	1,689,253
DEC	1,872,459	1,863,143	1,904,447	1,920,335	1,798,160	1,835,555
JAN	1,858,428	1,849,182	1,934,281	1,909,295	1,820,289	1,976,024
FEB	1,605,208	1,597,222	1,721,419	1,614,777	1,567,470	1,750,235
MAR	1,782,612	1,773,743	1,804,759	1,758,364	1,782,144	1,932,585
APR	1,636,682	1,628,539	1,722,661	1,621,319	1,674,599	1,843,402
MAY	1,652,668	1,644,446	1,763,259	1,588,623	1,725,858	1,875,243
JUN	1,673,848	1,665,520	1,805,892	1,642,917	1,719,859	1,839,595
JUL	1,981,810	1,775,497	1,962,140	1,835,127	1,923,039	1,919,510
AUG	1,910,706	1,662,189	1,891,741	1,841,952	1,928,866	1,935,771
SEP	1,487,947	1,493,151	1,410,042	1,611,135	1,716,705	1,499,765
	20,654,718	20,129,101	21,226,075	20,709,093	20,912,972	21,789,678

### DOMESTIC SEATS

	Projected					
	05-06	04-05	03-04	02-03	01-02	00-01
OCT	1,858,176	1,848,931	1,883,048	2,049,078	1,808,745	2,269,319
NOV	1,863,451	1,854,180	2,014,330	1,966,933	1,831,720	2,303,186
DEC	1,914,319	1,904,795	2,095,423	2,122,657	1,961,357	2,430,607
JAN	1,893,777	1,884,355	2,006,750	2,119,116	1,996,241	2,360,753
FEB	1,758,133	1,749,386	1,905,355	1,881,710	1,938,483	2,135,977
MAR	1,964,853	1,955,078	2,049,118	2,156,127	2,185,923	2,378,734
APR	1,841,756	1,832,593	1,943,046	2,034,175	2,052,778	2,282,160
MAY	1,849,802	1,840,599	1,904,772	1,957,586	2,035,455	2,294,978
JUN	1,792,178	1,783,262	1,811,156	1,849,212	2,021,902	2,143,623
JUL	1,878,656	1,868,156	1,860,009	1,937,874	2,063,381	2,254,471
AUG	1,898,449	1,751,159	1,879,606	1,940,206	2,060,349	2,228,071
SEP	1,658,068	1,570,657	1,499,835	1,786,802	1,873,693	1,602,632
	22,171,618	21,843,151	22,852,448	23,801,476	23,830,027	26,684,511

#### MONTHLY TOTAL SEATS

	Projected					
	05-06	04-05	03-04	02-03	01-02	00-01
OCT	3,439,613	3,422,500	3,514,852	3,719,187	3,471,749	3,962,059
NOV	3,474,365	3,457,080	3,687,960	3,662,073	3,424,699	3,992,439
DEC	3,786,778	3,767,938	3,999,870	4,042,992	3,759,517	4,266,162
JAN	3,752,205	3,733,537	3,941,031	4,028,411	3,816,530	4,336,777
FEB	3,363,341	3,346,608	3,626,774	3,496,487	3,505,953	3,886,212
MAR	3,747,465	3,728,821	3,853,877	3,914,491	3,968,067	4,311,319
APR	3,478,438	3,461,132	3,665,707	3,655,494	3,727,377	4,125,562
MAY	3,502,470	3,485,045	3,668,031	3,546,209	3,761,313	4,170,221
JUN	3,466,026	3,448,782	3,617,048	3,492,129	3,741,761	3,983,218
JUL	3,860,466	3,643,653	3,822,149	3,773,001	3,986,420	4,173,981
AUG	3,809,155	3,413,348	3,771,347	3,782,158	3,989,215	4,163,842
SEP	3,146,015	3,063,808	2,909,877	3,397,937	3,590,398	3,102,397
	42,826,336	41,972,252	44,078,523	44,510,569	44,742,999	48,474,189

#### FLIGHT OPERATIONS - INTERNATIONAL

	Projected					
	05-06	04-05	03-04	02-03	01-02	00-01
OCT	13,015	12,950	13,188	14,932	14,261	14,664
NOV	13,178	13,112	13,371	15,169	13,860	14,965
DEC	15,565	15,488	15,222	16,599	15,467	17,007
JAN	14,934	14,860	15,585	16,304	14,974	16,955
FEB	13,471	13,404	14,086	14,252	13,386	15,338
MAR	14,696	14,623	14,896	15,499	14,898	16,987
APR	14,214	14,143	14,531	14,898	14,393	16,433
MAY	14,005	13,935	14,472	14,420	14,620	15,973
JUN	13,792	13,723	14,766	14,233	14,598	16,149
JUL	14,434	14,362	15,877	15,602	15,750	15,944
AUG	13,717	13,649	14,668	15,594	16,565	16,962
SEP	12,483	12,421	11,677	14,021	14,464	11,841
	167,503	166,670	172,339	181,523	177,236	189,218

### FLIGHT OPERATIONS - DOMESTIC

	Projected					
	05-06	04-05	03-04	02-03	01-02	00-01
OCT	17,865	17,776	17,726	16,765	16,584	20,653
NOV	18,199	18,108	18,291	16,337	16,965	21,006
DEC	18,689	18,596	19,213	17,659	18,086	21,868
JAN	18,761	18,668	18,142	17,792	18,225	22,181
FEB	18,113	18,023	18,026	16,958	18,021	20,191
MAR	19,587	19,490	18,918	18,481	19,909	21,900
APR	17,769	17,681	17,693	17,246	18,327	20,448
MAY	17,512	17,425	17,367	16,441	18,230	21,060
JUN	16,747	16,664	16,104	15,108	17,095	18,562
JUL	17,018	16,933	16,535	15,850	17,357	19,911
AUG	16,435	16,353	16,963	16,034	17,089	19,411
SEP	15,319	15,243	14,353	15,054	15,614	15,510
	212,015	210,960	209,331	199,725	211,502	242,701

## FLIGHT OPERATIONS - DOM & INT'L

	Projected					
	05-06	04-05	03-04	02-03	01-02	00-01
OCT	30,880	30,726	30,914	31,697	30,845	35,317
NOV	31,376	31,220	31,662	31,506	30,825	35,971
DEC	34,254	34,084	34,435	34,258	33,553	38,875
JAN	33,696	33,528	33,727	34,096	33,199	39,136
FEB	31,584	31,427	32,112	31,210	31,407	35,529
MAR	34,284	34,113	33,814	33,980	34,807	38,887
APR	31,983	31,824	32,224	32,144	32,720	36,881
MAY	31,517	31,360	31,839	30,861	32,850	37,033
JUN	30,539	30,387	30,870	29,341	31,693	34,711
JUL	31,451	31,295	32,412	31,452	33,107	35,855
AUG	30,152	30,002	31,631	31,628	33,654	36,373
SEP	27,802	27,664	26,030	29,075	30,078	27,351
	379,518	377,630	381,670	381,248	388,738	431,919

### LANDING FEE CALCULATION

		Budget Ca	Budget Calculation		%	Cents
Landing Fee Calculation		FY 2005	FY 2006	Variance	Chg.	on L/F
Airport System Requirement:						
Principal & Interest Requirement		\$178,993,793	\$222,910,448	\$43,916,655	24.5%	\$1.51
Less: PFC Revenue		(35,000,000)	(65,000,000)	(30,000,000)	85.7%	-\$1.03
Net P & I Requirement		\$143,993,793	\$157,910,448	\$13,916,655	9.7%	\$0.48
Times Coverage Factor		<u>1.20</u>	<u>1.20</u>			
P&I Requirement Plus Coverage		\$172,792,552	\$189,492,538	\$16,699,986	9.7%	0.57
Current Expenses		337,310,073	354,799,003	17,488,930	5.2%	0.60
Increase/(Decrease) in O&M Reserve		9,150,450	2,361,006	-6,789,444	0.0%	-0.23
Deposit from Bond Reserve Account (Inter-	est)	(4,500,000)	(6,000,000)	-1,500,000	33.3%	-0.05
Deposit to Reserve Maintenance Fund		15,000,000	7,500,000	-7,500,000	-50.0%	-0.26
Total Requirement	[A]	\$529,753,075	\$548,152,547	\$18,399,472	3.5%	\$0.63
Less: Revenues Net of Landing Fees						
Aviation Fees		\$160,646,488	\$173,317,434	\$12,670,946	7.9%	-\$0.44
Terminal Rentals		36,445,668	37,821,400	1,375,733	3.8%	-0.05
Structure & Other Rentals		50,463,592	48,937,208	-1,526,384	-3.0%	0.05
Commercial Revenues		140,018,341	143,643,192	3,624,851	2.6%	-0.12
Other Revenues		21,958,732	19,606,641	-2,352,091	-10.7%	0.08
G/A Airports		3,653,233	4,522,898	869,665	23.8%	-0.03
Improvement Fund Deposit		46,702,999	35,294,861	-11,408,138	-24.4%	0.39
Total Revenues	[ <b>B</b> ]	\$459,889,053	\$463,143,634	\$3,254,581	0.7%	-\$0.11
Amount Recovered from Landing Fees	[A-B]	\$69,864,022	\$85,008,913	\$15,144,891	21.7%	\$0.52
Less: Sept. collections from Ldg. Fees	[D]	5,051,306	4,617,479	-433,827	-8.6%	0.01
Net Amt Recovered from Landing Fees	[C-D]	\$64,812,716	\$80,391,434	\$15,578,718	24.0%	\$0.54
Estimated Landed Weight in 1,000 lb. units (	1) <b>[F]</b>	30,790,000	29,062,755	-1,727,245	-5.6%	\$0.06
Landing Fee Rate (per 1,000 lb. unit)	[E/F]	\$2.10	\$2.77	\$0.66	31.4%	
Total Landing Fee Revenue [G*F-	+ <b>D</b> ]	\$69,864,022	\$85,008,913	\$15,144,891	21.7%	\$0.52

<sup>(1)</sup> Represents estimated landed weight for 11 months.

#### SUMMARY OF AIRLINE CHARGES

Actual	Actual	Proposed	Variance Proposed vs. FY 2005		
FY03-04	FY 04-05	FY 05-06	Amount	Percentage	
	•			_	
\$2.03	\$2.10	\$2.77	\$0.67	31.7%	
\$35.00	\$35.00	\$35.00	\$0.00	0.0%	
\$18.34	\$18.34	\$18.34	\$0.00	0.0%	
40.58	40.58	40.58	0.00	0.0%	
54.15	54.15	54.15	0.00	0.0%	
1					
\$1.80	\$2.12	\$2.42	\$0.30	14.2%	
0.62	0.69	0.83	0.14	20.3%	
\$1.80	\$2.12	\$2.42	\$0.30	14.2%	
0.29	0.32	0.33	0.01	3.1%	
0.52	0.53	0.69	0.16	30.2%	
0.07	0.07	0.07	0.00	0.0%	
\$1.80	\$2.12	\$2.42	\$0.30	14.2%	
2.17	2.24	2.43	0.19	8.5%	
\$1.80	\$2.12	\$2.42	\$0.30	14.2%	
0.29	0.32	0.33	0.01	3.1%	
0.52	0.53	0.69	0.16	30.2%	
0.07	0.07	0.07	0.00	0.0%	
\$102.78	\$112.98	\$119.54	\$6.56	5.8%	
77.09	84.74	89.66	4.92	5.8%	
51.39	56.49	59.77	3.28	5.8%	
25.70	28.25	29.89	1.64	5.8%	
12.85	14.12	14.94	0.82	5.8%	
51.39	56.49	59.77	3.28	5.8%	
\$0.05	\$0.051	\$0.06	\$0.009	17.6%	
0.10	0.070	0.07	0.000	0.0%	
2.42	2.241	2.68	0.439	19.6%	
2.69	2.792	3.38	0.588	21.1%	
3.15	3.275	4.39	1.115	34.0%	
\$8.26	\$8.309	\$10.45	\$2.141	25.8%	
	0.856	0.74	n/a	n/a	
	\$2.03 \$35.00 \$18.34 40.58 54.15 \$1.80 0.62 \$1.80 0.29 0.52 0.07 \$1.80 2.17 \$1.80 0.29 0.52 0.07 \$1.30 2.52 0.07 \$1.30 51.39 25.70 12.85 51.39 \$0.05 0.10 2.42 2.69 3.15 \$8.26	\$2.03 \$2.10 \$35.00 \$35.00 \$18.34 \$18.34 \$40.58 \$40.58 \$4.15 \$54.15 \$1.80 \$2.12 0.62 \$0.69 \$1.80 \$2.12 0.29 \$0.32 0.52 \$0.53 0.07 \$0.07 \$1.80 \$2.12 2.17 \$2.24 \$1.80 \$2.12 2.17 \$2.24 \$1.80 \$2.12 0.79 \$0.32 0.52 \$0.53 0.07 \$0.07 \$1.80 \$2.12 2.17 \$2.24 \$1.80 \$2.12 2.17 \$2.24 \$1.80 \$2.12 2.17 \$2.24 \$1.80 \$2.12 2.17 \$2.24 \$1.80 \$2.12 0.29 \$0.32 0.52 \$0.53 0.07 \$0.07 \$102.78 \$112.98 77.09 \$4.74 51.39 \$56.49 25.70 \$28.25 12.85 \$14.12 51.39 \$56.49 \$0.05 \$0.051 0.10 \$0.070 2.42 \$2.241 2.69 \$2.792 3.15 \$3.275 \$8.26 \$8.309	\$2.03 \$2.10 \$2.77 \$35.00 \$35.0	Actual FY 04-05	

<sup>(1)</sup> American Airlines is excluded from this charge because this airline maintain its own baggage system.

<sup>(2)</sup> Fee is paid by all MIA passenger air carriers as a increase in the concourse use fee.

<sup>(3)</sup> The maximum rate is \$126 per ticket counter position daily.

<sup>(4)</sup> The monthly maximum is \$100 per ticket counter position for CUTE airlines. In addition, the exempt airlines pay \$120 per month per ticket counter position.

### Airline Cost Per Enplaned Passenger

		FY 2005	FY 2006
Landing Fee (less cargo portion)		58,129,708	69,524,286
Concourse Use Fees		116,625,286	128,408,973
Equipment and Parking Rental		44,021,203	44,908,461
Terminal Building Rental		36,445,668	 37,821,400
Total Airline Payments	[A]	\$ 255,221,865	\$ 280,663,120
Enplaned Passengers	[B]	15,300,000	15,529,000
Airline Cost per Enplaned Pax.	[A/B]	\$16.70	\$18.10
CEP Target (a)		\$17.22	\$18.50
Airline Cost per Enplaned Pax per Traffic Eng	ineers (b)	\$16.94	\$19.03

Note: Includes NPAP airline revenue.

<sup>(</sup>a) Represents financial targets established by MDAD as part of the Financial Capacity Analysis prepared in March 2003.

<sup>(</sup>b) Represents the estimated airline cost per enplaned passenger from the Report of the Traffic Engineers contained in the Bond Series 2004 Official Statement based on \$272.6 million of total airline payments and 16.1 million enplaned passengers.

	Actual FY 2004	Adopted Budget FY 2005	Actual 2005	Adopted Budget FY 2006
Aviation Fees				
Airfield Escort	6,795	5,999	6,030	7,200
Baggage Devices (Claim)	7,562,893	8,198,576	7,987,479	9,296,914
Baggage Make-Up	7,880,707	7,495,583	8,196,666	7,529,145
Concourse Domestic	41,814,988	50,188,935	54,115,022	53,655,312
Concourse International	61,881,785	66,436,350	54,452,854	74,753,660
Pre-Conditioned Air	1,477,115	1,391,666	1,736,389	1,750,789
CUTE System	1,362,240	3,366,951	1,494,502	3,818,592
Loading Bridges	8,854,965	8,667,467	8,026,122	8,536,697
Aircraft Parking	6,663,599	7,704,234	6,505,295	6,681,453
Screening	6,374,739	7,078,143	6,606,926	7,072,603
Premium Landing Fees	282,550	112,583	548,316	215,069
Sub-Total	\$ 144,162,376	\$ 160,646,487	\$ 149,675,601	\$ 173,317,434
Landing Fees				
Landing Fees	64,409,985	69,864,022	64,768,065	85,008,913
Sub-Total	\$ 64,409,985	\$ 69,864,022	\$ 64,768,065	\$ 85,008,913
Total Aviation Fees With L/F	\$ 208,572,361	\$ 230,510,509	\$ 214,443,666	\$ 258,326,347
Rentals				
Structures	32,650,231	33,829,296	32,066,420	32,916,441
Terminal Rent	32,959,021	32,999,533	33,253,060	33,307,711
Terminal Rent - CUTE	2,427,677	3,446,135	4,481,227	4,513,689
Machinery	35,280	800	4,849	800
Aircraft Pavement	588,640	1,290,766	441,071	462,000
Ground	11,256,571	10,875,627	10,804,473	10,855,735
Utilities - Centel	1,846,606	1,580,040	1,469,529	1,198,574
Janitorial Reg	(19,357)	61,053	(59,822)	67,011
Waste Removal	301,886	3,024	312,541	295,932
Electricity	2,656,248	2,123,821	2,577,080	2,550,000
Air Conditioning	2,600	2,600	2,600	2,600
Water	529,871	474,529	513,990	416,837
Sewage	67,664	222,036	131,475	171,278
Total	\$ 85,302,938	\$ 86,909,260	\$ 85,998,493	\$ 86,758,608

		Adopted		Adopted	
	Actual	Budget	Actual	Budget	
	FY 2004	FY 2005	2005	FY 2006	
Commercial Operations					
Concessions					
Aeronautical Ground & Handling					
Services	6,136,060	6,173,839	5,008,590	6,445,320	
Duty Free	10,831,245	9,595,316	10,862,747	11,981,805	
Decals & ID	4,797,400	5,241,765	5,241,067	4,372,150	
Food & Beverage	9,702,703	8,792,251	8,890,802	8,795,492	
In-Flight Food Services	5,225,234	5,673,512	5,160,458	4,366,611	
Parking	21,180	207,350	14,088	170,000	
Rental Car	22,978,435	22,254,924	21,808,525	22,243,492	
Transportation	3,860,931	4,037,440	4,408,960	4,083,590	
Retail	469,989	4,925,666	4,962,684	5,330,764	
Advertising	3,093,882	2,295,006	3,118,866	3,289,680	
Phone Cards	760,254	750,000	773,638	501,000	
Baggage	193,570	761,786	274,438	159,184	
Currency Exchange	1,817,529	1,595,300	1,822,158	1,700,000	
Telephone Communications	1,048	1,958,400	1,128	1,700,000	
Security Services	25,713	3,067,944	1,159,891	1,367,147	
Other Vendors	874,636	789,231	777,209	997,695	
Personal Grooming	71,810	91,800	75,476	80,955	
Shoe Shine	5,395	5,700	6,496	5,700	
Janitorial	479,872	475,894	410,731	296,514	
Banking & ATM's	247,522	249,214	216,569	242,421	
Fuel & Oil	442,265	401,278	510,009	451,221	
Funigation	106,069	102,091	104,446	108,998	
•	75,693	51,305	103,349	61,870	
Repair & Maintenance Cable TV	40,458	40,000	40,000	40,000	
Narcotics Detection	·	18,944	15,302		
	17,371 1,193,204	364,574	•	18,361	
Cargo Services VIP Clubs	1,193,204	304,374	1,516,336	-	
	-	-	-	15 000	
Towing & Storage Miscellaneous Vendors & Lockers *	- *	-	* *	15,000	
				d 77.12.4.070	
Total	\$ 73,469,468	\$ 79,920,530	\$ 77,283,963	\$ 77,124,970	
*This was broken out amongst other categories					
Management Agreements					
Garage Parking Management Agreement	31,422,424	30,351,520	34,101,933	33,180,865	
News Stands (Sirgany Century)	28,353,768	-	2,098,493	-	
Pharmacy	13,619,020	-	6,072,141	4,511,482	
IAMI Clubs	2,028,741	2,052,000	2,499,236	3,059,000	
Baggage Service	273,500	-	388	-	
Fuel Farm	16,058,353	16,569,501	15,320,382	16,569,501	
Janitorial Service			22,260		
Top of the Port	3,501,853	3,607,625	3,042,831	3,210,002	
Hotel	8,884,011	7,517,165	5,491,815	5,987,371	
Total	\$ 104,141,670	\$ 60,097,811	\$ 68,649,479	\$ 66,518,221	
Total Commercial Operations	\$ 177,611,138	\$ 140,018,341	\$ 145,933,442	\$ 143,643,191	
10m Commercum Operations	Ψ 1//,011,130	Ψ 170,010,071	Ψ 173,733,772	Ψ 170,070,171	

Revenues

	Actual FY 2004	Adopted Budget FY 2005	Actual 2005	Adopted Budget FY 2006
Other Revenues				
Delinquency Charges	606,859	583,500	117,024	200,000
Expense Refunds	6,118,626	1,200,000	2,700,700	1,500,000
Interest Income	664,519	500,000	1,822,425	700,000
Security Deposits	2,117,130	695,000	2,697,420	700,000
ADF Reimbursement	-	-	-	-
Grant Reimbursement	-	9,000,000	9,282,496	-
Police Reimb for K9 Officers &				
Uniform Positions	-	-	-	1,025,000
Reimbursement for Capitalized				
Compensation	-	-	-	2,449,156
Maintenance RM Expense	-	-	-	3,405,000
Reimbursement for Capitalized				
Compensation (NTD Const Fund)	-	-	-	301,336
Reimbursement for Capitalized				
Compensation (Maint RM Fund)	-	-	-	1,156,345
Reimbursement for Capitalized				
Compensation (CIP Screening)	-	-	-	644,804
Fire OT Reimbursement	-	800,000	-	-
Miscellaneous Income	1,359,506	3,700,000	3,326,511	3,025,000
Sales Tax	5,176,601	5,480,232	4,755,808	4,500,000
Total	\$ 16,043,241	\$ 21,958,732	\$ 24,702,384	\$ 19,606,641

		Actual FY 2004		Adopted Budget FY 2005		Actual 2005		Adopted Budget FY 2006
General Aviation Airports								
Tamiami								
Aircraft Parking		697		1,399		1,100		354
Fuel & Oil		179,266		180,203		165,513		178,951
Building Rentals		548,979		612,306		541,855		633,334
Pavement		67,088		296,042		65,366		80,883
Ground Rentals		469,039		175,024		518,640		771,741
Delinquency Charges		554		700		4,346		500
Security Deposits		_		_		2,018		_
Miscellaneous Income		1,101,000		_		_,,,		-
Sales Tax		12,019		20,338		12,578		13,000
Total	\$	2,378,642	\$	1,286,012	\$	1,311,416	\$	1,678,763
Ong Looka								
Opa Locka		2.049		7.200		0.012		4.500
Aircraft Parking Fuel & Oil		3,948		7,299		9,913		4,500
		395,753		362,596		452,100		397,073
Building Rentals		1,083,670		1,013,326		1,156,234		1,213,214
Pavement		70,137		81,904		11,770		85,846
Ground Rentals		558,140		634,372		658,213		614,373
Electricity		644		3,292		444		800
Delinquency Charges		38,398		37,900		(71)		500
Miscellaneous Income		8,055		27,278		5,794		3,000
Security Deposits		42,988		-		25,271		-
Sales Tax		97,301		70,940		111,743		100,000
Total	\$	2,299,034	\$	2,238,907	\$	2,431,411	\$	2,419,306
Homestead								
Aircraft Parking		2,285		1,877		2,111		2,323
Fuel & Oil		9,352		10,159		12,139		10,000
Building Rentals		70,474		70,994		72,280		75,588
Ground Rentals		105,409		15,717		401,963		330,518
Delinquency Charges		2		-		1,411		-
Miscellaneous Income		33		-		-		-
Security Deposits		311		400		50,735		400
Sales Tax		6,034		4,556		6,319		6,000
Total	\$	193,900	\$	103,703	\$	546,958	\$	424,829
Training & Transition								
Training Landings		21,146		22,293		36,764		
Delinquency Charges		2,888		1,975		1,602		-
Miscellaneous Income		2,000 50		1,7/3		1,002		-
Sales Tax		30		118		-		-
Security Deposits		168		225		_		_
Total	\$	24,255	\$	24,611	\$	38,366	\$	
Total General Aviation Airports	<u>\$</u>	4,895,831	\$	3,653,233	\$	4,328,151	\$	4,522,898
Tomi General Aramon Airports	Ψ	7,073,031	Ψ	3,033,233	Ψ	7,320,131	Ψ	7,344,070

Revenues

		Adopted		
	Actual	Budget	Actual	Budget
	FY 2004	FY 2005	2005	FY 2006
Revenue Summary				
Aviation Fees	144,162,376	160,646,487	149,675,601	173,317,434
Landing Fees	64,409,985	69,864,022	64,768,065	85,008,913
Rentals	85,302,938	86,909,260	85,998,493	86,758,608
Concessions	73,469,468	79,920,530	77,283,963	77,124,970
Management Agreements	104,141,670	60,097,811	68,649,479	66,518,221
Other Revenues	16,043,241	21,958,732	24,702,384	19,606,641
General Aviation Airports	4,895,831	3,653,233	4,328,151	4,522,898
Total Revenue Summary	\$ 492,425,509	\$ 483,050,075	\$ 475,406,136	\$ 512,857,685

		Adopted Budget FY 2005	Actual FY 2005	Adopted Budget FY 2006
Group 1			 	
Aviation Director: José Abreu, P.E.				
Executive		1,975,971	2,112,995	1,999,138
Legal		4,889,710	3,484,552	5,160,014
Governmental Affairs		707,398	744,372	810,405
Minority Affairs		584,031	537,895	683,099
Standards & Compliance		1,678,328	 1,149,489	 1,517,347
Total	\$	9,835,438	\$ 8,029,303	\$ 10,170,003
Positions		51	45	48
Group 2				
Chief Financial Officer: Susan Warner Dool	ley			
Accounting		5,453,774	4,985,824	4,327,757
Capital Finance		898,501	901,486	702,322
Financial Planning & Performance Analysis		411,879	240,644	402,544
Grants Management		205,266	251,423	255,587
Strategic Planning		104,277	109,767	140,790
Total	\$	7,073,697	\$ 6,489,144	\$ 5,829,000
Positions		76	62	65
Group 3				
Deputy Director of Operations: Bruce Drum				
Security		245,660	266,504	262,921
Police Services		19,118,532	21,202,973	20,725,930
Security & Safety		12,518,404	12,080,025	13,798,062
Fire & Rescue		14,725,250	17,554,539	16,294,151
Airside Operations		9,570,251	9,140,221	9,210,369
Terminal Operations		7,781,571	7,234,776	7,981,338
Landside Operations		9,634,130	9,822,932	10,035,268
General Aviation Airports		2,131,870	2,501,589	2,307,926
Aviation Noise Abatement		1,172,242	1,030,317	1,149,115
Facilities Contracts Management		403,700	390,390	395,861
Facilities Management		253,428	231,093	280,311
Maintenance		56,002,934	 58,622,327	 62,762,490
Total	\$	133,557,972	\$ 140,077,686	\$ 145,203,742
Positions		1,415	1,259	1,214

Group 4 Deputy Director of Business & Administrat	 Adopted Budget FY 2005	 Actual FY 2005	 Adopted Budget FY 2006
Administration	344,493	364,441	344,654
Administrative Services	17,617,236	17,690,652	15,123,816
Contracts Administration	1,273,393	1,432,788	1,359,685
Technical Support	5,580,819	3,149,785	3,633,403
Information Systems	12,753,719	9,666,788	12,086,782
Procurement	2,574,497	2,564,611	2,418,630
Business	312,108	293,775	325,385
Properties	2,540,852	2,012,487	2,737,553
Fine Arts & Cultural Affairs	331,949	292,270	257,030
Public Affairs	2,502,155	1,811,543	1,917,813
Marketing	1,296,308	1,232,588	1,033,848
Customer Service	1,341,933	1,187,498	1,264,253
Commercial Operations	1,125,573	916,852	988,677
Total	\$ 49,595,035	\$ 42,616,078	\$ 43,491,529
Positions	257	231	252
Group 5 Deputy Director of CIP: John Cosper			
Facilities Development	280,663	282,923	287,992
Facilities	6,575,797	3,492,247	7,223,609
Aviation Planning	1,193,657	1,344,845	1,102,609
Civil Environmental Engineering	5,524,583	5,499,042	5,019,320
Total	\$ 13,574,700	\$ 10,619,057	\$ 13,633,530
Positions	69	60	65

Group 1 Aviation Director: José Abreu, P.E.

	Adopted Budget FY 2005		Actual FY 2005		Adopted Budget FY 2006	
Executive (01)						
Salary/Fringes						
Regular	\$	1,488,403	\$	1,783,473	\$	1,569,122
Over-time		-		2,138		5,000
Fringes		165,441		222,360		372,016
Total Salary/Fringes	\$	1,653,844	\$	2,007,971	\$	1,946,138
Outside Contract Services		7,700		-		2,000
County Managers Office		254,000		-		-
Temporary Help		4,100		-		-
Travel		28,100		60,661		27,000
Registration Fees		8,227		9,431		10,000
Capital		, -		, -		, -
Other/Operating		20,000		34,932		14,000
Total	\$	1,975,971	\$	2,112,995	\$	1,999,138
Positions		15		14		15
Legal (02)						
Salary/Fringes						
Regular	\$	1,815,429	\$	1,912,402	\$	1,877,595
Over-time		-		-		-
Fringes		302,777		340,550		358,607
Total Salary/Fringes	\$	2,118,206	\$	2,252,952	\$	2,236,202
Outside Contract Services		528,150		520,321		656,319
Litigation Expenses		1,450,000		368,585		1,450,000
County Attorney Charges		650,000		(650,000)		670,000
Travel		32,000		9,367		32,000
Registration Fees		3,299		2,005		3,644
Capital		-		855,792		-
Other/Operating		108,055		125,530		111,849
Total	\$	4,889,710	\$	3,484,552	\$	5,160,014
Positions		15		14		14
Governmental Affairs (10)						
Salary/Fringes						
Regular	\$	358,030	\$	381,929	\$	361,547
Over-time		-		-		-
Fringes		78,298		80,052		89,358
Total Salary/Fringes	\$	436,328	\$	461,981	\$	450,905
Outside Contract Services		-		25		80,000
Intergovernmental Affairs		237,000		241,000		237,000
Travel		21,800		30,054		30,000
Registration Fees		6,000		8,309		6,000
Capital		-		-		-
Other/Operating		6,270		3,003		6,500
Total	\$	707,398	\$	744,372	\$	810,405
Positions		5		5		5

Expenditures

Group 1 Aviation Director: José Abreu, P.E.

	Adopted Budget FY 2005	Actual FY 2005		Adopted Budget FY 2006
Minority Affairs (34)			_	
Salary/Fringes				
Regular	\$ 457,887	\$ 428,414	\$	519,545
Over-time	-	-		-
Fringes	 110,844	 106,679		139,734
Total Salary/Fringes	\$ 568,731	\$ 535,093	\$	659,279
Outside Contract Services	-	-		10,000
Travel	5,000	-		4,700
Registration Fees	600	-		500
Capital	-	-		-
Other/Operating	 9,700	 2,802		8,620
Total	\$ 584,031	\$ 537,895	\$	683,099
Positions	8	7		8
Standards & Compliance (47)				
Salary/Fringes				
Regular	\$ 719,384	\$ 363,877	\$	543,783
Over-time	-	183		-
Fringes	 147,494	 132,111		122,064
Total Salary/Fringes	\$ 866,878	\$ 496,171	\$	665,847
Outside Contract Services	-	-		-
Internal Audit Services	400,000	400,000		440,000
Miami-Dade OIG	400,000	252,949		400,000
Travel	5,000	-		5,000
Registration Fees	2,500	-		2,500
Capital	-	-		-
Other/Operating	 3,950	 369	_	4,000
Total	\$ 1,678,328	\$ 1,149,489	\$	1,517,347
Positions	8	5		6
Group 1				
Salary/Fringes				
Regular	\$ 4,839,133	\$ 4,870,095	\$	4,871,592
Over-time	-	2,321		5,000
Fringes	804,854	881,752		1,081,779
Total Salary/Fringes	\$ 5,643,987	\$ 5,754,168	\$	5,958,371
Outside Contract Services	535,850	520,346		748,319
County Managers Office	254,000	-		-
Temporary Help	4,100	-		-
Litigation Expenses	1,450,000	368,585		1,450,000
County Attorney Charges	650,000	(650,000)		670,000
Intergovernmental Affairs	237,000	241,000		237,000
Internal Audit Services	400,000	400,000		440,000
Miami-Dade OIG	400,000	252,949		400,000
Travel	91,900	100,082		98,700
Registration Fees	20,626	19,745		22,644
Capital	-	855,792		-
Other/Operating	 147,975	 166,636		144,969
Total	\$ 9,835,438	\$ 8,029,303	\$	10,170,003
Positions	51	45		48

Expenditures

Group 2 Chief Financial Officer: Susan Warner Dooley

	Adopted Budget FY 2005		Actual FY 2005		Adopted Budget FY 2006	
Accounting (04)						
Salary/Fringes						
Regular	\$	2,873,184	\$	3,032,153	\$	2,158,992
Over-time		9,500		1,186		1,000
Fringes		768,790		905,483		661,465
Total Salary/Fringes	\$	3,651,474	\$	3,938,822	\$	2,821,457
Outside Contract Services		24,800		8,605		23,000
External Audit - Annual		372,250		268,266		400,000
External Audit - Special		57,750		108,859		75,000
Consulting Engineer		-		-		-
Trustee Services		522,500		622,332		650,000
Bond Rating Service		-		-		-
Temporary Help		432,100		-		-
Travel		12,000		876		12,000
Registration Fees		1,600		2,540		4,000
Capital		-		2,250		_
Other/Operating		379,300		33,274		342,300
Total	\$	5,453,774	\$	4,985,824	\$	4,327,757
Positions	•	61	7	50	,	51
Capital Finance (08)						
Salary/Fringes						
Regular	\$	321,405	\$	193,176	\$	353,477
Over-time		_	•	_		_
Fringes		73,396		35,559		93,345
Total Salary/Fringes	\$	394,801	\$	228,735	\$	446,822
Outside Contract Services	,	-	•	3,610	-	-
Management Consulting Services		500,000		666,692		250,000
Travel		1,200		779		2,000
Registration Fees		-		-		1,000
Capital		_		795		-
Other/Operating		2,500		875		2,500
Total	\$	898,501	\$	901,486	\$	702,322
Positions	φ	5	φ	5	φ	5
Financial Planning & Performance Analy	vsis (55)					
Salary/Fringes	, ( )					
Regular	\$	243,642	\$	185,444	\$	296,344
Over-time	7	- 10,012	Ψ.	-	4	25 0,0
Fringes		62,987		48,445		82,200
Total Salary/Fringes	\$	306,629	\$	233,889	\$	378,544
Outside Contract Services	φ	100	φ	233,007	φ	370,344
Travel		2,000		-		2,000
Registration Fees				-		
•		1,000		-		2,000
Capital		102.150		-		20.000
Other/Operating	<i>d</i>	102,150	ф	6,755	ф	20,000
Total	\$	411,879	\$	240,644	\$	402,544
Positions		6		4		5

Expenditures

Group 2
Chief Financial Officer: Susan Warner Dooley

	Adopted Budget FY 2005	Actual FY 2005	Adopted Budget FY 2006
Grants Management (60)			
Salary/Fringes			
Regular	\$ 161,627	\$ 193,402	\$ 201,457
Over-time	-	-	-
Fringes	43,639	58,021	54,130
Total Salary/Fringes	\$ 205,266	\$ 251,423	\$ 255,587
Outside Contract Services	-	_	-
Travel	-	-	-
Registration Fees	-	-	-
Capital	-	-	-
Other/Operating	-	-	-
Total	\$ 205,266	\$ 251,423	\$ 255,587
Positions	3	2	3
Strategic Planning (61)			
Salary/Fringes			
Regular	\$ 82,108	\$ 84,436	\$ 86,559
Over-time	-	, _	· -
Fringes	22,169	25,331	25,641
Total Salary/Fringes	\$ 104,277	\$ 109,767	\$ 112,200
Outside Contract Services	-	, _	27,500
Travel	-	_	900
Registration Fees	-	-	-
Capital	-	-	-
Other/Operating	-	-	190
Total	\$ 104,277	\$ 109,767	\$ 140,790
Positions	1	1	1
Group 2			
Salary/Fringes			
Regular	\$ 3,681,966	\$ 3,688,611	\$ 3,096,829
Over-time	9,500	1,186	1,000
Fringes	970,981	1,072,839	916,781
Total Salary/Fringes	\$ 4,662,447	\$ 4,762,636	\$ 4,014,610
Outside Contract Services	24,900	12,215	50,500
External Audit - Annual	372,250	268,266	400,000
External Audit - Special	57,750	108,859	75,000
Consulting Engineer	-	-	-
Trustee Services	522,500	622,332	650,000
Bond Rating Service	-	-	-
Temporary Help	432,100	-	-
Management Consulting Services	500,000	666,692	250,000
Travel	15,200	1,655	16,900
Registration Fees	2,600	2,540	7,000
Capital	-	3,045	-
Other/Operating	 483,950	40,904	364,990
Total	\$ 7,073,697	\$ 6,489,144	\$ 5,829,000
Positions	76	62	65

Group 3
Deputy Director of Operations: Bruce Drum

	Adopted Budget FY 2005		Actual FY 2005		Adopted Budget FY 2006	
Security (59)			-	_		_
Salary/Fringes						
Regular	\$	189,088	\$	213,203	\$	207,177
Over-time		-		-		-
Fringes		47,272		53,301		47,744
Total Salary/Fringes	\$	236,360	\$	266,504	\$	254,921
Outside Contract Services		-		-		-
Travel		8,800		-		8,000
Registration Fees		500		-		-
Capital		-		-		-
Other/Operating		-		-		-
Total	\$	245,660	\$	266,504	\$	262,921
Positions		2		2		2
Police Services (09)						
Salary/Fringes						
Regular	\$	11,483,867	\$	12,402,826	\$	12,016,102
Over-time		2,700,000		3,069,561		2,970,000
Fringes		3,890,425		4,821,335		4,565,534
Total Salary/Fringes	\$	18,074,292	\$	20,293,722	\$	19,551,636
Outside Contract Services		842,534		732,996		921,099
Travel		14,900		8,664		16,400
Registration Fees		2,656		3,984		8,000
Capital		-		5,512		45,500
Other/Operating		184,150		158,095		183,295
Total	\$	19,118,532	\$	21,202,973	\$	20,725,930
Positions		158		156		158
Security & Safety (40)						
Salary/Fringes						
Regular	\$	4,646,545	\$	4,356,697	\$	5,248,265
Over-time		292,232		420,518		292,232
Fringes		1,545,054		1,740,644		1,930,929
Total Salary/Fringes	\$	6,483,831	\$	6,517,859	\$	7,471,426
Outside Contract Services		520,500		392,130		708,804
Security Guard Service		4,354,963		5,023,697		4,961,562
Temporary Help		10,000		-		-
Travel		20,000		8,179		12,000
Registration Fees		4,000		1,025		4,000
Capital		835,410		25,833		397,570
Other/Operating		289,700		111,302		242,700
Total	\$	12,518,404	\$	12,080,025	\$	13,798,062
Positions		126		110		126

Group 3
Deputy Director of Operations: Bruce Drum

	Adopted Budget FY 2005		Actual FY 2005		Adopted Budget FY 2006	
Fire & Rescue (11)						
Salary/Fringes						
Regular	\$	10,131,447	\$	11,122,258	\$	-
Over-time		1,150,000		1,852,146		-
Fringes		2,951,518		3,856,977		<u>-</u>
Total Salary/Fringes	\$	14,232,965	\$	16,831,381	\$	-
Outside Contract Services		21,665		10,751		15,846,446
Travel		51,950		19,874		47,500
Registration Fees		5,500		-		5,500
Capital		25,000		510,860		35,000
Other/Operating		388,170		181,673		359,705
Total	\$	14,725,250	\$	17,554,539	\$	16,294,151
Positions		128		123		-
Airside Operations (25)						
Salary/Fringes						
Regular	\$	6,998,685	\$	6,633,168	\$	6,622,143
Over-time		403,662		419,858		403,662
Fringes		2,084,210		2,019,337		2,087,210
Total Salary/Fringes	\$	9,486,557	\$	9,072,363	\$	9,113,015
Outside Contract Services		19,575		7,519		26,235
Travel		7,000		4,577		7,000
Registration Fees		209		495		209
Capital		15,000		20,630		28,000
Other/Operating		41,910		34,637		35,910
Total	\$	9,570,251	\$	9,140,221	\$	9,210,369
Positions		138		125		131
Terminal Operations (26)						
Salary/Fringes						
Regular	\$	5,455,990	\$	5,400,435	\$	5,570,953
Over-time		308,145		119,994		106,895
Fringes		1,542,788		1,594,324		1,783,046
Total Salary/Fringes	\$	7,306,923	\$	7,114,753	\$	7,460,894
Outside Contract Services		850		3,144		1,250
Travel		2,200		390		2,200
Registration Fees		276		1,295		1,300
Capital		-		-		-
Other/Operating		471,322		115,194		515,694
Total	\$	7,781,571	\$	7,234,776	\$	7,981,338
Positions		120		112		120

Group 3
Deputy Director of Operations: Bruce Drum

	Adopted Budget FY 2005		Actual FY 2005		Adopted Budget FY 2006	
Landside Operations (27)						
Salary/Fringes						
Regular	\$	7,155,851	\$ 7,346,020	\$	7,506,337	
Over-time		390,673	289,135		147,353	
Fringes		1,991,626	2,111,369		2,312,178	
Total Salary/Fringes	\$	9,538,150	\$ 9,746,524	\$	9,965,868	
Outside Contract Services		24,080	17,851		23,000	
Travel		6,500	3,553		6,000	
Registration Fees		1,500	2,175		2,000	
Capital		-	-		-	
Other/Operating		63,900	52,829		38,400	
Total	\$	9,634,130	\$ 9,822,932	\$	10,035,268	
Positions		148	141		144	
General Aviation Airports (37)						
Salary/Fringes						
Regular	\$	1,178,355	\$ 1,385,626	\$	1,309,317	
Over-time		54,200	78,573		69,300	
Fringes		338,223	400,368		425,694	
Total Salary/Fringes	\$	1,570,778	\$ 1,864,567	\$	1,804,311	
Outside Contract Services		201,517	174,879		186,255	
Utilities		227,000	282,023		212,050	
Travel		2,800	1,429		5,000	
Registration Fees		1,000	474		600	
Capital		15,400	13,777		1,500	
Other/Operating		113,375	164,440		98,210	
Total	\$	2,131,870	\$ 2,501,589	\$	2,307,926	
Positions		26	25		27	
Aviation Noise Abatement (50)						
Salary/Fringes						
Regular	\$	441,078	\$ 465,548	\$	478,164	
Over-time		10,000	8,706		10,000	
Fringes		119,964	 126,618		142,557	
Total Salary/Fringes	\$	571,042	\$ 600,872	\$	630,721	
Outside Contract Services		514,000	306,191		465,844	
Travel		8,000	1,091		8,000	
Registration Fees		2,200	250		3,000	
Capital		60,000	100,596		25,000	
Other/Operating		17,000	 21,317		16,550	
Total	\$	1,172,242	\$ 1,030,317	\$	1,149,115	
Positions		9	9		9	

Expenditures

Group 3
Deputy Director of Operations: Bruce Drum

		Adopted Budget FY 2005		Actual FY 2005		Adopted Budget FY 2006
Facilities Contracts Management (53)						
Salary/Fringes						
Regular	\$	321,782	\$	302,980	\$	305,020
Over-time		3,000		7,411		3,000
Fringes		75,068		78,317		84,441
Total Salary/Fringes	\$	399,850	\$	388,708	\$	392,461
Outside Contract Services		-		-		-
Travel		1,450		860		1,450
Registration Fees		250		339		250
Capital		-		-		-
Other/Operating		2,150		483		1,700
Total	\$	403,700	\$	390,390	\$	395,861
Positions		5		5		5
Facilities Management (58)						
Salary/Fringes						
Regular	\$	195,302	\$	184,874	\$	226,906
Over-time		-		-		-
Fringes		48,826		46,219		45,405
Total Salary/Fringes	\$	244,128	\$	231,093	\$	272,311
Outside Contract Services		-		-		-
Travel		8,800		-		8,000
Registration Fees		500		-		-
Capital		-		-		-
Other/Operating		-				
Total	\$	253,428	\$	231,093	\$	280,311
Positions		2		2		2
Maintenance (14)						
Salary/Fringes						
Regular	\$	24,922,216	\$	23,170,867	\$	24,425,205
Over-time		888,100		2,095,603		577,262
Fringes		6,849,832		6,916,310		7,585,608
Total Salary/Fringes	\$	32,660,148	\$	32,182,780	\$	32,588,075
Outside Contract Services		12,064,739		14,042,712		18,648,729
Consulting Engineer		900,000		860,301		769,301
Outside Maint Elevator - Otis		325,000		303,910		401,020
Outside Maint Elevator - Thyssen		145,000		520,171		948,464
Outside Maint Elevator - Montgomery		2,760,000		1,978,124		2,680,687
Construction Repair Maintenance		50,000		35,044		5,000
Cont Asst Assum Electrical		39,755		60,112		100,000
Cont Asst Assum Air Conditioning		110,000		125,289		100,000
Cont Asst Non-Assum Air Conditioning		495,139		1,326,827		950,000
Utilities		1,575,000		1,554,397		1,475,000
Travel		16,250		3,507		7,500
Registration Fees		5,979		2,074		3,000
Capital		385,700		127,594		4 005 71 4
Other/Operating	- e	4,470,224	- ch	5,499,485	-	4,085,714
Total Positions	\$	56,002,934 553	\$	58,622,327 449	\$	62,762,490 490

Group 3
Deputy Director of Operations: Bruce Drum

		Adopted Budget FY 2005		Actual FY 2005		Adopted Budget FY 2006	
Group 3							
Salary/Fringes							
Regular	\$	73,120,206	\$	72,984,502	\$	63,915,589	
Over-time		6,200,012		8,361,505		4,579,704	
Fringes		21,484,806		23,765,119		21,010,346	
Total Salary/Fringes	\$	100,805,024	\$	105,111,126	\$	89,505,639	
Outside Contract Services		14,209,460		15,688,173		36,827,662	
Security Guard Service		4,354,963		5,023,697		4,961,562	
Temporary Help		10,000		-		-	
Consulting Engineer		900,000		860,301		769,301	
Outside Maint Elevator - Otis		325,000		303,910		401,020	
Outside Maint Elevator - Thyssen		145,000		520,171		948,464	
Outside Maint Elevator - Montgomery		2,760,000		1,978,124		2,680,687	
Construction Repair Maintenance		50,000		35,044		5,000	
Cont Asst Assum Electrical		39,755		60,112		100,000	
Cont Asst Assum Air Conditioning		110,000		125,289		100,000	
Cont Asst Non-Assum Air Conditioning		495,139		1,326,827		950,000	
Utilities		1,802,000		1,836,420		1,687,050	
Travel		148,650		52,124		129,050	
Registration Fees		24,570		12,111		27,859	
Capital		1,336,510		804,802		532,570	
Other/Operating		6,041,901		6,339,455		5,577,878	
Total	\$	133,557,972	\$	140,077,686	\$	145,203,742	
Positions		1,415		1,259		1,214	

Expenditures

Group 4
Deputy Director of Business & Administration

	Adopted Budget FY 2005		Actual FY 2005		Adopted Budget FY 2006		
Administration (03)							
Salary/Fringes							
Regular	\$	268,154	\$	291,553	\$	277,208	
Over-time		-		-		-	
Fringes		67,039		72,888		59,446	
Total Salary/Fringes	\$	335,193	\$	364,441	\$	336,654	
Outside Contract Services		-		-		-	
Travel		8,800		-		8,000	
Registration Fees		500		-		-	
Capital		-		-		-	
Other/Operating		-		-		-	
Total	\$	344,493	\$	364,441	\$	344,654	
Positions		3		2		3	
Administrative Services (06)							
Salary/Fringes							
Regular	\$	1,588,483	\$	1,604,361	\$	1,637,787	
Over-time		1,000	,	2,632	,	4,000	
Fringes		1,645,998		1,974,256		2,324,309	
Total Salary/Fringes	\$	3,235,481	\$	3,581,249	\$	3,966,096	
Outside Contract Services		222,370	,	430,874	,	160,900	
Motor Vehicle Liability		600,000		559,724		660,000	
Fire/Property Insurance		10,000,000		10,727,810		7,000,000	
Airport Public Liability		2,200,000		1,585,440		2,200,000	
Fidelity Bond Premium Insurance		_,,,,,,,		850		1,000	
Deductible Claims Liability		400,000		293,072		600,000	
GSA Charges - Records Storage		70,500		-		-	
Temporary Help		500,000		290,849		250,000	
Travel		16,900		2,145		17,800	
Registration Fees		11,700		2,042		12,700	
Capital		2,500		-		750	
Other/Operating		357,785		216,597		254,570	
Total	\$	17,617,236	\$	17,690,652	\$	15,123,816	
Positions		31	·	26	·	29	
Contracts Administration (13)							
Salary/Fringes							
Regular	\$	912,325	\$	1,027,754	\$	1,015,295	
Over-time	•	500	,	7,518	,	200	
Fringes		207,068		306,083		268,790	
Total Salary/Fringes	\$	1,119,893	\$	1,341,355	\$	1,284,285	
Outside Contract Services	Ψ	126,500	Ψ.	84,958	Ψ	60,000	
Travel		5,000		6		1,000	
Registration Fees		500		395		1,000	
Capital		-		2,253		-	
Other/Operating		21,500		3,821		13,400	
Total	\$	1,273,393	\$	1,432,788	\$	1,359,685	
Positions	*	1,273,333	*	13	*	15	

Group 4
Deputy Director of Business & Administration

	Adopted Budget FY 2005		Actual FY 2005		Adopted Budget FY 2006	
Technical Support (18)						
Salary/Fringes						
Regular	\$	1,531,830	\$	1,390,693	\$	1,599,738
Over-time		50,000		59,049		50,000
Fringes		392,089		388,663		466,465
Total Salary/Fringes	\$	1,973,919	\$	1,838,405	\$	2,116,203
Outside Contract Services		3,190,300		1,022,031		1,140,100
Travel		5,000		_		-
Registration Fees		3,000		12,358		-
Capital		-		-		-
Other/Operating		408,600		276,991		377,100
Total	\$	5,580,819	\$	3,149,785	\$	3,633,403
Positions		29		24		29
Information Systems (22)						
Salary/Fringes						
Regular	\$	3,851,765	\$	4,544,735	\$	4,704,230
Over-time		30,000		52,526		40,000
Fringes		893,768		1,122,848		1,263,036
Total Salary/Fringes	\$	4,775,533	\$	5,720,109	\$	6,007,266
Outside Contract Services		6,799,553		3,248,858		5,556,500
Travel		11,800		20,140		11,800
Registration Fees		2,337		_		-
Capital		-		207,553		-
Other/Operating	<u></u>	1,164,496		470,128		511,216
Total	\$	12,753,719	\$	9,666,788	\$	12,086,782
Positions		64		63		70
Procurement (51)						
Salary/Fringes						
Regular	\$	1,189,567	\$	1,214,053	\$	1,334,294
Over-time		-		14,338		-
Fringes		336,025		419,656		433,062
Total Salary/Fringes	\$	1,525,592	\$	1,648,047	\$	1,767,356
Outside Contract Services		500,500		393,955		347,824
Travel		600		571		-
Registration Fees		105		-		100
Capital		-		-		-
Other/Operating		547,700		522,038		303,350
Total	\$	2,574,497	\$	2,564,611	\$	2,418,630
Positions		31		30		30

Group 4
Deputy Director of Business & Administration

	Adopted Budget FY 2005		Actual FY 2005		Adopted Budget FY 2006	
Business (24)	-					
Salary/Fringes						
Regular	\$	242,246	\$	235,020	\$	249,001
Over-time		-		_		-
Fringes		60,562		58,755		55,184
Total Salary/Fringes	\$	302,808	\$	293,775	\$	304,185
Outside Contract Services		-		_		_
Travel		8,800		-		20,700
Registration Fees		500		-		500
Capital		-		-		-
Other/Operating		-		-		-
Total	\$	312,108	\$	293,775	\$	325,385
Positions		3		2		3
Properties (07)						
Salary/Fringes						
Regular	\$	1,257,024	\$	1,111,130	\$	1,523,424
Over-time	Ψ	-	Ψ	-	Ψ.	-
Fringes		291,703		289,158		401,004
Total Salary/Fringes	\$	1,548,727	\$	1,400,288	\$	1,924,428
Outside Contract Services	φ	474,720	Ψ	115,278	φ	150,000
Management Consulting Services		500,000		490,542		600,000
Travel		12,435		1,042		35,840
Registration Fees		12,433		405		8,805
Capital				383		0,005
Other/Operating		4.970		4.549		18,480
Total	\$	2,540,852	\$	2,012,487	\$	2,737,553
Positions	Ψ	2,540,632	φ	20	φ	2,737,333
Fine Arts & Cultural Affairs (12) Salary/Fringes						
Regular	\$	160,931	\$	161,180	\$	127,763
Over-time		-		_		-
Fringes		42,418		41,814		35,267
Total Salary/Fringes	\$	203,349	\$	202,994	\$	163,030
Outside Contract Services		120,000		73,945		84,000
Travel		6,000		4,296		5,000
Registration Fees		1,000		790		1,000
Capital		-		-		-
Other/Operating		1,600		10,245		4,000
Total	\$	331,949	\$	292,270	\$	257,030
Positions		4		3		2

Expenditures

Group 4
Deputy Director of Business & Administration

	Adopted Budget FY 2005		Actual FY 2005		Adopted Budget FY 2006	
Public Affairs (42)						
Salary/Fringes						
Regular	\$	947,436	\$	943,754	\$	846,895
Over-time		10,000		8,932		10,000
Fringes		252,634		248,222		252,418
Total Salary/Fringes	\$	1,210,070	\$	1,200,908	\$	1,109,313
Outside Contract Services		1,122,300		549,122		696,300
General Publicity Advertisement		100,000		30,664		70,000
Travel		3,000		2,263		10,000
Registration Fees		135		225		3,000
Capital		-		-		-
Other/Operating		66,650		28,361		29,200
Total	\$	2,502,155	\$	1,811,543	\$	1,917,813
Positions		19		16		17
Marketing (44)						
Salary/Fringes						
Regular	\$	537,415	\$	574,524	\$	501,298
Over-time		250		112		250
Fringes		128,043		136,436		130,600
Total Salary/Fringes	\$	665,708	\$	711,072	\$	632,148
Outside Contract Services		570,500		468,649		340,300
Travel		40,000		38,703		38,500
Registration Fees		3,500		4,828		6,000
Capital		-		-		-
Other/Operating		16,600		9,336		16,900
Total	\$	1,296,308	\$	1,232,588	\$	1,033,848
Positions		9		9		8
Customer Service (52)						
Salary/Fringes						
Regular	\$	881,389	\$	788,251	\$	820,912
Over-time		5,000		35,678		5,000
Fringes		242,394		226,428		254,281
Total Salary/Fringes	\$	1,128,783	\$	1,050,357	\$	1,080,193
Outside Contract Services		159,000		125,240		128,100
Travel		4,450		3,276		8,000
Registration Fees		800		-		800
Capital		-		-		-
Other/Operating		48,900		8,625		47,160
Total	\$	1,341,933	\$	1,187,498	\$	1,264,253
Positions		17		15		15

Group 4
Deputy Director of Business & Administration

	Adopted Budget FY 2005		Actual FY 2005		Adopted Budget FY 2006	
Commercial Operations (54)						
Salary/Fringes						
Regular	\$	588,325	\$	573,894	\$	593,007
Over-time		-		-		-
Fringes		130,798		132,280		159,970
Total Salary/Fringes	\$	719,123	\$	706,174	\$	752,977
Outside Contract Services		362,000		194,956		207,000
Travel		31,000		12,405		15,000
Registration Fees		-		475		4,000
Capital		-		-		_
Other/Operating		13,450		2,842		9,700
Total	\$	1,125,573	\$	916,852	\$	988,677
Positions		9		8		9
Group 4						
Salary/Fringes						
Regular	\$	13,956,890	\$	14,460,902	\$	15,230,852
Over-time		96,750		180,785		109,450
Fringes		4,690,539		5,417,487		6,103,832
Total Salary/Fringes	\$	18,744,179	\$	20,059,174	\$	21,444,134
Outside Contract Services		13,647,743		6,707,866		8,871,024
Motor Vehicle Liability		600,000		559,724		660,000
Fire/Property Insurance		10,000,000		10,727,810		7,000,000
Airport Public Liability		2,200,000		1,585,440		2,200,000
Fidelity Bond Premium Insurance		-		850		1,000
Deductible Claims Liability		400,000		293,072		600,000
GSA Charges - Records Storage		70,500		-		-
Temporary Help		500,000		290,849		250,000
Management Consulting Services		500,000		490,542		600,000
General Publicity Advertisement		100,000		30,664		70,000
Travel		153,785		84,847		171,640
Registration Fees		24,077		21,518		37,905
Capital		2,500		210,189		750
Other/Operating		2,652,251		1,553,533		1,585,076
Total	\$	49,595,035	\$	42,616,078	\$	43,491,529
Positions		257		231		252

Group 5
Deputy Director of CIP: John Cosper

	Adopted Budget FY 2005		Actual FY 2005		Adopted Budget FY 2006	
Facilities Development (57)				_		_
Salary/Fringes						
Regular	\$	217,090	\$	226,338	\$	234,219
Over-time		-		-		-
Fringes		54,273		56,585		46,002
Total Salary/Fringes	\$	271,363	\$	282,923	\$	280,221
Outside Contract Services		-		· -		-
Travel		8,800		-		4,500
Registration Fees		500		-		1,000
Capital		_		_		-
Other/Operating		_		_		2.271
Total	\$	280,663	\$	282,923	\$	287,992
Positions	,	2	7	2	,	2
Facilities (15)						
Salary/Fringes						
Regular	\$	2,565,538	\$	2,474,731	\$	2,425,696
Over-time	Ψ	2,000,000	Ψ	105	Ψ	2,120,000
Fringes		551,377		582,602		605,817
Total Salary/Fringes	\$	3,116,915	\$	3,057,438	\$	3,031,513
Outside Contract Services	Ψ	3,032,029	φ	204,635	φ	3,864,325
GSA Architectural Services		15,000		204,033		3,004,323
Travel		7,700		5,437		6,400
Registration Fees		1,990		5,457		1,500
Capital		120,000		1,287		50,000
Other/Operating		282,163		223,450		269,871
Total	\$	6,575,797	\$	3,492,247	\$	7,223,609
Positions	Ψ	32	φ	29	Ψ	31
Aviation Planning (17)						
Salary/Fringes						
Regular	\$	767,191	\$	747,586	\$	806,311
Over-time	,	-	•	65	-	-
Fringes		168,866		221,471		218,498
Total Salary/Fringes	\$	936,057	\$	969,122	\$	1,024,809
Outside Contract Services	Ψ.	200,000	Ψ.	367,327	Ψ.	59,000
Temporary Help		12,800		307,327		57,000
Travel		11,000		6,701		11,000
Registration Fees		2,300		435		2,300
Capital		25,000		-		2,300
Other/Operating		6,500		1,260		5,500
Total	\$	1,193,657	\$	1,344,845	\$	1,102,609
Positions	φ	1,175,057	Ψ	1,544,645	Ψ	1,102,009
1 Januis		12		,		12

Group 5
Deputy Director of CIP: John Cosper

	Adopted Budget FY 2005		Actual FY 2005		Adopted Budget FY 2006	
Civil Environmental Engineering (38)						
Salary/Fringes						
Regular	\$	1,394,051	\$	1,358,959	\$	1,435,881
Over-time		-		328		-
Fringes		317,532		323,220		375,439
Total Salary/Fringes	\$	1,711,583	\$	1,682,507	\$	1,811,320
Outside Contract Services		3,101,000		2,142,912		2,245,000
Dade County D.E.R.M.		585,000		1,627,085		872,000
Derm Stormwater		30,000		-		_
Travel		10,000		3,770		10,000
Registration Fees		4,000		120		4,000
Capital		-		-		-
Other/Operating		83,000		42,648		77,000
Total	\$	5,524,583	\$	5,499,042	\$	5,019,320
Positions		23		20		20
Group 5						
Salary/Fringes						
Regular	\$	4,943,870	\$	4,807,614	\$	4,902,107
Over-time		-		498		-
Fringes		1,092,048		1,183,878		1,245,756
Total Salary/Fringes	\$	6,035,918	\$	5,991,990	\$	6,147,863
Outside Contract Services		6,333,029		2,714,874		6,168,325
GSA Architectural Services		15,000		-		-
Dade County D.E.R.M.		585,000		1,627,085		872,000
Derm Stormwater		30,000		-		-
Temporary Help		12,800		-		-
Travel		37,500		15,908		31,900
Registration Fees		8,790		555		8,800
Capital		145,000		1,287		50,000
Other/Operating		371,663		267,358		354,642
Total	\$	13,574,700	\$	10,619,057	\$	13,633,530
Positions		69		60		65

## Administrative Reimbursement

		FY 2006
Reimbursement		\$ 9,896,416
Salaries and Fringes	\$127,020,426	
Rate-Modified Full Costing	7.79%	
Reimb. Amount	9,896,416	
Agreed Upon Deduction		(1,000,000)
Net Due Dade County Fiscal Year 2006		\$8,896,416

#### **DIRECT COUNTY EXPENSES**

Miami-Dade County Agency	Amount	Purpose
GSA Risk Management	\$ 10,461,000	Insurance
Water & Sewer	6,000,000	Utilities
GSA Security	4,738,000	Security Guard Service
ETSD	1,600,000	Radios, Technology & Infrastructure
GSA Fleet Management	1,029,000	Fuel, Lubricants auto tags
DERM	872,000	Personnel and resources dedicated to Aviation
Police Department	803,000	Vehicles
GSA Pest Control	750,000	Exterminating
County Attorney's Office	670,000	Legal services in excess of indirect reimbursement
County Manager's Office	343,000	Promotional
GSA	250,000	Office supplies
Audit and Management Services	440,000	Auditing services in excess of indirect reimbursement
Office of Inspector General	400,000	Audits and investigative work
Solid Waste Management	315,000	Waste removal services
GSA	250,000	Elevator inspections
County Manager's Office	237,000	Governmental Affairs
Fire Department	217,000	Life safety and fire supplies
Communications	185,000	Ads and promotional spots
Fire Department	16,294,000	Fire Protection & Fire Rescue Services
-	\$ 45,854,000	

#### INDIRECT COUNTY EXPENSES

	c		
MDAD Salaries & Fringes	\$	127,020,426	[A]
Rate-Modified Full Costing		0.077912	[B]
Total MDAD Reimbursement to County	\$	9,896,415	[A x B]
Agreed Upon Deduction		(1,000,000)	
Net Due Miami-Dade County FY2006	\$	8,896,415	
Total Direct & Indirect County Expenses for FY 2006	\$	54,750,415	

## Debt Service Requirement Fiscal Year 2006

Debt Servic	re		Total	Monthly Deposit For 4.1.2006	Monthly Deposit For 10.1.2006
	Interest Interest Principal	4/1/2006 10/1/2006 10/1/2006	\$85,809,761.27 88,334,863.13 65,130,000.00	\$85,809,761.27	88,334,863.13
	Total	(1)	\$239,274,624.40	\$85,809,761.27	\$88,334,863.13
Capitalized	Interest Serie	es 2005			
	Interest	4/1/2006	(7,397,229.17)	(7,397,229.17)	
	Interest	10/1/2006	(8,936,250.00)		(8,936,250.00)
Charges	(PFC) Deposited	10.2005	(65,000,000.00)	(32,500,000.00)	(32,500,000.00)
Net Debt Se	ervice	-	\$157,941,145.23	\$45,912,532.10	\$46,898,613.13
Est Interest	earnings		-1,000,000.00		
	t of Debt Serv Revenue Fund	ice to be	\$156,941,145.23		
Monthly R	•			<b>*=</b> 4 <b>**</b> 000 40	<b>4-</b> 04 - 4 <b>0</b> - <b>-</b>
	Interest Principal	1/6 10/1/2006 1/12	65,130,000.00	\$7,652,088.68 5,427,500.00	\$7,816,435.52 5,427,500.00
	Total		, ,	\$13,079,588.68	\$13,243,935.52

#### **GRANT FUNDING SUMMARY**

Funding Source	Name of Grant	Description of the Grant (including allowable uses and restrictions)	Start Date	End Date	FY 2004-05	FY 2004-05	FY 2005-06	FY 2005-06
STATE:		, , , , , , , , , , , , , , , , , , , ,			Budget	Required Match	Proposed	Required Mat
DOT - AIP	25402919401	Const/Rehab/Expand New Conc. J at MIA	2001	11/30/07	7,774,878	7,774,878	2,202,000	2.202.000
DOT - AIP	25410718401	Construct New Northside Rwy 8-26	2002	6/30/04	375,517	2,628,619	0	0
DOT - AIP	41455418401	Funding Assist Operating Expenses 9-11-01	2003	6/30/06	9,282,496	0	0	0
DOT - AIP	41254119401	Construct Security Operations Control Center	2003	01/20/07	2,500,000	2,500,000	5,200,000	5,200,000
DOT - AIP	41466019401	Construct Ground Terminal Access Improv.	2003	01/20/07	0	0	1,800,000	0
DOT - AIP	41455319401	Funding Assist Enhanced Security 9-11-01 -GAA Airports	2003	6/30/06	151,569	0	0	0
DOT - AIP	41456719401	Supplemental - Funding Assist Capital Expenses	2003	6/30/06	7,170,944	0	0	0
DOT - AIP	41457619401	Pavement Milling & Overlays on twys. & aprons	2003	6/30/06	500,000	500,000	0	0
DOT - AIP	PENDING CONTRACT	Mia Mover	2003	2008	1,610,000	1,610,000	57,617,611	57,617,611
FDEM	Operation Liberty Shield	Actions Resulting from Federal "Orange" Alerts	2004	2007	109,186	0	0	0
DEINI	Operation Liberty Shield		2004	2007		L <u>~</u>	L	<u> </u>
		TOTAL STATE:			\$29,474,590	\$15,013,497	\$66,819,611	\$65,019,61
FEDERAL: FAA - AIP	3-12-0049-043-2002	Security Improvements Program (Plans & Specifications for Emergency Oper, Control Ctr.)	2002	2005	4,566,267	1,522,089	0	0
FAA - AIP	3-12-0049-044-2002	(Plans & Specifications for Emergency Oper. Control Ctr.) Security Enhancements, Phase I (EDS Deployment)	2002	2005	65.008	0	0	0
AA - AIP	3-12-0049-044-2002	South Terminal Building Improvements	2002	2005	2,607,189	869.063	500.000	500,000
'AA - AIF	3-12-0049-040-2003	Josen Fernman Bultum Emprovements (security screening checkpoints, security rooms & network, passenger elevators, escalators, reconstruct Trac One Apron, Design, Phase 1)	2003	2000	2,007,107	607,003	500,000	300,000
AA - AIP	3-12-0050-005-2003	Reconstruct Taxiways A-1 & A-2	2003	2006	14,804	4,935	0	0
AA - AIP	3-12-0049-047-2004	Construct South Terminal Multi-Trade Improvements Expansion (\$16,509,280.00)	2004	2007	7,983,936	2,661,312	4,262,672	1,420,891
AA - AIP	3-12-0049-048-2004	Construction of New Northside Runway (Fifth Inst.) Under LOI ASO-99-02 dated April 3, 2000	2004	2007	9,000,000	***	7,550,000	***
AA - AIP	3-12-0050-006-2004	Rehabilitate Runway 9L/27R, 9R/27L and 13/31	2004	2007	1.000.000	333,333	1,520,365	506,788
AA - AIP	12-0049-E1-2005	Repair to Capital Structures Damaged -Hurricane Frances & Jeanne	2005	2008	700,000	0	0	0
AA - AIP	PENDING CONTRACT	Concourse "J" Card Readers	2005	2009	700,000	233,333	700,000	233,333
AA - AIP	PENDING CONTRACT	Cargo Entitlement and Discretionary for Mia Runway	2006	2010	0	0	10,000,000	3,333,333
		TOTAL FEDERAL:		<u> </u>	\$26,637,204	\$5,624,065	\$24,533,037	\$5,994,346
		TOTAL STATE AND FEDERAL:			\$56,111,794	\$20.637.562	\$91,352,648	\$71.013.95

FAA "START" and "END" dates are for the month of June.

Current Actuals for Oct 04 - Dec 04.

"" Substantial project completion in 2003. At that time, all local match had been met, therefore no additional local match is required to collect the remainder of the grant.

# Summary

Division	ision	
Enterprise Resource Planning	\$	4,000,000
Fire & Rescue		140,000
Maintenance		29,203,094
Facilities		1,215,350
Information Systems		1,509,851
Airside Operations		271,500
Landside Operations		36,000
Environmental & Engineering		3,000,000
Security & Safety		50,000
Aviation Noise Abatement		6,000
Total	<u>\$</u>	39,431,795

## Enterprise Resource Planning

Index Code	Sub-Object	Description		Amount
732511	2199	Enterprise Resource Planning Implementation Costs	 <i>\$</i>	4,000,000
Total			\$	4,000,000

### Fire & Rescue

Index Code	Sub-Object	Description	A	mount
714303	9611	1 Minivan	\$	25,000
714303	9611	1 Life Safety Vehicle		15,000
714303	9611	Draager replacement - Fire Dept replacing all breathing apparatus		100,000
Total			\$	140,000

#### Maintenance

Index Code	Sub-Object	Description	 Amount
700708	2118	Exterminating Service	\$ 50,000
700708	2234	Cont Asst Assum Electrical	200,000
700708	2238	Contract Asst - Canal Maintenance	27,000
700708	2259	Cont Asst Non-Assum Irrigation	50,000
700708	2263	Air Compressor Maintenance	250,000
700708	2264	Head End Maintenance - Temperature Control	250,000
700708	2265	Smoke Evacuation System Maintenance	1,000,000
700708	2269	HNTB Projects	23,276,639
700708	2278	Gen Bldg Rep & Renov Cont	2,100,000
700708	4350	400 HZ ground power gate service cabinets	50,000
700708	9403	Architect/Engineer - Basic Fees	300,000
700708	9412	Testing Costs	100,000
700708	9515	Radio Equipment - Replacement	12,000
		Heavy Trucks & Busses - Replacement (Landside large busses and	
700708	9604	minibusses	1,095,555
700708	9902	Case Loader	150,000
700708	9611	Light Truck - Replacement	241,900
700708	9911	1 800 Gallon Sprayer	 50,000
Total			\$ 29,203,094

### Facilities

Index Code	Sub-Object	Description	 Amount
718627	2298	Upholstery	\$ 350
718627	3306	Moving Expense	50,000
718627	4599	Other Construction Materials & Supplies	5,000
718627	4702	Office Furniture < \$750	230,000
718627	9504	Terminal Seating	500,000
718627	9511	Office Furniture & Equipment - Replacement	130,000
721266	4315	Airport Facilities Carpet Replacement for MDAD & Tenant Offices	 300,000
Total			\$ 1,215,350

## Information Systems

Index Code	Sub-Object	Description	Amount
715615	9512	Computer Hardware - Replacement	\$ 2,308,500
715615	9513	Software - Replacement	8,700
715615	9515	Radio Equipment - Replacement	228,651
		Security Operations Command Center	(1,036,000)
Total			\$ 1,509,851

## Airside Operations

Index Code	Sub-Object	Description		A	Amount
714311	9602	9 1/2 ton Pick-up trucks	_	\$	207,000
714311	9602	2 SUV			48,000
714311	9607	11 Light bars			16,500
Total				\$	271,500

## Landside Operations

Index Code	Sub-Object	Description	A	mount
716225	9515	Radio Equipment - Replacement	\$	36,000
Total			<b>\$</b>	36,000

## Environmental & Engineering

Index Code	Sub-Object	Description	 Amount
714634	2199	RM-6 Pavement repair - pavement repair & rubber removal at all airports	\$ 3,000,000
Total			\$ 3,000,000

## Security & Safety

Index Code	Sub-Object	Description		A	Amount
728501	9602	Auto - Replacement	_	\$	50,000
Total				\$	50,000

### **Aviation Noise Abatement**

Index Code	Sub-Object	Description	A	mount
728519	9411	Installation of Aircraft Noise Monitor	 \$	6,000
Total			\$	6,000

## **Budget by Groups Summary**

A managing hierarchy leads Miami-Dade Aviation Department. The Chain of command structure is composed of an Aviation Director, Chief Financial Officer, Deputy Directors, Associate Directors, and Assistant Aviation Directors.

The command structure is divided amongst five managing groups with respective divisions reporting as follows:

### *Group 1 – Aviation Director*

- → Executive
- → Legal
- → Governmental Affairs
- → Minority Affairs
- → Standards & Compliance

#### *Group 2 – Chief Financial Officer*

- → Accounting
- → Capital Finance
- → Financial Planning & Performance Analysis
- → Grants Management
- → Strategic Planning

### *Group 3 – Deputy Director of Operations*

- → Security
- → Police
- → Security & Safety
- → Fire & Rescue
- → Airside Operations
- → Terminal Operations
- → Landside Operations
- → General Aviation Airports
- → Aviation Noise Abatement
- → Facilities Contracts Management
- → Facilities Management
- → Maintenance

### *Group 4 – Deputy Director of Business & Administration*

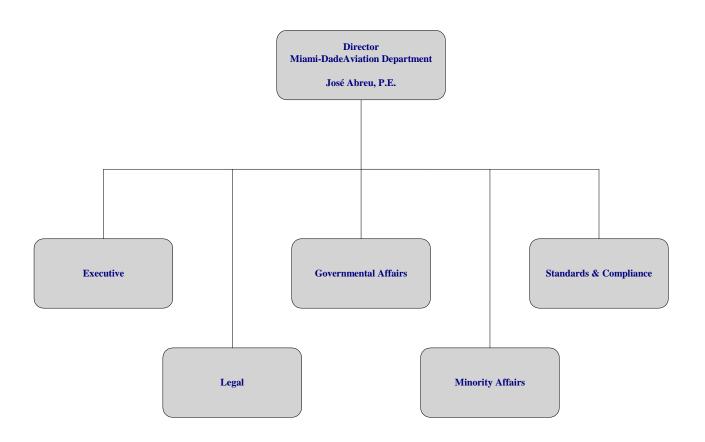
- → Administration
- → Administrative Services
- → Contracts Administration
- → Technical Support
- → Information Systems
- → Procurement
- **→** Business
- → Properties
- → Fine Arts & Cultural Affairs
- → Public Affairs
- → *Marketing*
- → Customer Service
- → Commercial Operations

## *Group 5 – Deputy Director of CIP*

- → Facilities Development
- **→** Facilities
- → Aviation Planning
- → Civil Environmental Engineering

### *Group 6 – Non-Departmental*

### Group 7 – Management Agreements



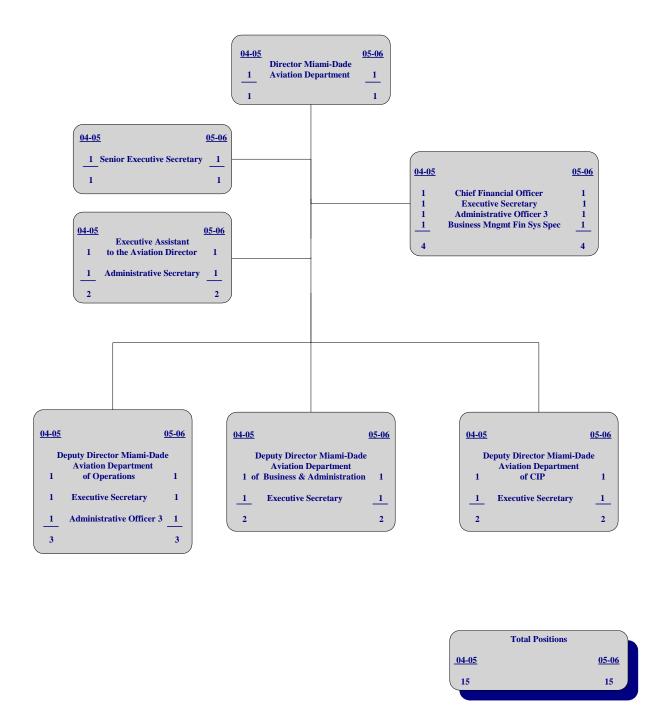


## Miami-Dade Aviation Department

#### EXECUTIVE GROUP

Establishes departmental policy; directs overall management; provides long-term vision & logistics; implements legislative policy & directives from the County Manager; provides legal advice; coordinates agenda items for Board of County Commissioners; administers professional standards & compliance functions; & plans & coordinates department minority affairs & cultural programs

	Adopted Budget FY 2005	Actual FY 2005	Adopted Budget FY 2006
Salary/Fringes	 		
Regular	\$ 4,839,133	\$ 4,870,095	\$ 4,871,592
Over-time	-	2,321	5,000
Fringes	804,854	881,752	1,081,779
Total Salary/Fringes	\$ 5,643,987	\$ 5,754,168	\$ 5,958,371
Outside Contract Services	535,850	520,346	748,319
County Managers Office	254,000	-	-
Temporary Help	4,100	-	-
Litigation Expenses	1,450,000	368,585	1,450,000
County Attorney Charges	650,000	(650,000)	670,000
Intergovernmental Affairs	237,000	241,000	237,000
Internal Audit Services	400,000	400,000	440,000
Miami-Dade OIG	400,000	252,949	400,000
Travel	91,900	100,082	98,700
Registration Fees	20,626	19,745	22,644
Capital	-	855,792	-
Other/Operating	147,975	166,636	144,969
Total	\$ 9,835,438	\$ 8,029,303	\$ 10,170,003
Positions	51	45	48




		8		Actual FY 2005	Adopted Budget FY 2006	
Salary/Fringes	·			,		
Regular	\$	1,488,403	\$	1,783,473	\$ 1,569,122	
Over-time		-		2,138	5,000	
Fringes		165,441		222,360	372,016	
Total Salary/Fringes	\$	1,653,844	\$	2,007,971	\$ 1,946,138	
Outside Contract Services		7,700		-	2,000	
County Managers Office		254,000		-	-	
Temporary Help		4,100		-	-	
Travel		28,100		60,661	27,000	
Registration Fees		8,227		9,431	10,000	
Capital		-		-	-	
Other/Operating		20,000		34,932	14,000	
Total	\$	1,975,971	\$	2,112,995	\$ 1,999,138	

Executive

### Personnel Summary

		Adopted		Adopted
OCC		Budget	Projection	Budget
Code	Occupational Title	FY 2005	FY 2005	FY 2006
0094	Administrative Secretary	1	1	1
0095	Executive Secretary	4	4	4
0096	Senior Executive Secretary	1	1	1
0812	Administrative Officer 3	2	2	2
5181	Manager Aviation Customer Service Division	1	1	-
5183	Executive Assistant Aviation Director	-	-	1
5185	Assistant Aviation Director Operations	1	1	1
5188	Assistant Aviation Director Business Management	1	1	1
5196	Deputy Director Miami-Dade Aviation Department	2	2	2
5197	Director Miami-Dade Aviation Department	1	1	1
5240	Aviation Financial Systems Specialist	1	1	1
	Total	15	15	15





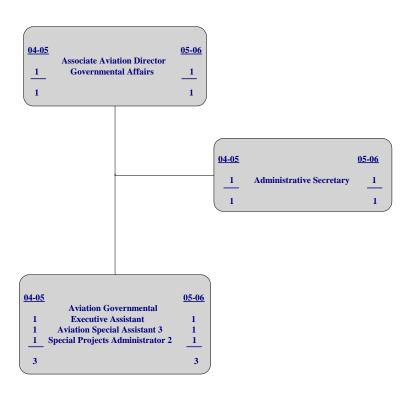
Legal

	Adopted Budget FY 2005		Actual FY 2005		Adopted Budget FY 2006	
Salary/Fringes	 					
Regular	\$ 1,815,429	\$	1,912,402	\$	1,877,595	
Over-time	-		-		-	
Fringes	 302,777		340,550		358,607	
Total Salary/Fringes	\$ 2,118,206	\$	2,252,952	\$	2,236,202	
Outside Contract Services	528,150		520,321		656,319	
Litigation Expenses	1,450,000		368,585		1,450,000	
County Attorney Charges	650,000		(650,000)		670,000	
Travel	32,000		9,367		32,000	
Registration Fees	3,299		2,005		3,644	
Capital	-		855,792		-	
Other/Operating	108,055		125,530		111,849	
Total	\$ 4,889,710	\$	3,484,552	\$	5,160,014	

Legal

## Personnel Summary

		Adopted		Adopted
occ		Budget	Projection	Budget
Code	Occupational Title	FY 2005	FY 2005	FY 2006
8523	Paralegal Specialist 1	6	6	5
8524	Paralegal Specialist 2	1	1	1
8551	Assistant County Attorney 2	1	2	2
8552	Assistant County Attorney 3	3	2	2
8554	Assistant County Attorney 4	4	4	4
	Total	15	15	14

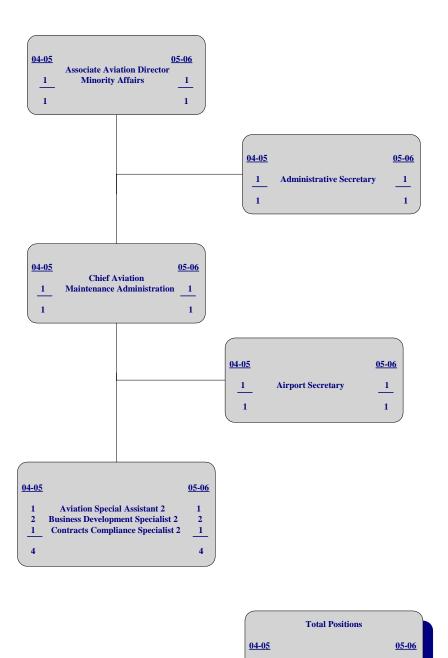




	Adopted Budget FY 2005		Actual FY 2005		Adopted Budget FY 2006	
Salary/Fringes						
Regular	\$	358,030	\$	381,929	\$	361,547
Over-time		-		-		-
Fringes		78,298		80,052		89,358
Total Salary/Fringes	\$	436,328	\$	461,981	\$	450,905
Outside Contract Services		-		25		80,000
Intergovernmental Affairs		237,000		241,000		237,000
Travel		21,800		30,054		30,000
Registration Fees		6,000		8,309		6,000
Capital		-		-		-
Other/Operating		6,270		3,003		6,500
Total	\$	707,398	\$	744,372	\$	810,405

## Personnel Summary

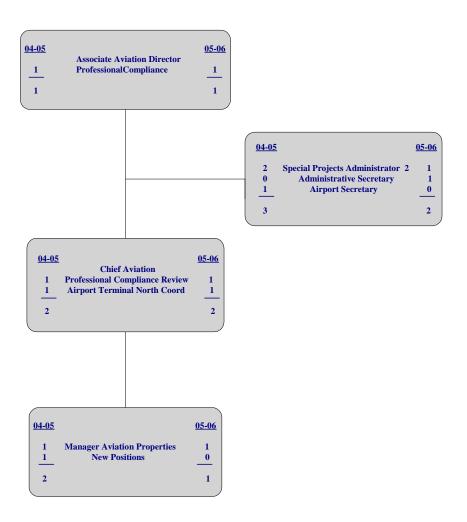
		Adopted		Proposed
occ		Budget	Projection	Budget
Code	Occupational Title	FY 2004	FY 2004	FY 2005
0094	Administrative Secretary	1	1	1
0832	Special Projects Administrator 2	1	1	1
5139	Aviation Special Assistant 3	1	1	1
5147	Associate Aviation Director Governmental Affairs	1	1	1
5236	Aviation Governmental Executive Assistant	1	1	1
	Total	5	5	5

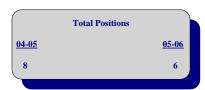


	Adopted Budget FY 2005		Actual FY 2005		Adopted Budget FY 2006	
Salary/Fringes	_	-				
Regular	\$ 457,887	<i>\$</i>	428,414	<i>\$</i>	519,545	
Over-time	-		-		-	
Fringes	110,844		106,679		139,734	
Total Salary/Fringes	\$ 568,731	\$	535,093	\$	659,279	
Outside Contract Services	-		-		10,000	
Travel	5,000		-		4,700	
Registration Fees	600		-		500	
Capital	-		-		-	
Other/Operating	9,700		2,802		8,620	
Total	\$ 584,031	\$	537,895	\$	683,099	

## Personnel Summary

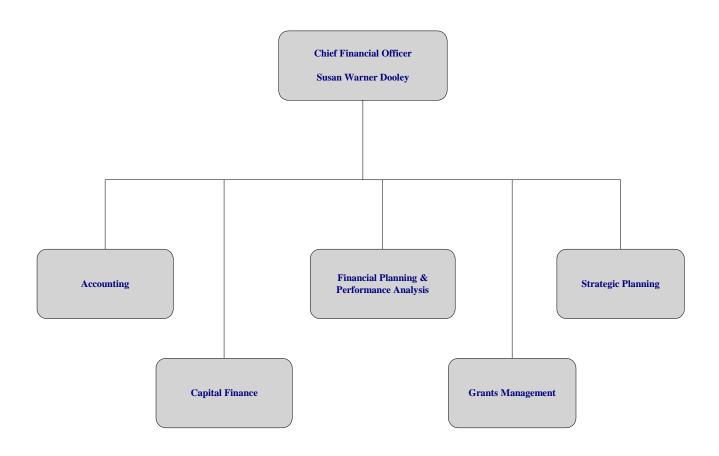
occ		Adopted	n · ··	Adopted
OCC Code	Occupational Title	Budget FY 2005	Projection FY 2005	Budget FY 2006
		<u> </u>	1 2003	1 2000
0094	Administrative Secretary	1	1	1
0877	Contracts Compliance Specialist 2	1	1	1
3677	Business Development Specialist 2	2	2	2
5062	Chief Aviation Maintenance Administration	1	1	1
5138	Aviation Special Assistant 2	1	1	1
5148	Associate Aviation Director Minority Affairs	1	1	1
5310	Airport Secretary	1	1	1
	Total	8	8	8

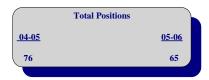




	Adopted Budget FY 2005		Actual FY 2005		Adopted Budget FY 2006	
Salary/Fringes						
Regular	\$ 719,384	<i>\$</i>	363,877	\$	543,783	
Over-time	_		183		_	
Fringes	147,494		132,111		122,064	
Total Salary/Fringes	\$ 866,878	\$	496,171	\$	665,847	
Outside Contract Services	-		-		-	
Internal Audit Services	400,000		400,000		440,000	
Miami-Dade OIG	400,000		252,949		400,000	
Travel	5,000		-		5,000	
Registration	2,500		-		2,500	
Capital	-		-		-	
Other/Operating	3,950		369		4,000	
Total	\$ 1,678,328	\$	1,149,489	\$	1,517,347	

OCC Code	Occupational Title	Adopted Budget FY 2005	Projection FY 2005	Adopted Budget FY 2006
0094	Administrative Secretary	-	1	1
0832	Special Projects Administrator 2	2	2	1
5042	Manager Aviation Properties	1	1	1
5079	Chief Aviation Professional Compliance Review	1	1	1
5146	Associate Aviation Director Professional Compliance	1	1	1
5175	Airport Terminal North Coordinator	1	1	1
5310	Airport Secretary	1	-	-
9900	New Positions	1	1	-
	Total	8	8	6



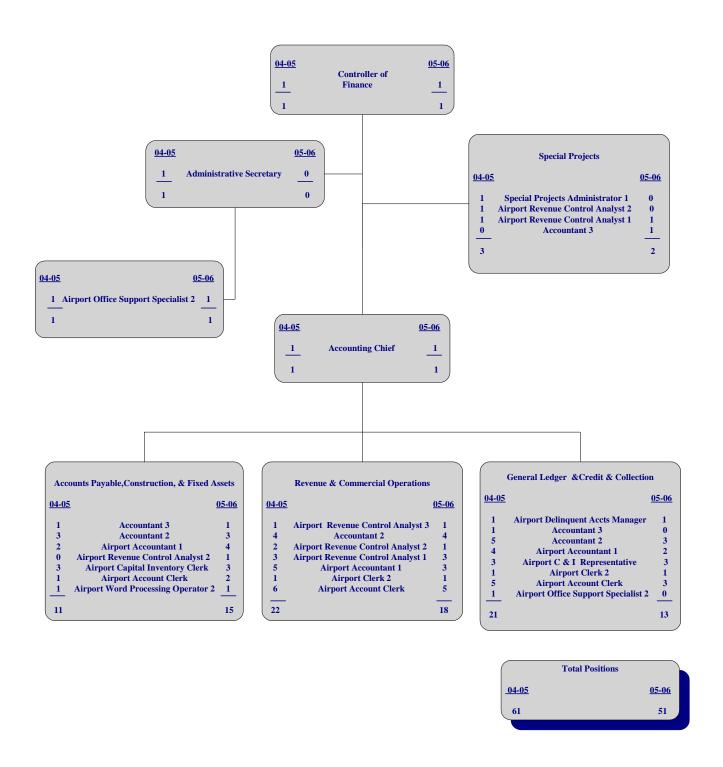


#### FINANCE & STRATEGY GROUP

Manages accounting & financial services; development & monitoring of the operating & capital budget; obtain, coordinate, & administer the federal & state grant-in-aid programs; & develops & monitors the business plan for the department

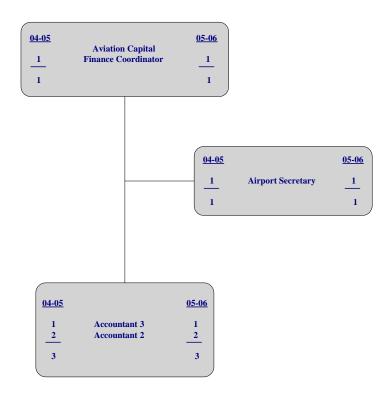
#### **Expense Summary**

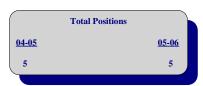
	Actual FY 2004	Adopted Budget FY 2005	Adopted Budget FY 2006
Salary/Fringes			
Regular	\$ 3,681,966	\$ 3,688,611	\$ 3,096,829
Over-time	9,500	1,186	1,000
Fringes	970,981	1,072,839	916,781
Total Salary/Fringes	\$ 4,662,447	\$ 4,762,636	\$ 4,014,610
Outside Contract Services	24,900	12,215	50,500
External Audit - Annual	372,250	268,266	400,000
External Audit - Special	57,750	108,859	75,000
Consulting Engineer	-	-	-
Trustee Services	522,500	622,332	650,000
Bond Rating Service	-	-	-
Temporary Help	432,100	-	-
Management Consulting Services	500,000	666,692	250,000
Travel	15,200	1,655	16,900
Registration Fees	2,600	2,540	7,000
Capital	-	3,045	-
Other/Operating	483,950	40,904	364,990
Total	\$ 7,073,697	\$ 6,489,144	\$ 5,829,000
Positions	76	62	65



	Adopted Budget FY 2005	Actual FY 2005		Adopted Budget FY 2006
Salary/Fringes	 		_	
Regular	\$ 2,873,184	\$ 3,032,153	\$	2,158,992
Over-time	9,500	1,186		1,000
Fringes	768,790	905,483		661,465
Total Salary/Fringes	\$ 3,651,474	\$ 3,938,822	\$	2,821,457
Outside Contract Services	24,800	8,605		23,000
External Audit - Annual	372,250	268,266		400,000
External Audit - Special	57,750	108,859		75,000
Consulting Engineer	-	-		-
Trustee Services	522,500	622,332		650,000
Bond Rating Service	-	-		-
Temporary Help	432,100	-		_
Travel	12,000	876		12,000
Registration Fees	1,600	2,540		4,000
Capital	-	2,250		_
Other/Operating	379,300	33,274		342,300
Total	\$ 5,453,774	\$ 4,985,824	\$	4,327,757

OCC		Adopted Budget	Projection	Adopted Budget
Code	Occupational Title	FY 2005	FY 2005	FY 2006
0094	Administrative Secretary	1	1	
0316	Accountant 2	12	10	10
0317	Accountant 3	2	2	2
0831	Special Projects Administrator 1	1	1	-
5116	Accounting Chief	1	1	1
5161	Manager Aviation Finance	1	1	1
5237	Airport Revenue Control Analyst 1	4	4	4
5238	Airport Revenue Control Analyst 2	3	3	2
5239	Airport Revenue Control Analyst 3	1	1	1
5244	Airport Delinquent Accounts Manager	1	1	1
5303	Airport Clerk 2	2	2	2
5306	Airport Office Support Sepcialist 2	2	1	1
5313	Airport Word Processing Operator 2	1	1	1
5319	Airport Capital Inventory Clerk	3	3	3
5334	Airport Collection & Inspection Representative	3	3	3
5338	Airport Account Clerk	12	12	10
5339	Airport Accountant 1	11	9	9
	Total	61	56	51

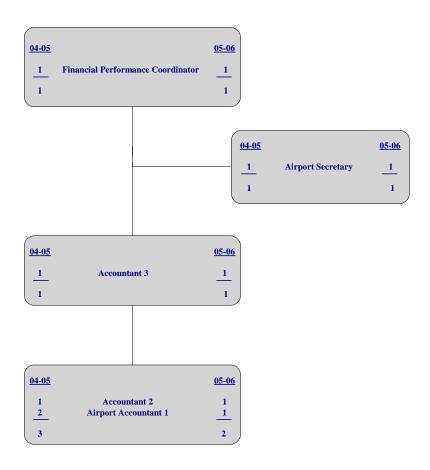




	Adopted Budget FY 2005		Actual FY 2005	Adopted Budget FY 2006
Salary/Fringes				,
Regular	\$ 321,405	<i>\$</i>	193,176	\$ 353,477
Over-time	-		-	-
Fringes	 73,396		35,559	 93,345
Total Salary/Fringes	\$ 394,801	\$	228,735	\$ 446,822
Outside Contract Services	-		3,610	-
Management Consulting Services	500,000		666,692	250,000
Travel	1,200		779	2,000
Registration Fees	-		-	1,000
Capital	-		795	-
Other/Operating	2,500		875	2,500
Total	\$ 898,501	\$	901,486	\$ 702,322

Capital Finance

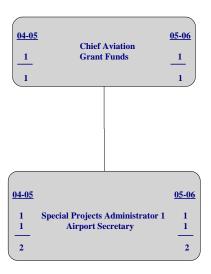
		Adopted		Adopted
OCC		Budget	Projection	Budget
Code	Occupational Title	FY 2005	FY 2005	FY 2006
0316	Accountant 2	2	2	2
0317	Accountant 3	1	1	1
5115	Aviation Capital Finance Coordinator	1	1	1
5310	Airport Secretary	1	1	1
	Total	5	5	5

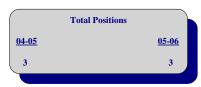




	Adopted Budget FY 2005		Actual FY 2005		Adopted Budget FY 2006
Salary/Fringes					
Regular	\$ 243,642	<i>\$</i>	185,444	<i>\$</i>	296,344
Over-time	-		-		-
Fringes	62,987		48,445		82,200
Total Salary/Fringes	\$ 306,629	\$	233,889	\$	378,544
Outside Contract Services	100		-		-
Travel	2,000		-		2,000
Registration	1,000		-		2,000
Capital	-		-		-
Other/Operating	102,150		6,755		20,000
Total	\$ 411,879	\$	240,644	\$	402,544

осс		Adopted Budget	Projection	Adopted Budget	
Code	Occupational Title	FY 2005	FY 2005	FY 2006	
0316	Accountant 2	1	1	1	
0317	Accountant 3	1	1	1	
0831	Special Projects Administrator 1	1	-	-	
5310	Airport Secretary	1	1	1	
5339	Airport Accountant 1	2	2	1	
9900	New Positions	-	1	1	
	Total	6	6	5	





	Adopted Budget FY 2005	get Actual		Adopted Budget FY 2006	
Salary/Fringes					
Regular	\$ 161,627	<i>\$</i>	193,402	\$	201,457
Over-time	-		-		-
Fringes	43,639		58,021		54,130
Total Salary/Fringes	\$ 205,266	\$	251,423	\$	255,587
Outside Contract Services	-		-		-
Travel	-		-		-
Registration	-		-		-
Capital	-		-		-
Other/Operating	-		=		-
Total	\$ 205,266	\$	251,423	\$	255,587

		Adopted		Adopted
OCC		Budget	Projection	Budget
Code	Occupational Title	FY 2005	FY 2005	FY 2006
0831	Special Projects Administrator 1	1	1	1
5108	Chief Aviation Grant Funds	1	1	1
5310	Airport Secretary	1	1	1
	Total	3	3	3

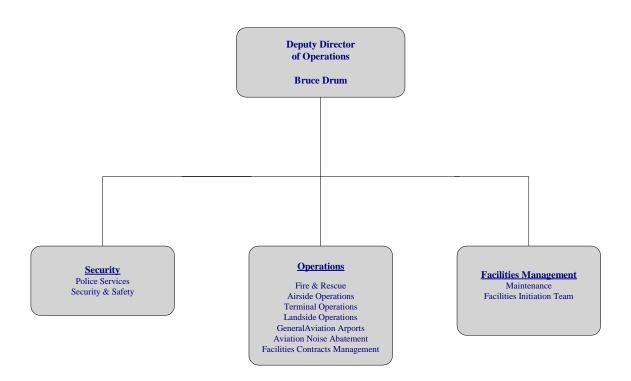





	Adopted Budget FY 2005	Actual FY 2005	Adopted Budget FY 2006
Salary/Fringes			,
Regular	\$ 82,108	\$ 84,436	\$ 86,559
Over-time	-	-	-
Fringes	22,169	25,331	25,641
Total Salary/Fringes	\$ 104,277	\$ 109,767	\$ 112,200
Outside Contract Services	-	-	27,500
Travel	-	-	900
Registration	-	-	-
Capital	-	-	-
Other/Operating	-	-	190
Total	\$ 104,277	\$ 109,767	\$ 140,790

Strategic Planning

		Adopted		Adopted
OCC		Budget	Projection	Budget
Code	Occupational Title	FY 2005	FY 2005	FY 2006
5102	Miami-Dade Total Quality Mgmt Admin	1	1	1
	Total	1	1	1



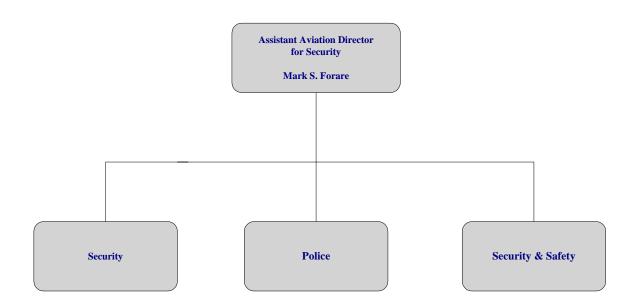


## Miami-Dade Aviation Department

#### OPERATIONS GROUP

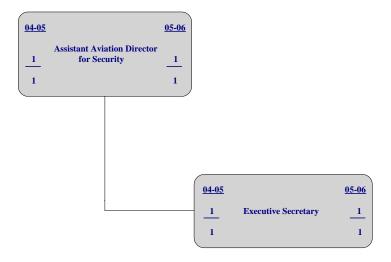
Provide investigative police & uniform services; issues security access IDs; ensures Federal Aviation Administration (FAA) compliance; coordinates with FAA & TSA; manages airfield, terminal, & landside areas of MIA & GAA; oversees noise abatement, janitorial services, fire fighting services; manages existing facilities; coordinates the CIP; plans, develops & implements the security infrastructure at county airports; & assures all airport facilities, systems, & equipment are kept operational

	Adopted Budget FY 2005	Actual FY 2005	Adopted Budget FY 2006
Salary/Fringes			
Regular	\$ 73,120,206	\$ 72,984,502	\$ 63,915,589
Over-time	6,200,012	8,361,505	4,579,704
Fringes	21,484,806	23,765,119	21,010,346
Total Salary/Fringes	\$ 100,805,024	\$ 105,111,126	\$ 89,505,639
Outside Contract Services	14,209,460	15,688,173	36,827,662
Security Guard Service	4,354,963	5,023,697	4,961,562
Temporary Help	10,000	_	-
Consulting Engineer	900,000	860,301	769,301
Outside Maint Elevator - Otis	325,000	303,910	401,020
Outside Maint Elevator - Thyssen	145,000	520,171	948,464
Outside Maint Elevator - Montgomery	2,760,000	1,978,124	2,680,687
Construction Repair Maintenance	50,000	35,044	5,000
Cont Asst Assum Electrical	39,755	60,112	100,000
Cont Asst Assum Air Conditioning	110,000	125,289	100,000
Cont Asst Non-Assum Air Conditioning	495,139	1,326,827	950,000
Utilities	1,802,000	1,836,420	1,687,050
Travel	148,650	52,124	129,050
Registration Fees	24,570	12,111	27,859
Capital	1,336,510	804,802	532,570
Other/Operating	6,041,901	6,339,455	5,577,878
Total	\$ 133,557,972	\$ 140,077,686	\$ 145,203,742
Positions	1,415	1,259	1,214





	 Adopted Budget FY 2005	Actual FY 2005		Adopted Budget FY 2006	
Salary/Fringes	 _		_		
Regular	\$ 16,319,500	\$	16,972,726	\$	17,471,544
Over-time	2,992,232		3,490,079		3,262,232
Fringes	5,482,751		6,615,280		6,544,207
Total Salary/Fringes	\$ 24,794,483	\$	27,078,085	\$	27,277,983
Outside Contract Services	1,363,034		1,125,126		1,629,903
Security Guard Service	4,354,963		5,023,697		4,961,562
Temporary Help	10,000		-		-
Travel	43,700		16,843		36,400
Registration Fees	7,156		5,009		12,000
Capital	835,410		31,345		443,070
Other/Operating	473,850		269,397		425,995
Total	\$ 31,882,596	\$	33,549,502	\$	34,786,913
Positions	286		268		286

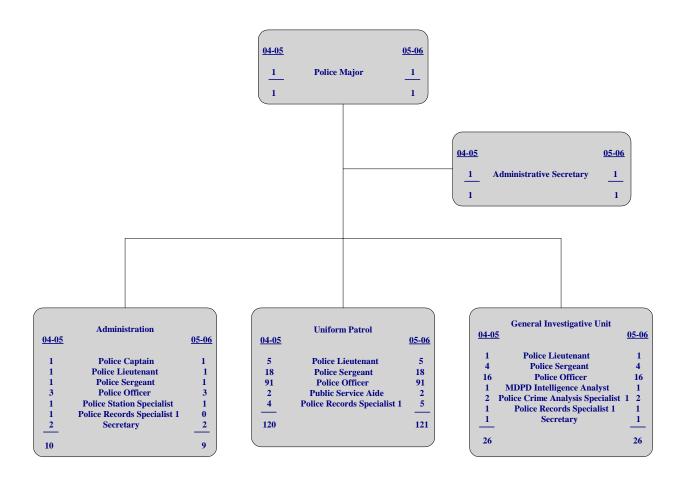




	Adopted Budget FY 2005		Actual FY 2005		Adopted Budget FY 2006	
Salary/Fringes						
Regular	\$ 189,088	\$	213,203	\$	207,177	
Over-time	-		-		-	
Fringes	47,272		53,301		47,744	
Total Salary/Fringes	\$ 236,360	\$	266,504	\$	254,921	
Outside Contract Services	-		-		-	
Travel	8,800		-		8,000	
Registration Fees	500		-		-	
Capital	-		-		-	
Other/Operating	 =_		=		-	
Total	\$ 245,660	\$	266,504	\$	262,921	

Security

		Adopted		Adopted
OCC		Budget	Projection	Budget
Code	Occupational Title	FY 2005	FY 2005	FY 2006
0095	Executive Secretary	1	1	1
5187	Assistant Aviation Director Security	1	1	1
	Total	2	2	2

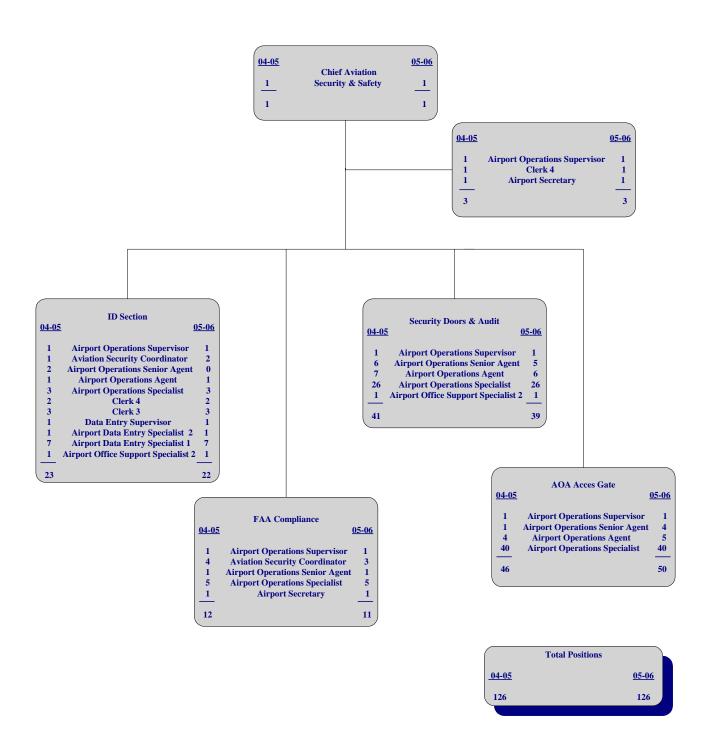




	Adopted Budget FY 2005		Actual FY 2005		Adopted Budget FY 2006	
Salary/Fringes						
Regular	\$ 11,483,867	\$	12,402,826	\$	12,016,102	
Over-time	2,700,000		3,069,561		2,970,000	
Fringes	3,890,425		4,821,335		4,565,534	
Total Salary/Fringes	\$ 18,074,292	\$	20,293,722	\$	19,551,636	
Outside Contract Services	842,534		732,996		921,099	
Travel	14,900		8,664		16,400	
Registration Fees	2,656		3,984		8,000	
Capital	-		5,512		45,500	
Other/Operating	184,150		158,095		183,295	
Total	\$ 19.118.532	\$	21.202.973	\$	20.725.930	

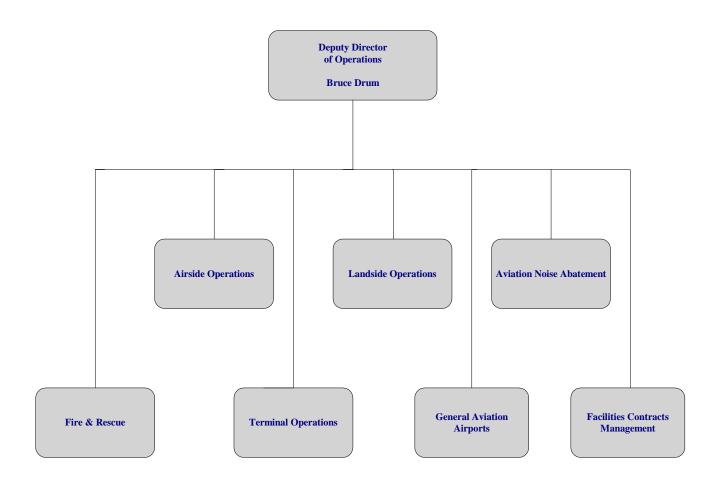
Police Services

		Adopted		Adopted
occ		Budget	Projection	Budget
Code	Occupational Title	FY 2005	FY 2005	FY 2006
0031	Secretary	3	3	3
0094	Administrative Secretary	1	1	1
4201	Police Officer	110	110	110
4202	Police Sergeant	23	23	23
4203	Police Lieutenant	7	7	7
4204	Police Captain	1	1	1
4205	Police Major	1	1	1
4301	Public Service Aide	2	2	2
4312	Police Records Specialist 1	6	6	6
4334	Police Station Specialist	1	1	1
4336	Police Crime Analysis Specialist 1	2	2	2
9962	Miami-Dade Police Department Intelligence Analyst	1	1	1
	Total	158	158	158



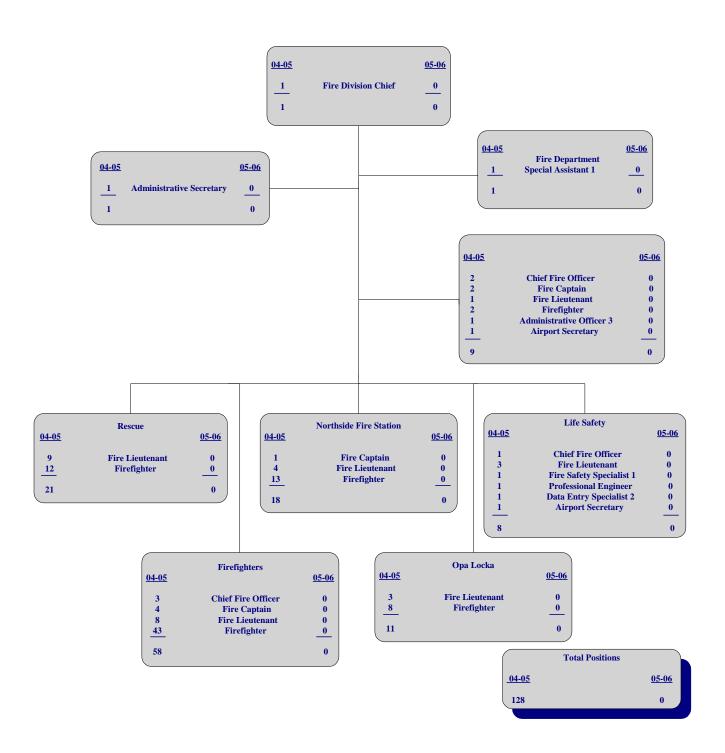
	Adopted Budget FY 2005		Actual FY 2005		Adopted Budget FY 2006	
Salary/Fringes						
Regular	\$	4,646,545	\$ 4,356,697	\$	5,248,265	
Over-time		292,232	420,518		292,232	
Fringes		1,545,054	1,740,644		1,930,929	
Total Salary/Fringes	\$	6,483,831	\$ 6,517,859	\$	7,471,426	
Outside Contract Services		520,500	392,130		708,804	
Security Guard Service		4,354,963	5,023,697		4,961,562	
Temporary Help		10,000	-		-	
Travel		20,000	8,179		12,000	
Registration Fees		4,000	1,025		4,000	
Capital		835,410	25,833		397,570	
Other/Operating		289,700	111,302		242,700	
Total	\$	12,518,404	\$ 12,080,025	\$	13,798,062	

		Adopted		Adopted
occ		Budget	Projection	Budget
Code	Occupational Title	FY 2005	FY 2005	FY 2006
0012	Clerk 3	3	3	3
0013	Clerk 4	3	3	3
0018	Data Entry Supervisor	1	1	1
5065	Chief Aviation Security & Safety	1	1	1
5202	Airport Operations Supervisor	5	5	5
5203	Airport Operations Senior Agent	10	10	10
5204	Airport Operations Agent	12	12	12
5205	Airport Operations Specialist	74	74	74
5288	Aviation Security Coordinator	5	5	5
5306	Airport Office Support Specialist 2	2	2	2
5310	Airport Secretary	2	2	2
5345	Airport Data Entry Specialist 1	7	7	7
5346	Airport Data Entry Specialist 2	1	1	1
	Total	126	126	126



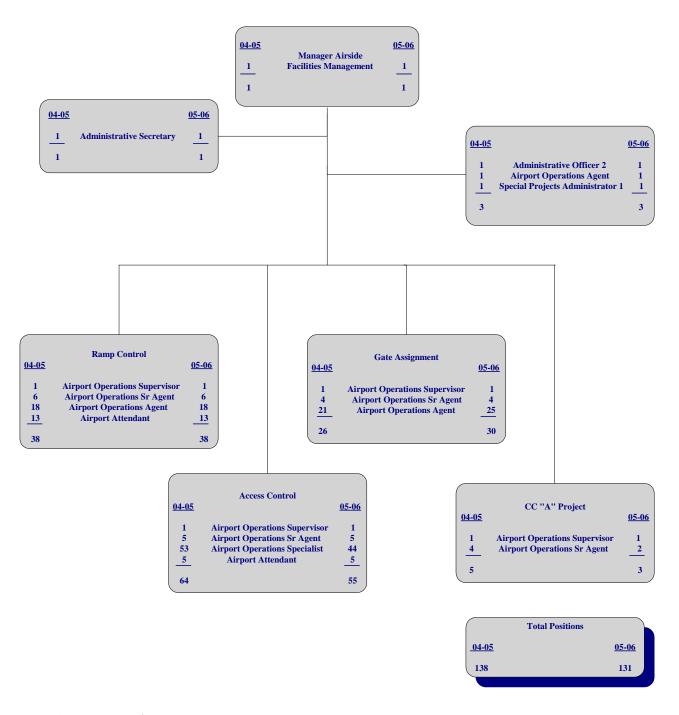


	Adopted  Budget Actual  FY 2005 FY 2005			Adopted Budget FY 2006		
Salary/Fringes						
Regular	\$	31,683,188	\$	32,656,035	\$	21,791,934
Over-time		2,319,680		2,775,823		740,210
Fringes		9,103,397		10,187,310		6,835,126
Total Salary/Fringes	\$	43,106,265	\$	45,619,168	\$	29,367,270
Outside Contract Services		781,687		520,335		16,549,030
Utilities		227,000		282,023		212,050
Travel		79,900		31,774		77,150
Registration Fees		10,935		5,028		12,859
Capital		115,400		645,863		89,500
Other/Operating		1,097,827		570,573		1,066,169
Total	\$	45,419,014	\$	47,674,764	\$	47,374,028
Positions		574		540		436



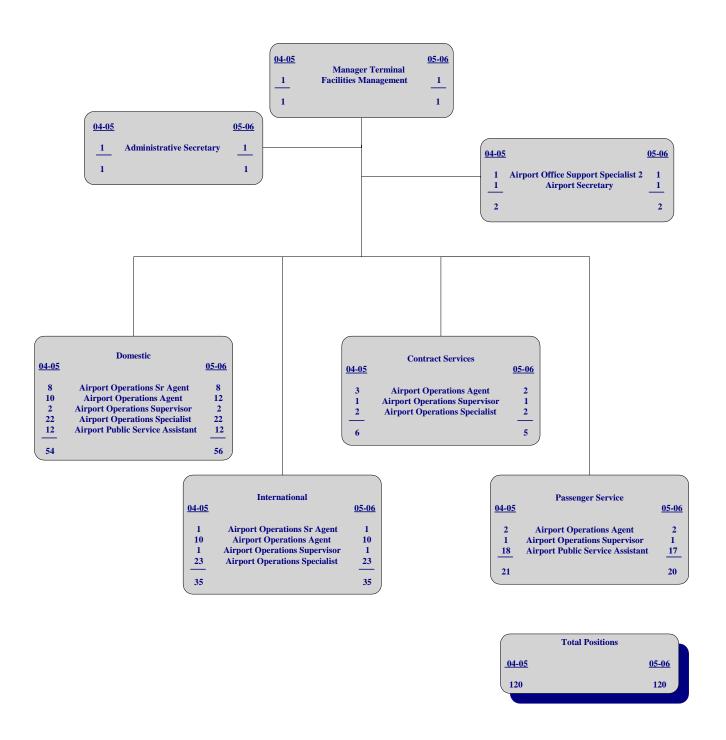
	Adopted Budget FY 2005		Actual FY 2005		Adopted Budget FY 2006	
Salary/Fringes						
Regular	\$	10,131,447	\$	11,122,258	\$	-
Over-time		1,150,000		1,852,146		-
Fringes		2,951,518		3,856,977		-
Total Salary/Fringes	\$	14,232,965	\$	16,831,381	\$	-
Outside Contract Services		21,665		10,751		15,846,446
Travel		51,950		19,874		47,500
Registration Fees		5,500		-		5,500
Capital		25,000		510,860		35,000
Other/Operating		388,170		181,673		359,705
Total	\$	14,725,250	\$	17,554,539	\$	16,294,151

		Adopted		Adopted
occ		Budget	Projection	Budget
Code	Occupational Title	FY 2005	FY 2005	FY 2006
0016	Data Entry Specialist 2	1	1	
0094	Administrative Secretary	1	1	-
0812	Administrative Officer 3	1	1	-
1050	Professional Engineer	1	1	-
4101	Firefighter	78	78	-
4105	Fire Lieutenant	28	28	-
4110	Fire Captain	7	7	-
4111	Chief Fire Officer	6	6	-
4118	Fire Division Chief	1	1	-
4134	Fire Safety Specialist 1	1	1	-
4180	Fire Department Special Assistant 1	1	1	-
5310	Airport Secretary	2	2	-
	Total	128	128	-



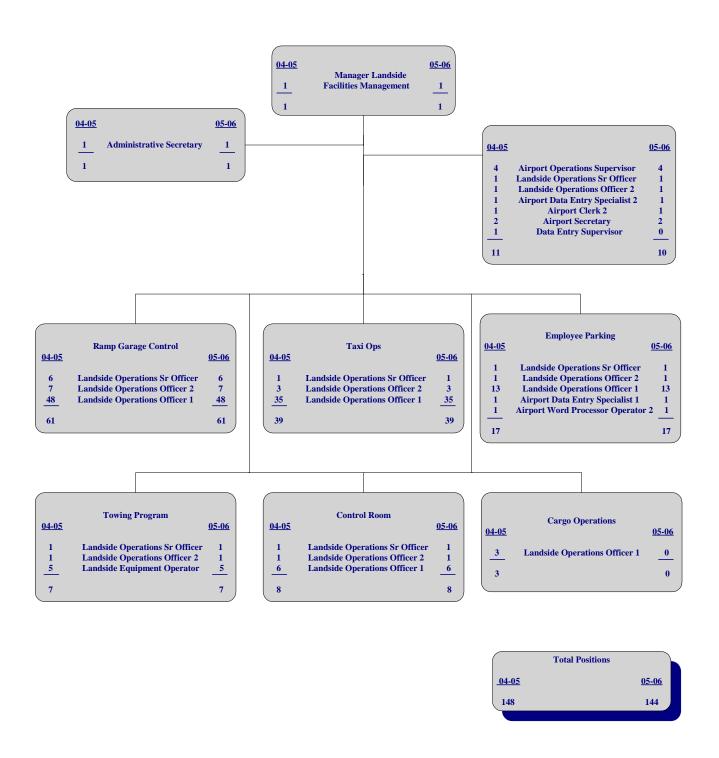
	Adopted Budget FY 2005	Actual FY 2005	Adopted Budget FY 2006
Salary/Fringes	 		
Regular	\$ 6,998,685	\$ 6,633,168	\$ 6,622,143
Over-time	403,662	419,858	403,662
Fringes	2,084,210	2,019,337	2,087,210
Total Salary/Fringes	\$ 9,486,557	\$ 9,072,363	\$ 9,113,015
Outside Contract Services	19,575	7,519	26,235
Travel	7,000	4,577	7,000
Registration Fees	209	495	209
Capital	15,000	20,630	28,000
Other/Operating	41,910	34,637	35,910
Total	\$ 9,570,251	\$ 9,140,221	\$ 9,210,369

осс		Adopted Budget	Projection	Adopted Budget
Code	Occupational Title	FY 2005	FY 2005	FY 2006
0094	Administrative Secretary	1	1	1
0811	Admnistrative Officer 2	1	1	1
0831	Special Projects Administrator 1	1	1	1
5002	Manager Airside Facilities Management	1	1	1
5202	Airport Operations Supervisor	4	4	4
5203	Airport Operations Sr. Agent	19	17	17
5204	Airport Operations Agent	40	44	44
5205	Airport Operations Specialist	53	49	44
5374	Airport Attendant	18	18	18
	Total	138	136	131



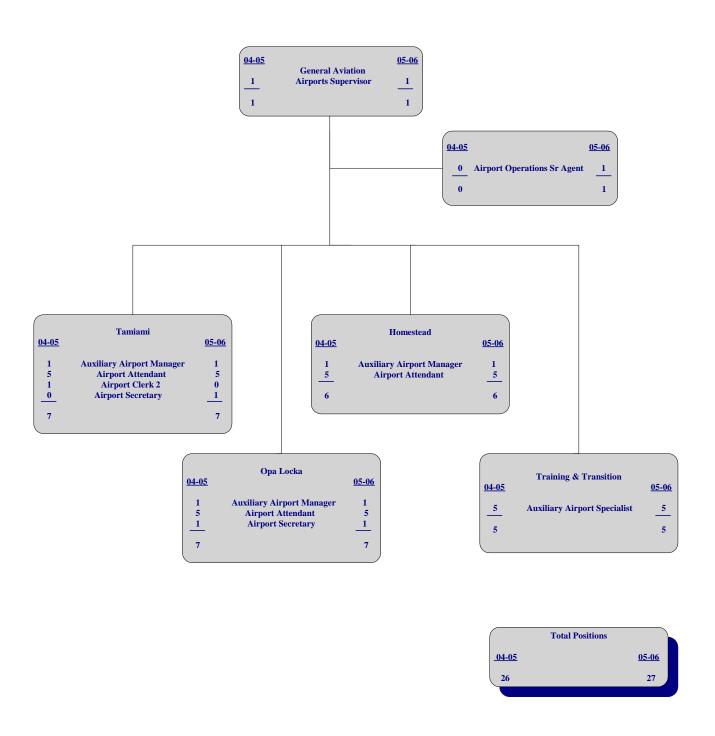
Adopted Budget FY 2005		Actual FY 2005		Adopted Budget FY 2006		
Salary/Fringes						
Regular	\$	5,455,990	\$	5,400,435	\$	5,570,953
Over-time		308,145		119,994		106,895
Fringes		1,542,788		1,594,324		1,783,046
Total Salary/Fringes	\$	7,306,923	\$	7,114,753	\$	7,460,894
Outside Contract Services		850		3,144		1,250
Travel		2,200		390		2,200
Registration Fees		276		1,295		1,300
Capital		-		-		-
Other/Operating		471,322		115,194		515,694
Total	\$	7,781,571	\$	7,234,776	\$	7,981,338

OCC Code	Occupational Title	Adopted Budget FY 2005	Projection FY 2005	Adopted Budget FY 2006
		<u> </u>	T 1 2003	1 1 2000
0094	Administrative Secretary	1	1	1
5006	Manager Terminal Facilities Management	1	1	1
5202	Airport Operations Supervisor	5	5	5
5203	Airport Operations Sr. Agent	9	9	9
5204	Airport Operations Agent	25	26	26
5205	Airport Operations Specialist	47	47	47
5306	Airport Office Support Specialist 2	1	1	1
5310	Airport Secretary	1	1	1
5364	Airport Public Service Assistant	30	29	29
	Total	120	120	120



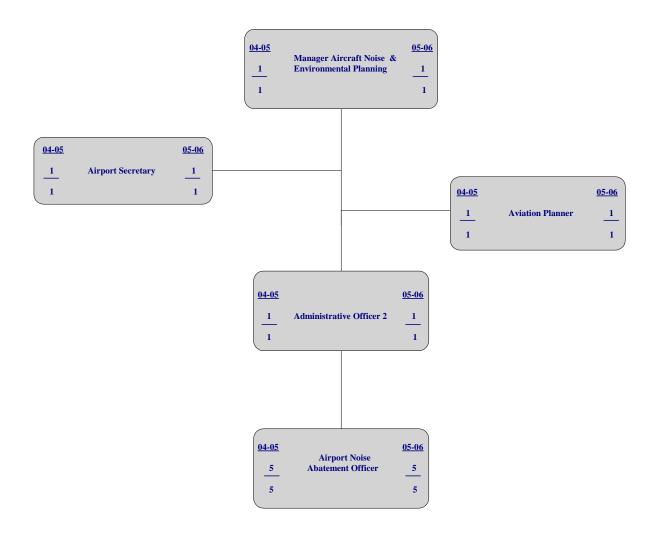
	Adopted Budget FY 2005	Actual FY 2005		Adopted Budget FY 2006
Salary/Fringes				
Regular	\$ 7,155,851	\$ 7,346,020	<i>\$</i>	7,506,337
Over-time	390,673	289,135		147,353
Fringes	1,991,626	2,111,369		2,312,178
Total Salary/Fringes	\$ 9,538,150	\$ 9,746,524	\$	9,965,868
Outside Contract Services	24,080	17,851		23,000
Travel	6,500	3,553		6,000
Registration Fees	1,500	2,175		2,000
Capital	-	-		-
Other/Operating	63,900	52,829		38,400
Total	\$ 9.634.130	\$ 9.822.932	\$	10.035.268

		Adopted		Adopted
OCC		Budget	Projection	Budget
Code	Occupational Title	FY 2005	FY 2005	FY 2006
0018	Data Entry Supervisor	1	1	_
0094	Administrative Secretary	1	1	1
5004	Manager Landside Facilities Management	1	1	1
5202	Airport Operations Supervisor	4	4	4
5303	Airport Clerk 2	1	1	1
5310	Airport Secretary	2	2	2
5313	Airport Word Processing Operator 2	1	1	1
5345	Airport Data Entry Specialist 1	1	1	1
5346	Airport Data Entry Specialist 2	1	1	1
5386	Landside Operations Officer 1	105	105	102
5388	Landside Operations Officer 2	14	14	14
5389	Landside Operations Sr. Officer	11	11	11
5425	Landside Equipment Operator	5	5	5
	Total	148	148	144



	Adopted Budget FY 2005	Actual FY 2005	Adopted Budget FY 2006
Salary/Fringes			
Regular	\$ 1,178,355	\$ 1,385,626	\$ 1,309,317
Over-time	54,200	78,573	69,300
Fringes	338,223	400,368	425,694
Total Salary/Fringes	\$ 1,570,778	\$ 1,864,567	\$ 1,804,311
Outside Contract Services	201,517	174,879	186,255
Utilities	227,000	282,023	212,050
Travel	2,800	1,429	5,000
Registration	1,000	474	600
Capital	15,400	13,777	1,500
Other/Operating	113,375	164,440	98,210
Total	\$ 2.131.870	\$ 2,501,589	\$ 2,307,926

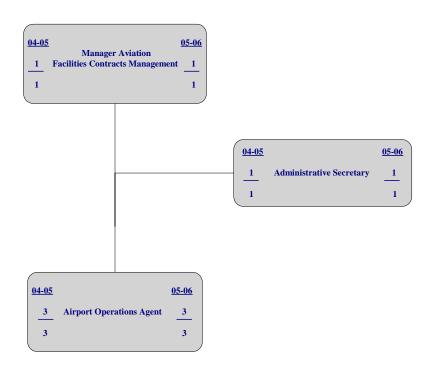
occ		Adopted Budget	Projection	Adopted Budget
Code	Occupational Title	FY 2005	FY 2005	FY 2006
5203	Airport Operations Sr Agent	-	-	1
5216	Auxiliary Airport Manager	3	3	3
5218	General Aviation Airports Supervisor	1	1	1
5303	Airport Clerk 2	1	-	-
5310	Airport Secretary	1	2	2
5372	Auxiliary Airport Specialist	5	5	5
5374	Airport Attendant	15	15	15
	Total	26	26	27





	Adopted Budget FY 2005	Actual FY 2005	Adopted Budget FY 2006
Salary/Fringes			
Regular	\$ 441,078	\$ 465,548	\$ 478,164
Over-time	10,000	8,706	10,000
Fringes	119,964	126,618	142,557
Total Salary/Fringes	\$ 571,042	\$ 600,872	\$ 630,721
Outside Contract Services	514,000	306,191	465,844
Travel	8,000	1,091	8,000
Registration	2,200	250	3,000
Capital	60,000	100,596	25,000
Other/Operating	17,000	21,317	16,550
Total	\$ 1,172,242	\$ 1,030,317	\$ 1,149,115

		Adopted		Adopted
OCC		Budget	Projection	Budget
Code	Occupational Title	FY 2005	FY 2005	FY 2006
0811	Administrative Officer 2	1	1	1
5095	Chief Aviation Noise Abatement	1	1	1
5253	Airport Noise Abatement Officer	5	5	5
5284	Aviation Planner	1	1	1
5310	Airport Secretary	1	1	1
	Total	9	9	9

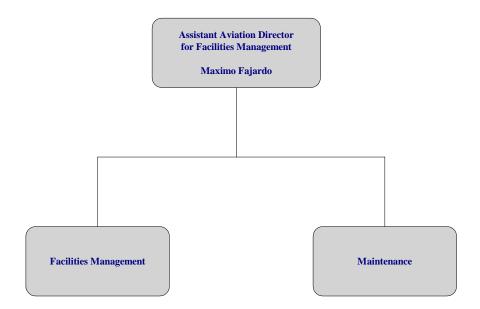


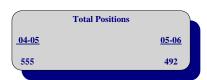


	Adopted Budget FY 2005	Actual FY 2005	Adopted Budget FY 2006
Salary/Fringes			
Regular	\$ 321,782	\$ 302,980	\$ 305,020
Over-time	3,000	7,411	3,000
Fringes	75,068	78,317	84,441
Total Salary/Fringes	\$ 399,850	\$ 388,708	\$ 392,461
Outside Contract Services	-	-	-
Travel	1,450	860	1,450
Registration	250	339	250
Capital	-	-	-
Other/Operating	2,150	483	1,700
Total	\$ 403,700	\$ 390,390	\$ 395,861

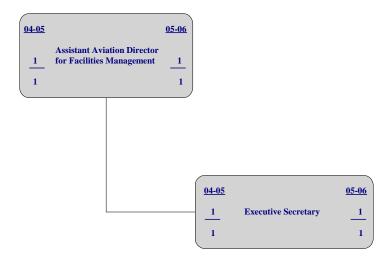
Facilities Contracts Management

OCC Code	Occupational Title	Adopted Budget FY 2005	Projection FY 2005	Adopted Budget FY 2006
0094	Administrative Secretary	1	1	1
5120	Manager Aviation Facilities Contracts Management	1	1	1
5204	Airport Operations Agent	3	3	3
	Total	5	5	5





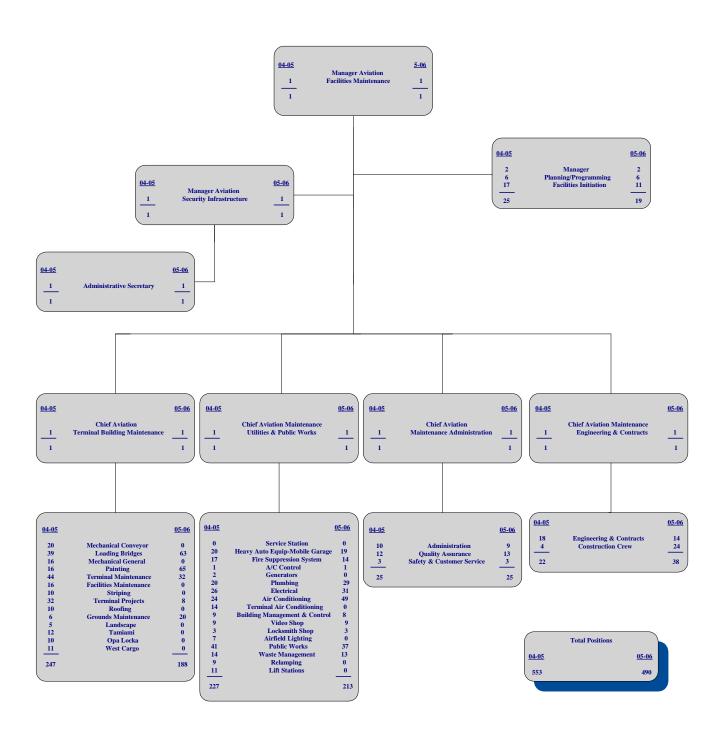
	Actual FY 2003		Adopted Budget FY 2004		Proposed Budget FY 2005	
Salary/Fringes						
Regular	\$	25,117,518	<i>\$</i>	23,355,741	\$ 24,652,111	
Over-time		888,100		2,095,603	577,262	
Fringes		6,898,658		6,962,529	7,631,013	
Total Salary/Fringes	\$	32,904,276	\$	32,413,873	\$ 32,860,386	
Outside Contract Services		12,064,739		14,042,712	18,648,729	
Consulting Engineer		900,000		860,301	769,301	
Outside Maint Elevator - Otis		325,000		303,910	401,020	
Outside Maint Elevator - Thyssen		145,000		520,171	948,464	
Outside Maint Elevator - Montgomery		2,760,000		1,978,124	2,680,687	
Construction Repair Maintenance		50,000		35,044	5,000	
Cont Asst Assum Electrical		39,755		60,112	100,000	
Cont Asst Assum Air Conditioning		110,000		125,289	100,000	
Cont Asst Non-Assum Air Conditioning		495,139		1,326,827	950,000	
Utilities		1,575,000		1,554,397	1,475,000	
Travel		25,050		3,507	15,500	
Registration Fees		6,479		2,074	3,000	
Capital		385,700		127,594	-	
Other/Operating		4,470,224		5,499,485	4,085,714	
Total	\$	56,256,362	\$	58,853,420	\$ 63,042,801	
Positions		555		451	492	





	Adopted Budget FY 2005		Actual FY 2005	Adopted Budget FY 2006
Salary/Fringes				
Regular	\$ 195,302	<i>\$</i>	184,874	\$ 226,906
Over-time	-		-	-
Fringes	48,826		46,219	45,405
Total Salary/Fringes	\$ 244,128	\$	231,093	\$ 272,311
Outside Contract Services	-		-	-
Travel	8,800		-	8,000
Registration Fees	500		-	-
Capital	-		-	-
Other/Operating	-		-	-
Total	\$ 253.428	\$	231.093	\$ 280.311

		Adopted		Adopted
occ		Budget	Projection	Budget
Code	Occupational Title	FY 2005	FY 2005	FY 2006
0095	Executive Secretary	1	1	1
5187	Assistant Aviation Director Facilities Management	1	1	1
	Total	2	2	2

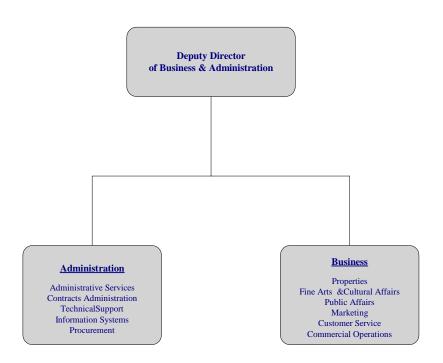


	Adopted Budget FY 2005		Actual FY 2005		Adopted Budget FY 2006	
Salary/Fringes						
Regular	\$	24,922,216	\$ 23,170,867	\$	24,425,205	
Over-time		888,100	2,095,603		577,262	
Fringes		6,849,832	6,916,310		7,585,608	
Total Salary/Fringes	\$	32,660,148	\$ 32,182,780	\$	32,588,075	
Outside Contract Services		12,064,739	14,042,712		18,648,729	
Consulting Engineer		900,000	860,301		769,301	
Outside Maint Elevator - Otis		325,000	303,910		401,020	
Outside Maint Elevator - Thyssen		145,000	520,171		948,464	
Outside Maint Elevator - Montgomery		2,760,000	1,978,124		2,680,687	
Construction Repair Maintenance		50,000	35,044		5,000	
Cont Asst Assum Electrical		39,755	60,112		100,000	
Cont Asst Assum Air Conditioning		110,000	125,289		100,000	
Cont Asst Non-Assum Air Conditioning		495,139	1,326,827		950,000	
Utilities		1,575,000	1,554,397		1,475,000	
Travel		16,250	3,507		7,500	
Registration Fees		5,979	2,074		3,000	
Capital		385,700	127,594		-	
Other/Operating		4,470,224	 5,499,485		4,085,714	
Total	\$	56,002,934	\$ 58,622,327	\$	62,762,490	

O013   Clerk 4	OCC Code	Occupational Title	Adopted Budget FY 2005	Projection FY 2005	Adopted Budget FY 2006
0094         Administrative Secretary         2         2         2           0810         Administrative Officer 1         2         2         2           0811         Administrative Officer 2         3         3         3           0812         Administrative Officer 3         1         1         1         1           0831         Special Projects Administrator 1         1         1         1         1           0876         Contracts Compliance Specialist 1         1         1         1         1           0877         Contracts Compliance Specialist 2         -         -         -         -         1           1020         Engineer 1         2 <t< td=""><td>0012</td><td>Clerk 3</td><td>6</td><td>6</td><td>7</td></t<>	0012	Clerk 3	6	6	7
0810         Administrative Officer 1         2         2         2           0811         Administrative Officer 2         3         3         3           0812         Administrative Officer 3         1         1         1           0831         Special Projects Administrator 1         1         1         1           0876         Contracts Compliance Specialist 1         1         1         1           0877         Contracts Compliance Specialist 2         -         -         -         -           1020         Engineer 1         2         2         2         2         2           1022         Engineer 3         3	0013	Clerk 4	2	2	2
0811         Administrative Officer 2         3         3         3           0812         Administrative Officer 3         1         1         1           0831         Special Projects Administrator 1         1         1         1           0876         Contracts Compliance Specialist 1         1         1         1           0877         Contracts Compliance Specialist 2         -         -         -         -           1020         Engineer 1         2         2         2         2           1022         Engineer 3         2         2         2         2         2         2         2         2         2         2         2         2         2         1	0094	Administrative Secretary	2	2	2
0812         Administrative Officer 3         1         1         1           0831         Special Projects Administrator 1         1         1         1           0876         Contracts Compliance Specialist 1         1         1         1           0877         Contracts Compliance Specialist 2         -         -         -         1           1020         Engineer 1         2         2         2         2         2         2           1022         Engineer 3         3         3         3         3         3         3         3         3         3         10         2	0810		2	2	2
0831         Special Projects Administrator 1         1         1         1           0876         Contracts Compliance Specialist 1         1         1         1           0877         Contracts Compliance Specialist 2         -         -         -         -           1020         Engineer 1         2         2         2         2           1022         Engineer 3         3         3         3         2           1023         Engineer 4         2         2         2         2         2           1034         Architect 3         1         1         1         1         1           1050         Professional Engineer         1         1         1         1         1           5062         Chief AviationMaintenance Administration         1         1         1         1         1           5065         Chief AviationMaintenance Engineering & Contracts         1         1         1         1         1           5066         Chief Aviation Maintenance Utilities & Public Works         1         1         1         1         1           5070         Deputy Chief Aviation Maintenance Utilities & Public Works         1         1         1         1	0811	Administrative Officer 2	3	3	3
0876         Contracts Compliance Specialist 1         1         1         1           0877         Contracts Compliance Specialist 2         -         -         -           1020         Engineer 1         2         2         2           1022         Engineer 3         3         3         3           1023         Engineer 4         2         2         2           1034         Architect 3         1         1         1           1035         Architect 4         1         1         1           1050         Professional Engineer         1         1         1           5062         Chief AviationMaintenance Administration         1         1         1           5062         Chief AviationMaintenance Engineering & Contracts         1         1         1           5065         Chief Aviation Maintenance Utilities & Public Works         1         1         1           5070         Deputy Chief Aviation Maintenance Utilities/Public Works         1         1         1           5071         Chief Aviation Terminal Building Maintenance         1         1         1           5071         Chief Aviation Maintenance Suffliding Maintenance         1         1         1	0812	Administrative Officer 3	1	1	1
Contracts Compliance Specialist 2	0831	Special Projects Administrator 1	1	1	1
1020   Engineer 1	0876	Contracts Compliance Specialist 1	1	1	1
1022   Engineer 3   3   3   3   3   1023   Engineer 4   2   2   2   2   2   2   2   2   2	0877	Contracts Compliance Specialist 2	-	-	1
1023   Engineer 4	1020	Engineer 1	2	2	2
1034         Architect 3         1         1         1           1035         Architect 4         1         1         1           1050         Professional Engineer         1         1         1           5062         Chief AviationMaintenance Administration         1         1         1           5066         Chief AviationMaintenance Engineering & Contracts         1         1         1           5069         Chief Aviation Maintenance Utilities & Public Works         1         1         1           5070         Deputy Chief Aviation Maintenance Utilities/Public Works         1         1         1           5071         Chief Aviation Terminal Building Maintenance         1         1         1           5093         Manager Aviation Facilities Initiation         -         -         -           5130         Deputy Chief Facilities & Grounds Maintenance         1         1         1           5150         Chief Aviation Maint Plan, Proj Dev & Prog Mngmt         1         1         1           5154         Manager Aviation Facilities Maintenance         1         1         1           5159         Manager Aviation Facilities Maintenance         1         1         1           5227         A	1022	Engineer 3	3	3	2
1035         Architect 4         1         1         1           1050         Professional Engineer         1         1         1           5062         Chief AviationMaintenance Administration         1         1         1           5066         Chief AviationMaintenance Engineering & Contracts         1         1         1           5069         Chief Aviation Maintenance Utilities & Public Works         1         1         1           5070         Deputy Chief Aviation Maintenance Utilities/Public Works         1         1         1           5071         Chief Aviation Terminal Building Maintenance         1         1         1           5093         Manager Aviation Facilities Initiation         -         -         -         1           5130         Deputy Chief Facilities & Grounds Maintenance         1         1         1         1           5130         Deputy Chief Facilities & Grounds Maintenance         1         1         1         1           5150         Chief Aviation Maint Plan, Proj Dev & Prog Mngmt         1         1         1         1           5154         Manager Aviation Security Infrastructure         1         1         1         1           5159         Manager Aviation Facilitie	1023	Engineer 4	2	2	2
1050 Professional Engineer  5062 Chief AviationMaintenance Administration  1 1 1  5066 Chief AviationMaintenance Engineering & Contracts  1 1 1  5069 Chief Aviation Maintenance Utilities & Public Works  1 1 1  5070 Deputy Chief Aviation Maintenance Utilities/Public Works  1 1 1  5071 Chief Aviation Terminal Building Maintenance  1 1 1  5093 Manager Aviation Facilities Initiation  5093 Manager Aviation Facilities & Grounds Maintenance  1 1 1  5150 Chief Aviation Maint Plan, Proj Dev & Prog Mngmt  5150 Chief Aviation Maint Plan, Proj Dev & Prog Mngmt  5154 Manager Aviation Security Infrastructure  1 1 1  5159 Manager Aviation Facilities Maintenance  1 1 1  5159 Manager Aviation Facilities Maintenance  1 1 1  5227 Aviation Maintenance Safety & Training Administrator  5226 Airport Service Equipment Maintenance Supervisor  1526 Airport Loading Bridges Maintenance Supervisor  1526 Airport Loading Bridges Maintenance Supervisor  1527 Airport Loading Bridges Maintenance Supervisor  171 171 160	1034	Architect 3	1	1	1
5062Chief AviationMaintenance Administration115066Chief AviationMaintenance Engineering & Contracts115069Chief Aviation Maintenance Utilities & Public Works115070Deputy Chief Aviation Maintenance Utilities/Public Works115071Chief Aviation Terminal Building Maintenance115093Manager Aviation Facilities Initiation5130Deputy Chief Facilities & Grounds Maintenance115150Chief Aviation Maint Plan, Proj Dev & Prog Mngmt115154Manager Aviation Security Infrastructure115159Manager Aviation Facilities Maintenance115227Aviation Maintenance Safety & Training Administrator115256Airport Service Equipment Maintenance Supervisor115262Airport Maintenance Supervisor15155263Airport Maintenance Supervisor15155264Airport Loading Bridges Maintenance Supervisor 1115265Airport Loading Bridges Maintenance Supervisor 2115268Airport Loading Bridges Maintenance Supervisor 2115272Airport Facilities Superintendent1717	1035	Architect 4	1	1	1
5066Chief AviationMaintenance Engineering & Contracts115069Chief Aviation Maintenance Utilities & Public Works115070Deputy Chief Aviation Maintenance Utilities/Public Works115071Chief Aviation Terminal Building Maintenance115093Manager Aviation Facilities Initiation5130Deputy Chief Facilities & Grounds Maintenance115150Chief Aviation Maint Plan, Proj Dev & Prog Mngmt115154Manager Aviation Security Infrastructure115159Manager Aviation Facilities Maintenance115227Aviation Maintenance Safety & Training Administrator115256Airport Service Equipment Maintenance Supervisor115262Airport Maintenance Supervisor15155263Airport Maintenance Services Superintendent115266Airport Loading Bridges Maintenance Supervisor 1115268Airport Loading Bridges Maintenance Supervisor 2115272Airport Facilities Superintendent1717	1050	Professional Engineer	1	1	1
5069Chief Aviation Maintenance Utilities & Public Works115070Deputy Chief Aviation Maintenance Utilities/Public Works115071Chief Aviation Terminal Building Maintenance115093Manager Aviation Facilities Initiation5130Deputy Chief Facilities & Grounds Maintenance115150Chief Aviation Maint Plan, Proj Dev & Prog Mngmt115154Manager Aviation Security Infrastructure115159Manager Aviation Facilities Maintenance115227Aviation Maintenance Safety & Training Administrator115256Airport Service Equipment Maintenance Supervisor115262Airport Maintenance Supervisor15155263Airport Maintenance Services Superintendent115266Airport Loading Bridges Maintenance Supervisor 1115268Airport Loading Bridges Maintenance Supervisor 2115272Airport Facilities Superintendent1717	5062	Chief AviationMaintenance Administration	1	1	1
5070Deputy Chief Aviation Maintenance Utilities/Public Works115071Chief Aviation Terminal Building Maintenance115093Manager Aviation Facilities Initiation5130Deputy Chief Facilities & Grounds Maintenance115150Chief Aviation Maint Plan, Proj Dev & Prog Mngmt115154Manager Aviation Security Infrastructure115159Manager Aviation Facilities Maintenance115227Aviation Maintenance Safety & Training Administrator115256Airport Service Equipment Maintenance Supervisor115262Airport Maintenance Supervisor15155263Airport Maintenance Services Superintendent115267Airport Loading Bridges Maintenance Supervisor 1115268Airport Loading Bridges Maintenance Supervisor 2115272Airport Facilities Superintendent1717	5066	Chief AviationMaintenance Engineering & Contracts	1	1	1
5071Chief Aviation Terminal Building Maintenance115093Manager Aviation Facilities Initiation5130Deputy Chief Facilities & Grounds Maintenance115150Chief Aviation Maint Plan, Proj Dev & Prog Mngmt115154Manager Aviation Security Infrastructure115159Manager Aviation Facilities Maintenance115227Aviation Maintenance Safety & Training Administrator115256Airport Service Equipment Maintenance Supervisor115262Airport Maintenance Supervisor15155263Airport Maintenance Services Superintendent115264Airport Loading Bridges Maintenance Supervisor 1115265Airport Loading Bridges Maintenance Supervisor 2115268Airport Loading Bridges Maintenance Supervisor 2115272Airport Facilities Superintendent1717	5069	Chief Aviation Maintenance Utilities & Public Works	1	1	1
5093Manager Aviation Facilities Initiation15130Deputy Chief Facilities & Grounds Maintenance1115150Chief Aviation Maint Plan, Proj Dev & Prog Mngmt1115154Manager Aviation Security Infrastructure1115159Manager Aviation Facilities Maintenance1115227Aviation Maintenance Safety & Training Administrator1115256Airport Service Equipment Maintenance Supervisor1115262Airport Maintenance Supervisor1515135263Airport Maintenance Services Superintendent1115267Airport Loading Bridges Maintenance Supervisor 11115268Airport Loading Bridges Maintenance Supervisor 21115272Airport Facilities Superintendent171716	5070	Deputy Chief Aviation Maintenance Utilities/Public Works	1	1	1
5130Deputy Chief Facilities & Grounds Maintenance115150Chief Aviation Maint Plan, Proj Dev & Prog Mngmt115154Manager Aviation Security Infrastructure115159Manager Aviation Facilities Maintenance115127Aviation Maintenance Safety & Training Administrator115256Airport Service Equipment Maintenance Supervisor115262Airport Maintenance Supervisor15155263Airport Maintenance Services Superintendent115267Airport Loading Bridges Maintenance Supervisor 1115268Airport Loading Bridges Maintenance Supervisor 2115272Airport Facilities Superintendent1717	5071	Chief Aviation Terminal Building Maintenance	1	1	1
5150Chief Aviation Maint Plan, Proj Dev & Prog Mngmt115154Manager Aviation Security Infrastructure115159Manager Aviation Facilities Maintenance115159Manager Aviation Facilities Maintenance115227Aviation Maintenance Safety & Training Administrator115256Airport Service Equipment Maintenance Supervisor115262Airport Maintenance Supervisor15155263Airport Maintenance Services Superintendent115267Airport Loading Bridges Maintenance Supervisor 1115268Airport Loading Bridges Maintenance Supervisor 2115272Airport Facilities Superintendent1717	5093	Manager Aviation Facilities Initiation	-	-	1
5154Manager Aviation Security Infrastructure115159Manager Aviation Facilities Maintenance115227Aviation Maintenance Safety & Training Administrator115256Airport Service Equipment Maintenance Supervisor115262Airport Maintenance Supervisor15155263Airport Maintenance Services Superintendent115267Airport Loading Bridges Maintenance Supervisor 1115268Airport Loading Bridges Maintenance Supervisor 2115272Airport Facilities Superintendent1717	5130	Deputy Chief Facilities & Grounds Maintenance	1	1	1
5159Manager Aviation Facilities Maintenance115227Aviation Maintenance Safety & Training Administrator115256Airport Service Equipment Maintenance Supervisor115262Airport Maintenance Supervisor15155263Airport Maintenance Services Superintendent115267Airport Loading Bridges Maintenance Supervisor 1115268Airport Loading Bridges Maintenance Supervisor 2115272Airport Facilities Superintendent1717	5150	Chief Aviation Maint Plan, Proj Dev & Prog Mngmt	1	1	1
5227Aviation Maintenance Safety & Training Administrator115256Airport Service Equipment Maintenance Supervisor115262Airport Maintenance Supervisor15155263Airport Maintenance Services Superintendent115267Airport Loading Bridges Maintenance Supervisor 1115268Airport Loading Bridges Maintenance Supervisor 2115272Airport Facilities Superintendent1717	5154	Manager Aviation Security Infrastructure	1	1	-
5256Airport Service Equipment Maintenance Supervisor1115262Airport Maintenance Supervisor1515135263Airport Maintenance Services Superintendent1115267Airport Loading Bridges Maintenance Supervisor 11115268Airport Loading Bridges Maintenance Supervisor 21115272Airport Facilities Superintendent171716	5159	Manager Aviation Facilities Maintenance	1	1	1
5262Airport Maintenance Supervisor15155263Airport Maintenance Services Superintendent115267Airport Loading Bridges Maintenance Supervisor 1115268Airport Loading Bridges Maintenance Supervisor 2115272Airport Facilities Superintendent1717	5227	Aviation Maintenance Safety & Training Administrator	1	1	1
5263Airport Maintenance Services Superintendent115267Airport Loading Bridges Maintenance Supervisor 1115268Airport Loading Bridges Maintenance Supervisor 2115272Airport Facilities Superintendent1717	5256	Airport Service Equipment Maintenance Supervisor	1	1	1
5267Airport Loading Bridges Maintenance Supervisor 11115268Airport Loading Bridges Maintenance Supervisor 21115272Airport Facilities Superintendent171716	5262	Airport Maintenance Supervisor	15	15	13
5268 Airport Loading Bridges Maintenance Supervisor 2 1 1 1 1 5272 Airport Facilities Superintendent 17 17 16	5263	Airport Maintenance Services Superintendent	1	1	1
5272 Airport Facilities Superintendent 17 17 16	5267	Airport Loading Bridges Maintenance Supervisor 1	1	1	1
	5268	Airport Loading Bridges Maintenance Supervisor 2	1	1	1
5274 Airport Lighting Supervisor 1 1	5272	Airport Facilities Superintendent	17	17	16
	5274	Airport Lighting Supervisor	1	1	1

OCC Code	Occupational Title	Adopted Budget FY 2005	Projection FY 2005	Adopted Budget FY 2006
5275	Airport BMS Operator	5	5	5
5276	Airport Fire Suppression Systems Supervisor	1	1	1
5306	Airport Office Support Specialist 2	9	9	4
5310	Airport Secretary	5	5	5
5313	Airport Word Processing Operator 2	1	1	1
5318	Airport Inventory Clerk	2	2	2
5339	Airport Accountant 1	1	1	-
5343	Airport Driver Messenger	2	2	2
5357	Airport Computer Operations Support Clerk 2	1	1	1
5402	Airport Semi-Skilled Laborer	43	43	31
5403	Airport Maintenance Repairer	39	39	41
5404	Airport Maintenance Mechanic	78	78	67
5405	Airport Heavy Truck Tire Repairer	1	1	1
5406	Airport Service Equipment Maintenance Mechanic	11	11	12
5415	Airport Auto Service Helper	1	1	1
5416	Airport Automotive Mechanic	5	5	4
5417	Airport Motorctycle Mechanic	1	1	1
5418	Airport Heavy Duty Truck Mechanic	6	6	8
5419	Airport Construction Equipment Mechanic	2	2	-
5420	Airport Waste Plant Electrician	2	2	2
5427	Airport Automotive Equipment Operator 1	11	11	9
5428	Airport Automotive Equipment Operator 2	26	26	21
5429	Airport Automotive Equipment Operator 3	6	6	6
5438	Airport Carpenter/Roofer	5	5	1
5440	Airport Tree Trimmer	2	2	1
5442	Airport Carpenter	10	10	10
5444	Airport Electrician	19	19	17
5446	Airport Locksmith	3	3	3
5448	Airport Painter	30	30	28
5450	Airport Machinist	2	2	2
5452	Airport Plumber	14	14	16
5454	Airport Mason	2	2	2
5456	Airport Refrigeration/Air Conditioning Mechanic	20	20	20

		Adopted		Adopted
OCC		Budget	Projection	Budget
Code	Occupational Title	FY 2005	FY 2005	FY 2006
5458	Airport Sign Painter	1	1	2
5460	Airport Welder	4	4	3
5462	Airport Waste Plant Operator	5	5	5
5464	Airport Hydraulics Mechanic	19	19	14
5468	Airport Lighting Technician	6	6	5
5472	Airport Electronic Electrical Equipment Technician 1	22	22	20
5474	Airport Electronic Electrical Equipment Technician 2	4	4	4
5479	Airport Fire Suppression Systems Technician	14	14	12
6044	Sprayer	2	2	2
6130	Fleet Management Assistant Facility Supervisor	1	1	1
6435	Building Management Systems Supervisor	1	1	-
6452	Construction Cost Estimator 1	1	1	1
6466	Technical Services Planner/Scheduler	6	6	6
6474	Elevator Contract Specialist	1	1	1
6512	Electrician Supervisor	2	2	-
6518	Painter Supervisor	3	3	2
6528	Plumbing Supervisor	1	1	1
6533	Refrigeration/Air Conditioning Mechanic Supervisor	2	2	2
6574	Electronic-Electrical Equipment Supervisor	1	1	1
6610	Construction Manager 1	4	4	2
6611	Construction Manager 2	2	2	2
6612	Construction Manager 3	2	2	1
7358	Landscape Architect 2	1	1	1
7359	Landscape Architect 3	2	2	2
7362	Landscape Supervisor 1	4	4	2
7363	Landscape Supervisor 2	1	1	-
	Total	553	553	490



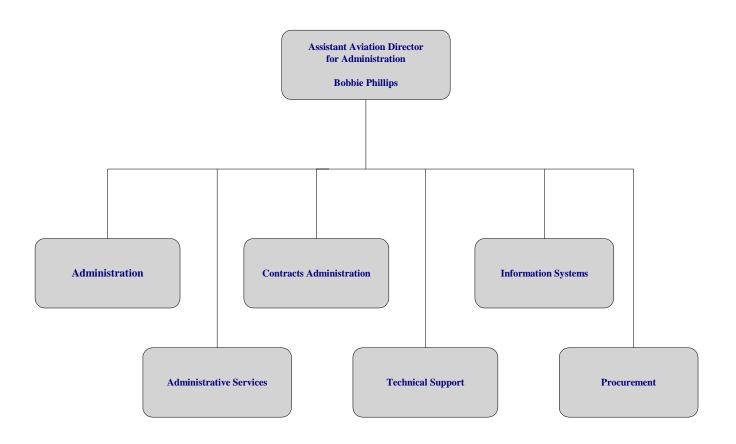


#### Miami-Dade Aviation Department

#### BUSINESS & ADMINISTRATION GROUP

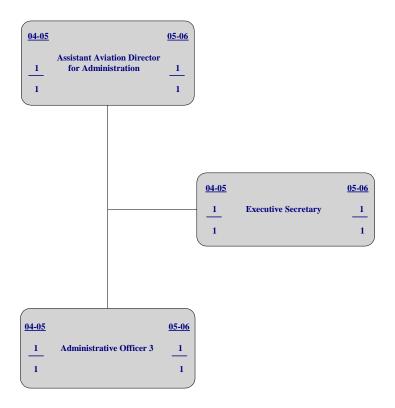
Manages the departments support service functions; provides training & staff development; provides signage & GIS services; coordinates & manages centralized purchasing process with the Dept of Procurement Mngmt & Aviation Warehouses; develops public relations strategies; plans & implements promotional programs; manages relationship with local, state & federal agencies; plans & coordinates route developments & route maintenance; develops, administers, & monitors lease agreements & development of revenues for MIA & GAA; & plans & recommends future business & economic development


	Actual FY 2005		Adopted Budget FY 2005		Adopted Budget FY 2006	
Salary/Fringes						
Regular	\$	13,956,890	\$	14,460,902	\$	15,230,852
Over-time		96,750		180,785		109,450
Fringes		4,690,538		5,417,487		6,103,832
Total Salary/Fringes	\$	18,744,178	\$	20,059,174	\$	21,444,134
Outside Contract Services		13,647,743		6,707,866		8,871,024
Motor Vehicle Liability		600,000		559,724		660,000
Fire/Property Insurance		10,000,000		10,727,810		7,000,000
Airport Public Liability		2,200,000		1,585,440		2,200,000
Fidelity Bond Premium Insurance		-		850		1,000
Deductible Claims Liability		400,000		293,072		600,000
GSA Charges - Records Storage		70,500		-		_
Temporary Help		500,000		290,849		250,000
Management Consulting Services		500,000		490,542		600,000
General Publicity Advertisement		100,000		30,664		70,000
Travel		153,785		84,847		171,640
Registration Fees		24,077		21,518		37,905
Capital		2,500		210,189		750
Other/Operating		2,652,251		1,553,533		1,585,076
Total	\$	49,595,034	\$	42,616,078	\$	43,491,529
Positions		257		231		252





		Actual FY 2005	Adopted Budget FY 2005	Adopted Budget FY 2006
Salary/Fringes				
Regular	<i>\$</i>	9,342,124	\$ 10,073,149	\$ 10,568,552
Over-time		81,500	136,063	94,200
Fringes		3,541,987	4,284,394	4,815,108
Total Salary/Fringes	\$	12,965,611	\$ 14,493,606	\$ 15,477,860
Outside Contract Services		10,839,223	5,180,676	7,265,324
Motor Vehicle Liability		600,000	559,724	660,000
Fire/Property Insurance		10,000,000	10,727,810	7,000,000
Airport Public Liability		2,200,000	1,585,440	2,200,000
Fidelity Bond Premium Insurance		-	850	1,000
Deductible Claims Liability		400,000	293,072	600,000
GSA Charges - Records Storage		70,500	· -	-
Temporary Help		500,000	290,849	250,000
Travel		48,100	22,862	38,600
Registration Fees		18,142	14,795	13,800
Capital		2,500	209,806	750
Other/Operating		2,500,081	1,489,575	1,459,636
Total	\$	40,144,157	\$ 34,869,065	\$ 34,966,970
Positions		173	158	176

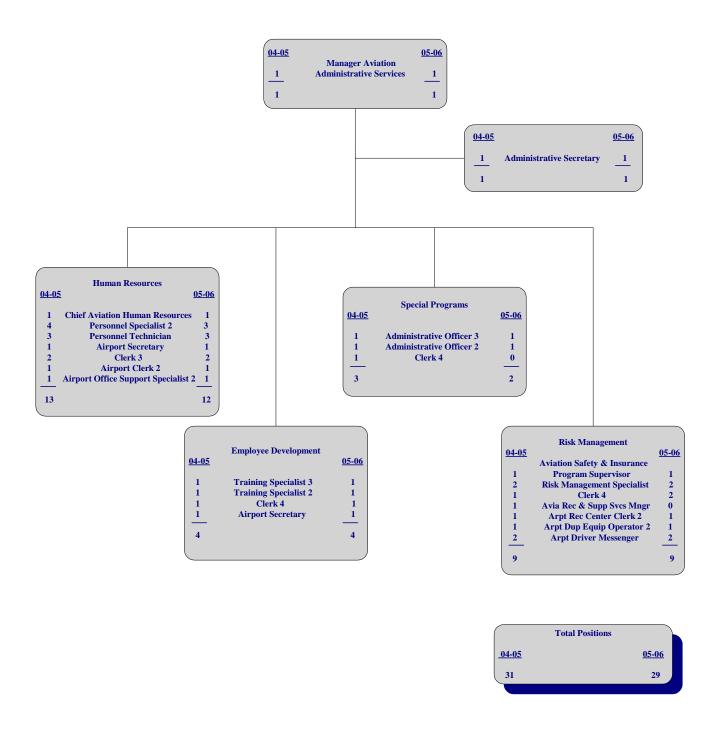




	Adopted Budget FY 2005		Actual FY 2005		Adopted Budget FY 2006
Salary/Fringes	_		_		
Regular	\$ 268,154	<i>\$</i>	291,553	<i>\$</i>	277,208
Over-time	-		-		-
Fringes	67,039		72,888		59,446
Total Salary/Fringes	\$ 335,193	\$	364,441	\$	336,654
Outside Contract Services	-		-		-
Travel	8,800		-		8,000
Registration Fees	500		-		-
Capital	-		-		-
Other/Operating	-		-		-
Total	\$ 344,493	\$	364,441	\$	344,654

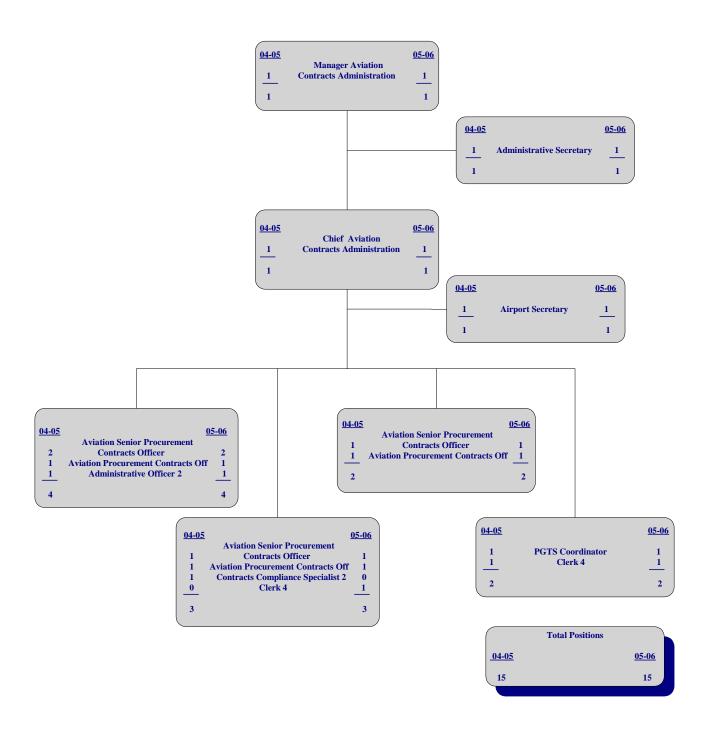
Administration

OCC Code	Occupational Title	Adopted Budget FY 2005	Projection FY 2005	Adopted Budget FY 2006
0095	Executive Secretary	1	1	1
0812	Administrative Officer 3	1	1	1
5184	Assistant Aviation Director Administration	1	1	1
	Total	3	3	3



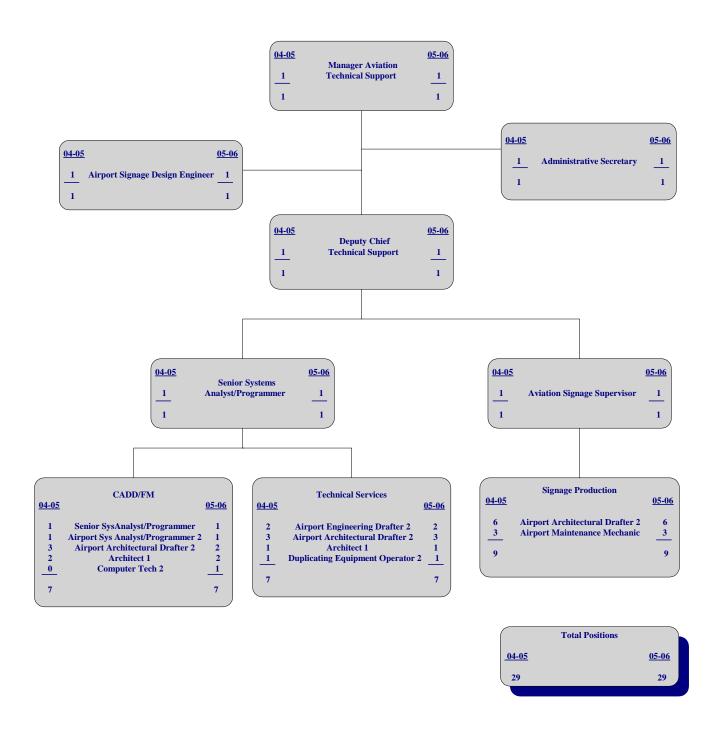
	Adopted Budget FY 2005		Actual FY 2005		Adopted Budget FY 2006	
Salary/Fringes						
Regular	\$ 1,588,483	<i>\$</i>	1,604,361	\$	1,637,787	
Over-time	1,000		2,632		4,000	
Fringes	1,645,998		1,974,256		2,324,309	
Total Salary/Fringes	\$ 3,235,481	\$	3,581,249	\$	3,966,096	
Outside Contract Services	222,370		430,874		160,900	
Motor Vehicle Liability	600,000		559,724		660,000	
Fire/Property Insurance	10,000,000		10,727,810		7,000,000	
Airport Public Liability	2,200,000		1,585,440		2,200,000	
Fidelity Bond Premium Insurance	-		850		1,000	
Deductible Claims Liability	400,000		293,072		600,000	
GSA Charges - Records Storage	70,500		-		-	
Temporary Help	500,000		290,849		250,000	
Travel	16,900		2,145		17,800	
Registration Fees	11,700		2,042		12,700	
Capital	2,500		-		750	
Other/Operating	357,785		216,597		254,570	
Total	\$ 17.617.236	\$	17.690.652	\$	15.123.816	

осс		Adopted Budget	Projection	Adopted Budget
Code	Occupational Title	FY 2005	FY 2005	FY 2006
0012	Clerk 3	2	2	2
0013	Clerk 4	3	3	3
0094	Administrative Secretary	1	1	1
0402	Personnel Technician	3	3	3
0412	Personnel Specialist 2	4	4	3
0422	Training Specialist 2	1	1	1
0424	Training Specialist 3	1	1	1
0811	Administrative Officer 2	1	1	1
0812	Administrative Officer 3	1	1	1
1973	Risk Management Specialist	2	2	2
5140	Chief Aviation Human Resources	1	1	1
5141	Manager Aviation Administrative Services & Minority Affairs	1	1	1
5289	Aviation Safety & Insurance Program Supervisor	1	1	1
5294	Aviation Records & Support Services Manager	1	1	-
5303	Airport Clerk 2	1	1	1
5306	Airport Office Support Specialist 2	1	1	1
5310	Airport Secretary	2	2	2
5322	Airport Records Center Clerk 2	1	1	1
5329	Airport Duplicating Equipment Operator 2	1	1	1
5343	Airport Driver Messenger	2	2	2
	Total	31	31	29



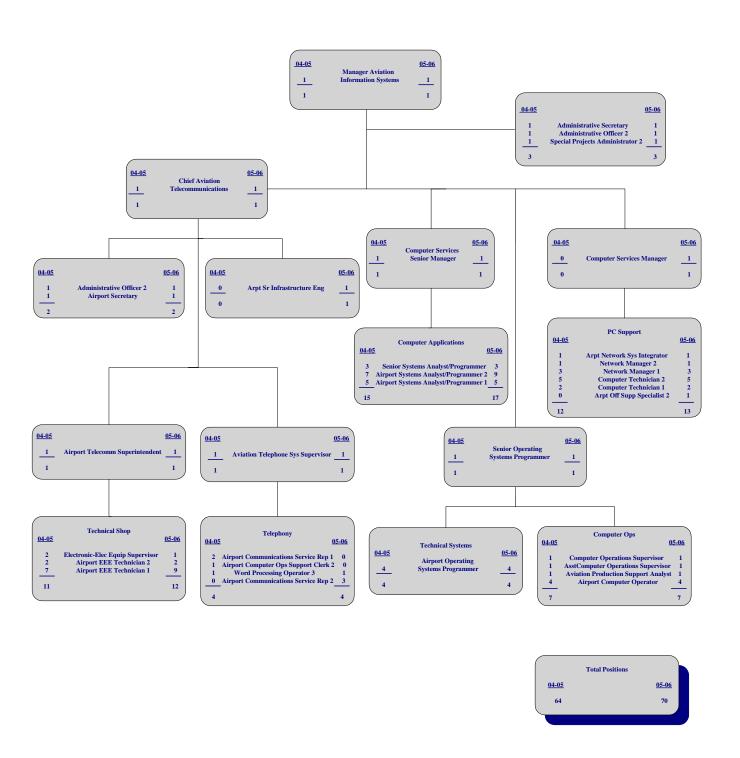
	Adopted Budget Actual FY 2005 FY 2005		Adopted Budget FY 2006		
Salary/Fringes					
Regular	\$ 912,325	\$	1,027,754	<i>\$</i>	1,015,295
Over-time	500		7,518		200
Fringes	207,068		306,083		268,790
Total Salary/Fringes	\$ 1,119,893	\$	1,341,355	\$	1,284,285
Outside Contract Services	126,500		84,958		60,000
Travel	5,000		6		1,000
Registration Fees	500		395		1,000
Capital	-		2,253		-
Other/Operating	21,500		3,821		13,400
Total	\$ 1.273.393	\$	1.432.788	\$	1.359.685

осс		Adopted Budget	Projection	Adopted Budget
Code	Occupational Title	FY 2005	FY 2005	FY 2006
0013	Clerk 4	1	1	2
0094	Administrative Secretary	1	1	1
0811	Administrative Officer 2	1	1	1
0877	Contracts Compliance Specialist 2	1	1	-
5016	Chief Aviation Contracts Administration	1	1	1
5105	Manager Aviation Contracts Administration	1	1	1
5292	PGTS Coordinator	1	1	1
5296	Aviation Procurement Contracts Officer	3	3	3
5297	Aviation Senior Procurement Contracts Officer	4	4	4
5310	Airport Secretary	1	1	1
	Total	15	15	15



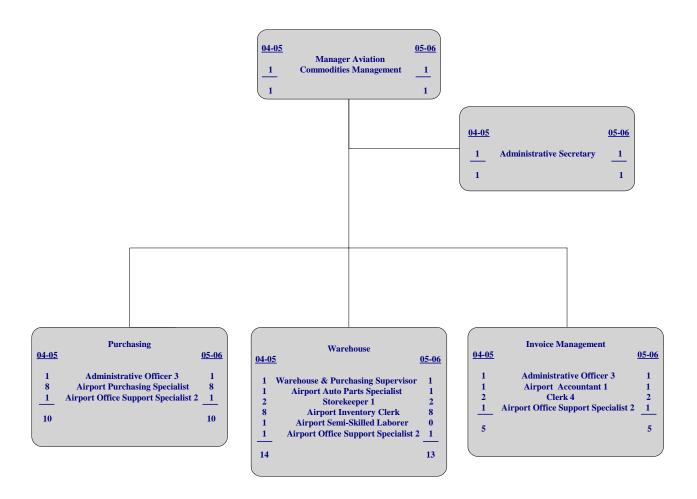
	Adopted Budget FY 2005		Actual FY 2005		Adopted Budget FY 2006	
Salary/Fringes						
Regular	\$ 1,531,830	\$	1,390,693	\$	1,599,738	
Over-time	50,000		59,049		50,000	
Fringes	392,089		388,663		466,465	
Total Salary/Fringes	\$ 1,973,919	\$	1,838,405	\$	2,116,203	
Outside Contract Services	3,190,300		1,022,031		1,140,100	
Travel	5,000		-		-	
Registration Fees	3,000		12,358		-	
Capital	-		-		-	
Other/Operating	 408,600		276,991		377,100	
Total	\$ 5,580,819	\$	3,149,785	\$	3,633,403	

		Adopted		Adopted
OCC		Budget	Projection	Budget
Code	Occupational Title	FY 2005	FY 2005	FY 2006
0094	Administrative Secretary	1	1	1
1032	Architect 1	3	3	3
1827	Computer Tech 2	-	-	1
1845	Senior Systems Analyst/Programmer	2	2	2
5052	Deputy Chief Airport Technical Support Division	1	1	-
5054	Manager Aviation Technical Support	1	1	1
5286	Aviation Signage Supervisor	1	1	1
5290	Airport Signage Design Engineer	1	1	1
5329	Airport Duplicating Equipment Operator 2	1	1	1
5353	Airport Systems Analyst/Programmer 2	1	1	1
5404	Airport Maintenance Mechanic	3	3	3
5487	Airport Engineering Drafter 2	2	2	2
5489	Airport Architectural Drafter 2	12	11	11
6611	Construction Manager 2	-	1	1
	Total	29	29	29



	Adopted		Adopted
	Budget	Actual	Budget
	FY 2005	FY 2005	FY 2006
Salary/Fringes	 		
Regular	\$ 3,851,765	\$ 4,544,735	\$ 4,704,230
Over-time	30,000	52,526	40,000
Fringes	 893,768	 1,122,848	 1,263,036
Total Salary/Fringes	\$ 4,775,533	\$ 5,720,109	\$ 6,007,266
Outside Contract Services	6,799,553	3,248,858	5,556,500
Travel	11,800	20,140	11,800
Registration Fees	2,337	-	-
Capital	-	207,553	-
Other/Operating	1,164,496	470,128	511,216
Total	\$ 12,753,719	\$ 9,666,788	\$ 12,086,782

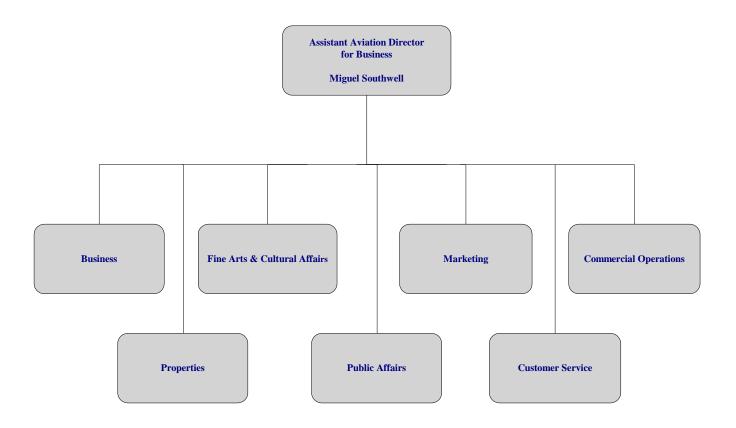
		Adopted		Adopted
OCC		Budget	Projection	Budget
Code	Occupational Title	FY 2005	FY 2005	FY 2006
0053	Word Processing Operator 3	1	1	1
0094	Administrative Secretary	1	1	1
0811	Administrative Officer 2	2	2	2
0832	Special Projects Administrator 2	1	1	1
1820	Asst Computer Operations Supervisor	1	1	1
1821	Computer Operations Supervisor	1	1	1
1827	Computer Technician 2	5	5	5
1832	Network Manager 1	3	3	3
1833	Network Manager 2	1	1	1
1845	Senior Systems Analyst/Programmer	3	3	3
1847	Computer Services Manager	-	-	1
1848	Computer Services Senior Manager	1	1	1
1851	Senior Operating Systems Programmer	1	1	1
5096	Manager Aviation Information Systems	1	1	1
5252	Aviation Production Support Analyst	1	1	1
5278	Aviation Telephone System Supervisor	1	1	1
5280	Airport Telecommunications Superintendent	1	1	1
5281	Chief Aviation Telecommunications	1	1	1
5306	Airport Office Support Specialist 2	-	-	1
5310	Airport Secretary	1	1	1
5348	Airport Computer Technician 1	2	2	2
5349	Aviation Senior Infrastructure Systems Engineer	-	1	1
5350	Airport Communications Service Rep 1	2	-	-
5351	Airport Communications Service Rep 2	-	3	3
5352	Airport Systems Analyst/Programmer 1	5	5	5
5353	Airport Systems Analyst/Programmer 2	7	7	9
5354	Airport Computer Operator	4	4	4
5355	Airport Operating Systems Programmer	4	4	4
5356	Airport Network Systems Integrator	1	1	1
5357	Airport Computer Operations Support Clerk 2	1	-	-
5472	Airport Electronic-Electrical Equipment Tech 1	7	7	9
5474	Airport Electronic-Electrical Equipment Tech 2	2	2	2
6574	Electronic-Electrical Equipment Supervisor	2	1	1
	Total	64	64	70





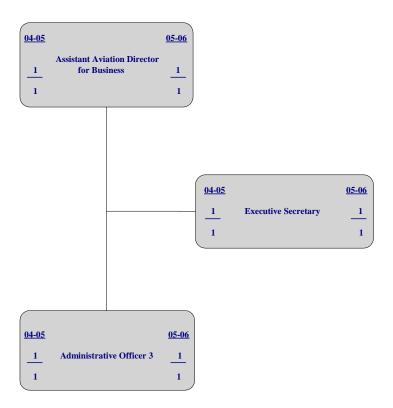
	Adopted Budget FY 2005		Actual FY 2005		Adopted Budget FY 2006
Salary/Fringes		_			 _
Regular	\$	1,189,567	\$	1,214,053	\$ 1,334,294
Over-time		-		14,338	-
Fringes		336,025		419,656	 433,062
Total Salary/Fringes	\$	1,525,592	\$	1,648,047	\$ 1,767,356
Outside Contract Services		500,500		393,955	347,824
Travel		600		571	-
Registration		105		-	100
Capital		-		-	-
Other/Operating		547,700		522,038	303,350
Total	\$	2,574,497	\$	2,564,611	\$ 2,418,630

		Adopted		Adopted
occ		Budget	Projection	Budget
Code	Occupational Title	FY 2005	FY 2005	FY 2006
0013	Clerk 4		2	2
0094	Administrative Secretary	1	1	1
0220	Storekeeper 1	2	2	2
0812	Administrative Officer 3	2	2	2
5068	Manager Aviation Commodities Management	1	1	1
5277	Aviation Warehouse & Purchasing Supervisor	1	1	1
5295	Airport Purchasing Specialist	8	8	8
5306	Airport Office Support Specialist 2	3	3	3
5318	Airport Inventory Clerk	8	8	8
5339	Airport Accountant 1	1	1	1
5402	Airport Semi-Skilled Laborer	1	1	-
5405	Airport Auto Parts Specialist 2	1	1	1
	Total	31	31	30





	Adopted Budget FY 2005		Actual FY 2005		Adopted Budget FY 2006	
Salary/Fringes		_		_		_
Regular	\$	4,614,766	\$	4,387,753	\$	4,662,300
Over-time		15,250		44,722		15,250
Fringes		1,148,551		1,133,093		1,288,724
Total Salary/Fringes	\$	5,778,567	\$	5,565,568	\$	5,966,274
Outside Contract Services		2,808,520		1,527,190		1,605,700
Management Consulting Services		500,000		490,542		600,000
General Publicity Advertisement		100,000		30,664		70,000
Travel		105,685		61,985		133,040
Registration Fees		5,935		6,723		24,105
Capital		_		383		-
Other/Operating		152,170		63,958		125,440
Total	\$	9,450,877	\$	7,747,013	\$	8,524,559
Positions		84		73		76

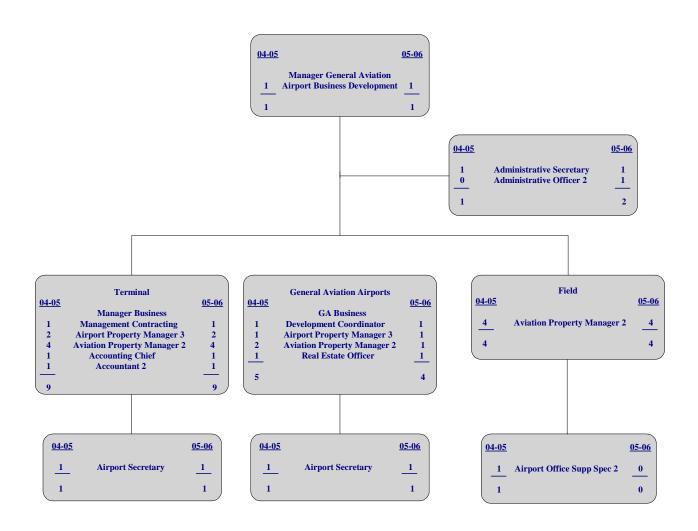





	Adopted Budget FY 2005	Actual FY 2005	Adopted Budget FY 2006
Salary/Fringes			
Regular	\$ 242,246	\$ 235,020	\$ 249,001
Over-time	-	-	-
Fringes	60,562	58,755	55,184
Total Salary/Fringes	\$ 302,808	\$ 293,775	\$ 304,185
Outside Contract Services	-	-	-
Travel	8,800	-	20,700
Registration Fees	500	-	500
Capital	-	-	-
Other/Operating	-	-	-
Total	\$ 312.108	\$ 293,775	\$ 325,385

Business

OCC	O constituted Tide	Adopted Budget	Projection EV 2005	Adopted Budget
Code	Occupational Title	FY 2005	FY 2005	FY 2006
0095	Executive Secretary	1	1	1
0812	Administrative Officer 3	1	1	1
5182	Assistant Aviation Director Business	1	1	1
	Total	3	3	3






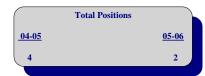
	Adopted Budget Actual FY 2005 FY 2005			Adopted Budget FY 2006	
Salary/Fringes	 				
Regular	\$ 1,257,024	\$	1,111,130	\$	1,523,424
Over-time	-		-		-
Fringes	 291,703		289,158		401,004
Total Salary/Fringes	\$ 1,548,727	\$	1,400,288	\$	1,924,428
Outside Contract Services	474,720		115,278		150,000
Management Consulting Services	500,000		490,542		600,000
Travel	12,435		1,042		35,840
Registration Fees	-		405		8,805
Capital	-		383		-
Other/Operating	4,970		4,549		18,480
Total	\$ 2,540,852	\$	2,012,487	\$	2,737,553

Properties

		Adopted		Adopted
Occ		Budget	Projection	Budget
Code	Occupational Title	FY 2005	FY 2005	FY 2006
0094	Administrative Secretary	1	1	1
0316	Accountant 2	1	1	1
0811	Administrative Officer 2	-	-	1
3556	Real Estate Officer	1	1	1
5039	Manager Business Management Contracting	1	1	1
5116	Accounting Chief	1	1	1
5171	Manager General Aviation Airport Business Development	1	1	1
5211	Aviation Property Manager 2	10	10	9
5212	Airport Property Manager 3	3	3	3
5231	General Aviation Business Development Coordinator	1	1	1
5306	Airport Office Support Specialist 2	1	1	1
5310	Airport Secretary	2	2	1
	Total	23	23	22



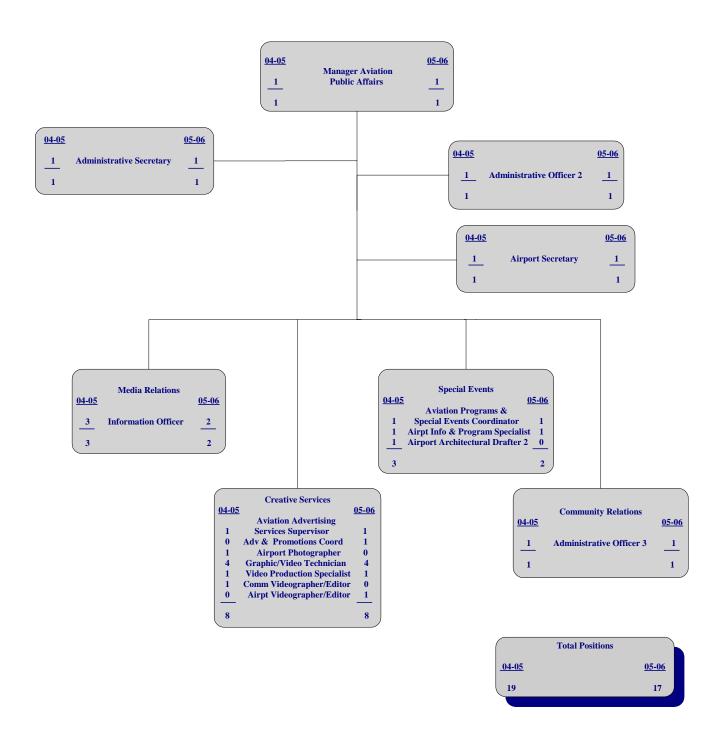
\*Eliminated



	Adopted Budget Actual FY 2005 FY 2005			Adopted Budget FY 2006	
Salary/Fringes					
Regular	\$ 160,931	\$	161,180	<i>\$</i>	127,763
Over-time	-		-		-
Fringes	42,418		41,814		35,267
Total Salary/Fringes	\$ 203,349	\$	202,994	\$	163,030
Outside Contract Services	120,000		73,945		84,000
Travel	6,000		4,296		5,000
Registration Fees	1,000		790		1,000
Capital	-		-		-
Other/Operating	1,600		10,245		4,000
Total	\$ 331.949	\$	292.270	\$	257.030

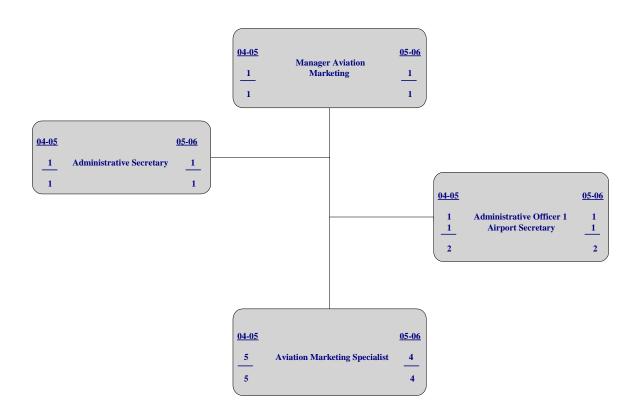
Fine Arts & Cultural Affairs

OCC		Adopted Budget	Projection	Adopted Budget
Code	Occupational Title	FY 2005	FY 2005	FY 2006
0811	Administrative Officer 2	1	1	1
5023	Manager Airport Fine Arts & Cultural Affairs	1	1	1
5306	Airport Office Support Specialist 2	1	1	-
5358	Airport Art Gallery Attendant	1	-	-
	Total	4	3	2



	Adopted Budget FY 2005		Actual FY 2005		Budget Actual			Adopted Budget FY 2006
Salary/Fringes		_			<u> </u>			
Regular	\$	947,436	\$	943,754	\$	846,895		
Over-time		10,000		8,932		10,000		
Fringes		252,634		248,222		252,418		
Total Salary/Fringes	\$	1,210,070	\$	1,200,908	\$	1,109,313		
Outside Contract Services		1,122,300		549,122		696,300		
General Publicity Advertisement		100,000		30,664		70,000		
Travel		3,000		2,263		10,000		
Registration Fees		135		225		3,000		
Capital		-		-		-		
Other/Operating		66,650		28,361		29,200		
Total	\$	2,502,155	\$	1,811,543	\$	1,917,813		

OCC		Budget	Projection	Budget
Code	Occupational Title	FY 2005	FY 2005	FY 2006
0094	Administrative Secretary	1	1	1
0811	Administrative Officer 2	1	1	1
0812	Administrative Officer 3	1	2	1
2307	Information Officer	3	2	2
2317	Graphic/Video Technician	4	4	4
2332	Video Production Specialist	1	1	1
2334	Communications Videographer/Editor	1	-	-
5142	Manager Aviation Public Affairs	1	1	1
5220	Aviation Programs & Special Events Coordinator	1	1	1
5222	Aviation Advertising Services Supervisor	1	1	1
5225	Airport Videographer/Editor	-	1	1
5226	Aviation Advertising & Promotions Coordinator	-	1	1
5310	Airport Secretary	1	1	1
5331	Airport Photographer	1	-	-
5362	Airport Information & Program Specialist	1	1	1
5489	Airport Architectural Drafter 2	1	1	-
	Total	19	19	17

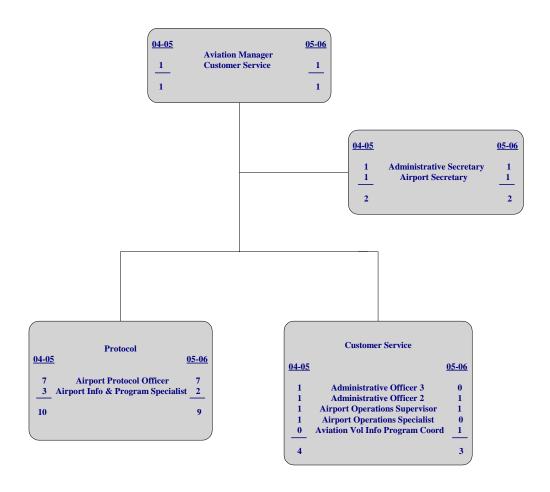




	Adopted			Adopted
	Budget	Actual		Budget
	 FY 2005	 FY 2005		FY 2006
Salary/Fringes	 _	 		_
Regular	\$ 537,415	\$ 574,524	\$	501,298
Over-time	250	112		250
Fringes	 128,043	 136,436		130,600
Total Salary/Fringes	\$ 665,708	\$ 711,072	\$	632,148
Outside Contract Services	570,500	468,649		340,300
Travel	40,000	38,703		38,500
Registration Fees	3,500	4,828		6,000
Capital	-	-		-
Other/Operating	 16,600	 9,336		16,900
Total	\$ 1,296,308	\$ 1.232.588	\$	1.033.848

Marketing

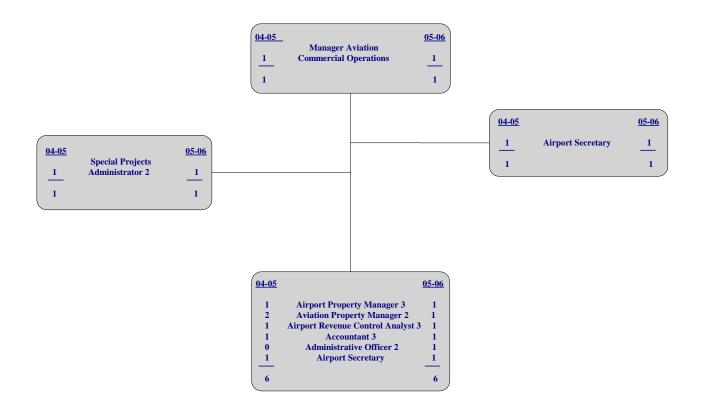
		Adopted		Adopted
OCC		Budget	Projection	Budget
Code	Occupational Title	FY 2005	FY 2005	FY 2006
0094	Administrative Secretary	1	1	1
0810	Administrative Officer 1	1	1	1
5038	Manager Aviation Marketing	1	1	1
5234	Aviation Marketing Specialist	5	4	4
5310	Airport Secretary	1	1	1
	Total	9	8	8





	Adopted Budget Actual FY 2005 FY 2005		Actual FY 2005	Adopted Budget FY 2006	
Salary/Fringes					
Regular	\$ 881,389	\$	788,251	\$	820,912
Over-time	5,000		35,678		5,000
Fringes	242,394		226,428		254,281
Total Salary/Fringes	\$ 1,128,783	\$	1,050,357	\$	1,080,193
Outside Contract Services	159,000		125,240		128,100
Travel	4,450		3,276		8,000
Registration	800		-		800
Capital	-		-		-
Other/Operating	48,900		8,625		47,160
Total	\$ 1,341,933	\$	1,187,498	\$	1,264,253

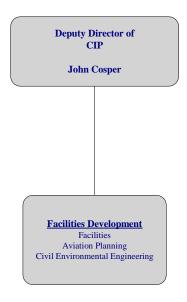
осс		Adopted Budget	Projection	Adopted Budget
Code	Occupational Title	FY 2005	FY 2005	FY 2006
0094	Administrative Secretary	1	1	1
0811	Administrative Officer 2	1	1	1
0812	Administrative Officer 3	1	1	-
5181	Manager Aviation Customer Service Div	1	1	1
5202	Airport Operations Supervisor	1	1	1
5205	Airport Operations Specialist	1	1	-
5251	Aviation Volunteer Information Program Coordinator	-	1	1
5310	Airport Secretary	1	1	1
5360	Airport Protocol Officer	7	7	7
5362	Airport Information & Program Specialist	3	2	2
	Total	17	17	15





			Actual		Adopted Budget FY 2006	
Salary/Fringes						
Regular	\$ 588,325	\$	573,894	\$	593,007	
Over-time	-		-		-	
Fringes	130,797		132,280		159,970	
Total Salary/Fringes	\$ 719,122	\$	706,174	\$	752,977	
Outside Contract Services	362,000		194,956		207,000	
Travel	31,000		12,405		15,000	
Registration Fees	-		475		4,000	
Capital	-		-		-	
Other/Operating	13,450		2,842		9,700	
Total	\$ 1.125.572	\$	916.852	\$	988.677	

OCC Code	Occupational Title	Adopted Budget FY 2005	Projection FY 2005	Adopted Budget FY 2006
0094	Administrative Secretary	1	1	1
0317	Accountant 3	1	1	1
0811	Administrative Officer 2	-	-	1
0832	Special Projects Administrator 2	1	1	1
5179	Manager Aviation Concession & Retail Development	1	1	1
5211	Aviation Property Manager 2	2	2	1
5212	Airport Property Manager 3	1	1	1
5239	Airport Revenue Control Analyst 3	1	1	1
5310	Airport Secretary	1	1	1
	Total	9	9	9



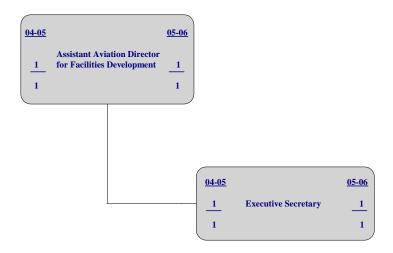


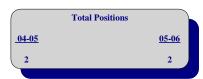
# Miami-Dade Aviation Department

## CIP GROUP

Manages design, bid & award & construction of the CIP; management of the interior design projects; provides short & long range planning for the department's airports; manages the environmental systems & infrastructure; & supports the environmental, civil & aviation fuel needs for the department

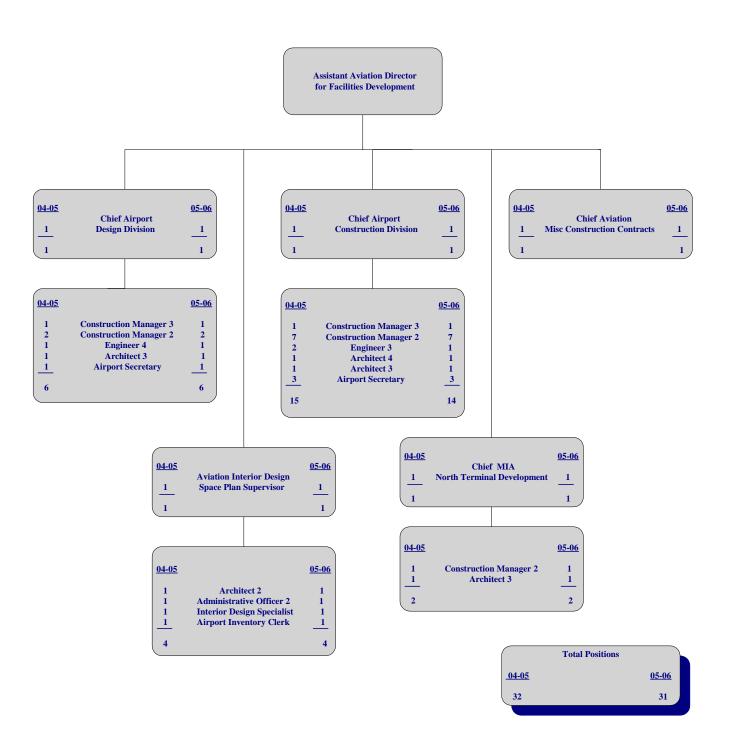
	Adopted Budget Actual FY 2005 FY 200					
Salary/Fringes						
Regular	\$ 4,943,870	\$	4,807,614	\$	4,902,107	
Over-time	-		498		-	
Fringes	1,092,048		1,183,878		1,245,756	
Total Salary/Fringes	\$ 6,035,918	\$	5,991,990	\$	6,147,863	
Outside Contract Services	6,333,029		2,714,874		6,168,325	
Temporary Help	12,800		-		-	
GSA Architectural Services	15,000		-		-	
Dade County D.E.R.M.	585,000		1,627,085		872,000	
Derm Storm Water	30,000		-		-	
Travel	37,500		15,908		31,900	
Registration Fees	8,790		555		8,800	
Capital	145,000		1,287		50,000	
Other/Operating	371,663		267,358		354,642	
Total	\$ 13,574,700	\$	10,619,057	\$	13,633,530	
Positions	69		60		65	





Regular Over-time Fringes  Total Salary/Fringes Outside Contract Services Travel Registration Fees Capital Other/Operating	Adopted Budget FY 2005	Actual FY 2005	Adopted Budget FY 2006
Salary/Fringes			
Regular	\$ 217,090	\$ 226,338	\$ 234,219
Over-time	-	-	-
Fringes	54,273	56,585	46,002
Total Salary/Fringes	\$ 271,363	\$ 282,923	\$ 280,221
Outside Contract Services	-	-	-
Travel	8,800	-	4,500
Registration Fees	500	-	1,000
Capital	-	-	-
Other/Operating	 	 =_	 2,271
Total	\$ 280,663	\$ 282,923	\$ 287,992

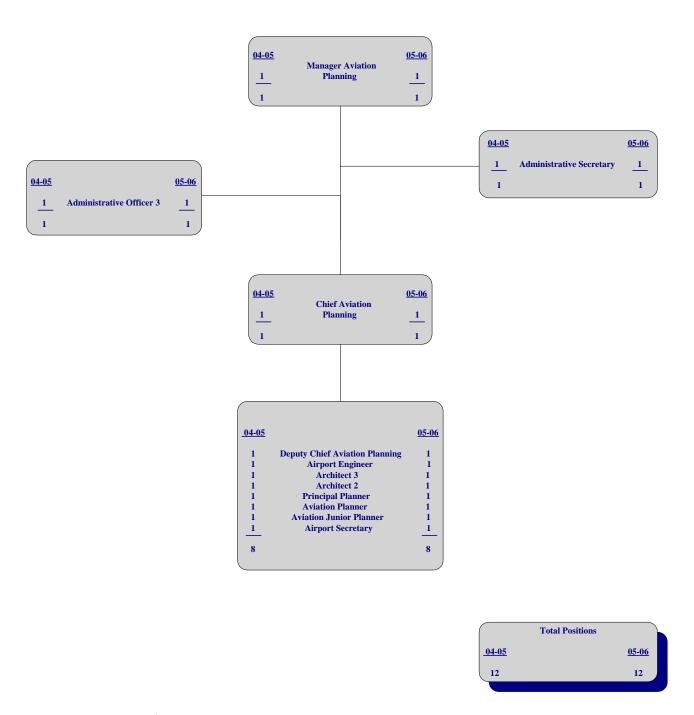
		Adopted		Adopted	
OCC		Budget	Projection	Budget	
Code	Occupational Title	FY 2005	FY 2005	FY 2006	
0095	Executive Secretary	1	1	1	
5192	Assistant Aviation Director Facilities Development	1	1	1	
	Total	2	2	2	



	Adopted Budget FY 2005				Adopted Budget FY 2006	
Salary/Fringes	 _		_			
Regular	\$ 2,565,538	\$	2,474,731	<i>\$</i>	2,425,696	
Over-time	-		105		-	
Fringes	551,377		582,602		605,817	
Total Salary/Fringes	\$ 3,116,915	\$	3,057,438	\$	3,031,513	
Outside Contract Services	3,032,029		204,635		3,864,325	
GSA Architectural Services	15,000		-		-	
Travel	7,700		5,437		6,400	
Registration Fees	1,990		-		1,500	
Capital	120,000		1,287		50,000	
Other/Operating	282,163		223,450		269,871	
Total	\$ 6,575,797	\$	3,492,247	\$	7.223.609	

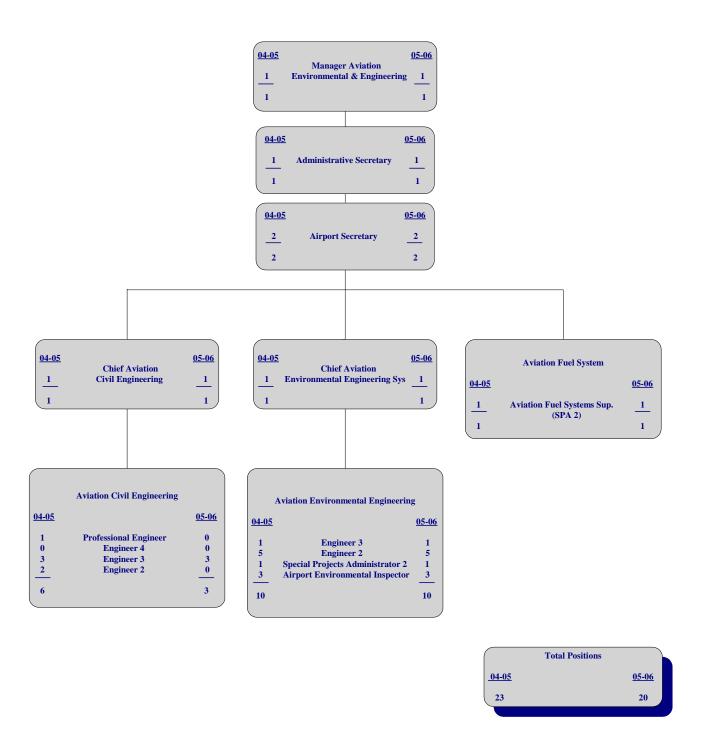
Facilities

		Adopted		Adopted
OCC		Budget	Projection	Budget
Code	Occupational Title	FY 2005	FY 2005	FY 2006
0811	Administrative Officer 2	1	1	1
1022	Engineer 3	2	1	1
1023	Engineer 4	1	1	1
1033	Architect 2	1	1	1
1034	Architect 3	3	3	3
1035	Architect 4	1	1	1
5076	Chief Airport Design Division	1	1	1
5078	Chief Aviation Miscellaneous Construction Contracts	1	1	1
5086	Chief Airport Construction Division	1	1	1
5176	Chief MIA North Terminal Development	1	1	1
5219	Aviation Interior Design Space Plan Supervisor	1	1	1
5310	Airport Secretary	4	4	4
5318	Airport Inventory Clerk	1	1	1
6481	Interior Design Specialist	1	1	1
6611	Construction Manager 2	10	11	10
6612	Construction Manager 3	2	2	2
	Total	32	32	31



	Adopted Budget Actual FY 2005 FY 2005			Adopted Budget FY 2006	
Salary/Fringes					
Regular	\$ 767,191	\$	747,586	\$	806,311
Over-time	-		65		-
Fringes	168,866		221,471		218,498
Total Salary/Fringes	\$ 936,057	\$	969,122	\$	1,024,809
Outside Contract Services	200,000		367,327		59,000
Temporary Help	12,800		-		-
Travel	11,000		6,701		11,000
Registration Fees	2,300		435		2,300
Capital	25,000		-		-
Other/Operating	 6,500		1,260		5,500
Total	\$ 1,193,657	\$	1,344,845	\$	1,102,609

		Adopted		Adopted
occ		Budget	Projection	Budget
Code	Occupational Title	FY 2005	FY 2005	FY 2006
0094	Administrative Secretary	1	1	1
0812	Administrative Officer 3	1	1	1
1033	Architect 2	1	1	1
1034	Architect 3	1	1	1
2009	Principal Planner	1	1	1
5134	Deputy Chief Aviation Planning	1	1	1
5135	Chief Aviation Planning Division	1	1	1
5167	Manager Aviation Planning	1	1	1
5282	Airport Engineer	1	1	1
5283	Aviation Junior Planer	1	1	1
5284	Aviation Planner	1	1	1
5310	Airport Secretary	1	1	1
	Total	12	12	12



	Adopted Budget FY 2005	Actual FY 2005	Adopted Budget FY 2006		
Salary/Fringes	 		<u>-</u>		
Regular	\$ 1,394,051	\$ 1,358,959	\$	1,435,881	
Over-time	-	328		-	
Fringes	317,532	323,220		375,439	
Total Salary/Fringes	\$ 1,711,583	\$ 1,682,507	\$	1,811,320	
Outside Contract Services	3,101,000	2,142,912		2,245,000	
Dade County D.E.R.M.	585,000	1,627,085		872,000	
Derm Storm Water	30,000	-		-	
Travel	10,000	3,770		10,000	
Registration Fees	4,000	120		4,000	
Capital	-	-		-	
Other/Operating	 83,000	 42,648		77,000	
Total	\$ 5,524,583	\$ 5,499,042	\$	5,019,320	

Civil Environmental Engineering

		Adopted		Adopted
OCC		Budget	Projection	Budget
Code	Occupational Title	FY 2005	FY 2005	FY 2006
0094	Administrative Secretary	1	1	1
0832	Special Projects Administrator 2	2	2	2
1021	Engineer 2	7	7	5
1022	Engineer 3	4	4	4
1050	Professional Engineer	1	-	-
5080	Chief Aviation Civil Engineering	1	1	1
5092	Manager Aviation Environmental Engineering	1	1	1
5107	Chief Aviation Environmental Engineering System	1	1	1
5310	Airport Secretary	2	2	2
5466	Airport Environmental Inspector	3	3	3
	Total	23	22	20

	Actual FY 2004	Adopted Budget FY 2005		Actual FY 2005	Adopted Budget FY 2006
Salary/Fringes	 				
Regular	\$ -	\$ -	\$	-	\$ -
Over-time	-	-		-	-
Fringes	-	-		-	-
Total Salary/Fringes	\$ -	\$ -	\$	-	\$ -
Outside Contract Services	(753,226)	1,883,370		3,619,050	6,636,341
Management Consulting Services	324,707	1,750,000		108,254	1,750,000
Utillities	33,491,951	36,547,966		35,097,272	43,298,576
G & A Expenses	11,510,490	7,495,926		11,366,494	3,995,920
G & A Administrative Support	8,841,766	9,587,584		9,587,584	8,896,416
Contingency	-	3,500,000	(a)	-	4,000,000
Other	-	-		-	-
Capital	-	-		1,087,380	-
Total Other	\$ 53,415,688	\$ 60,764,846	\$	60,866,034	\$ 68,577,253
Total	\$ 53,415,688	\$ 60,764,846	\$	60,866,034	\$ 68,577,253

<sup>(</sup>a) \$2,883,026 transferred to other divisions in FY 2004-05

	Danana	90	Eunangag	N	et Income / Loss	% Return
Management Agreements	Revenue	<u> </u>	Expenses		Loss	Keturn
Club America	3,059	,000	1,997,248		1,061,752	34.71%
Airport Parking Associates (APA)	33,180	.865	6,832,699		26,348,166	79.41%
MIA Pharmacy	4,511	,482	3,891,885		619,597	13.73%
Allied Aviation (Fuel Farm)	16,569	,501	9,222,544		7,346,957	44.34%
Hotel	5,987	,371	5,223,045		764,326	12.77%
Top of the Port	3,210	,002	3,765,328		(555,326)	-17.30%
Sub-Total	\$ 66,518			\$	35,585,472	53.50%
Operating Agreements Shuttle Services			4 002 480		(4.002.480)	0.00%
Shuttle Services		_	4,092,489		(4,092,489)	0.00%
Quality Aircraft Services Inc (FIS)		-	9,864,647		(9,864,647)	0.00%
N & K		-	1,828,493		(1,828,493)	0.00%
UNICCO		-	18,216,486		(18,216,486)	0.00%
Vista Building Maintenance		-	1,859,083		(1,859,083)	0.00%
Smarte Carte		-	1,100,000		(1,100,000)	0.00%
Sub-Total	\$	- \$	36,961,198	\$	(36,961,198)	0.00%
Total	\$ 66,518	221	67,893,947	\$	(1,375,726)	-2.07%

Event Title	Amount	
The International Trade Consortium (ITC)	\$	200,000
Custom/Trade/Finance Symposium of the Americas		5,000
U.S. Africa Air Transportation Summit		15,000
Airport Minority Advisory Council		5,000
2005 Dade Days in Tallahassee		5,000
Airport Council International		13,000
Category X Airport Security Coordinators Meeting		8,000
FBI Airport Security Training Conference		2,000
Security and Safety Union Meetings		2,000
Miami Gallery Exhibition Program		5,000
MDTV Promotional Spot Program		50,000
New MIA Projects/Inaugurations		10,000
Media Day		2,500
The Miami Conference in the Caribbean		5,000
Inaugural for New Airlines		7,500
Caribbean Symposium		5,000
MDAD Health & Safety Fair		3,000
Total	<b>\$</b>	343,000

#### The International Trade Consortium (ITC)

**Event title: Trade Mission** - The purpose of this center is to coordinate incoming and outgoing trade missions to publish an international calendar of events, and to develop a strategic plan for the Trade Mission Center.

#### Custom/Trade/Finance Symposium

**Event title: Eight Symposiums of the Americas -** The Symposium provides an annual forum for the nations leading customs officials and business trade executives to learn the latest advances in trade talks, and transportation. It presents a forum to exchange views on how to develop strategies to enhance the growth of international trade, and automation and modernization of customs procedure so essential for the efficient movement of goods and passengers through Miami International Airport.

#### U.S. Africa Air Transportation Summit

**Event title:** Air Service - The Miami-Dade Aviation Department will promote new air services and trade for Miami International Airport.

#### Airport Minority Advisory Council

**Event title:** Annual Sponsorship - The Airport Minority Advisory Council (AMAC) promotes the full participation of minority women-owned business in airport contracts, and promotes the employment of minorities and women in the airport industry. This organization has over 600 members, including minority and women business, airport operators, corporation, government official and other aviation entities.

### Miami-Dade County Days

**Event title: 2005 Dade Days in Tallahassee -** Miami-Dade Days provides a unique opportunity for participants, including local officials and community leaders to discuss legislative priorities with state legislators in an informal setting.

#### Airport Council International

**Event title: Conference -** The Miami-Dade Aviation Department will be co-hosting numerous conferences with Airport Council International during this fiscal year. The conferences will enable Miami International Airport to promote itself to a large number of airports.

#### Miami-Dade County Aviation Department

**Event title: Category X Airport Security Coordinators Meeting -** The Miami-Dade Aviation Department implemented this new program to bring, share and exchange common concerns with security coordinators from across the country.

### Miami-Dade County Aviation Department

**Event title: FBI Airport Security Training Conference -** This program had been implemented to train FBI agents in the specifics of security at major international airports as well as security personnel. It also provides the opportunity for local and federal law enforcement personnel to meet with and discuss similar security concerns and issues with airport security personnel from throughout the country.

#### Miami-Dade County Aviation Department

**Event title: Security and Safety Union Meetings -** Meetings conducted by Miami-Dade Aviation Department at MIA to promote safety and security among union workers.

#### Miami-Dade County Aviation Department

**Event title: Miami Gallery Exhibition Program -** This program promotes art and cultural exhibitions to enhance the customer experience at MIA.

#### Miami-Dade County Aviation Department/Miami-Dade County

**Event title: MDTV Promotional Spot Program** (**MOU**) - For services rendered by Miami-Dade TV Promotional Spots Program to promote Miami International Airport.

#### **Capital Improvement Program Events**

**Event title:** New MIA projects/inaugurations - Ongoing CIP projects at Miami International Airport.

#### Miami-Dade County Aviation Department

**Even title: Media Day -** This is a special event conducted by the Miami-Dade County Aviation department to gather all the local media to explain the development of the Capital Improvement Programs and how they can assist in reaching out to residents when utilizing Miami International Airport.

#### Caribbean Central American Action Conference

**Event title: The Miami Conference in the Caribbean -** This conference is held every year in Miami and provides a forum for deliberation on diverse policies and business issues in the countries of the Caribbean basin. CLAA is focusing in the vote from CARICOM member-countries to name Miami as the location for the Permanent FTAA Secretariat. Miami International Airport has strong interest in securing the Secretariat in Miami to maintain its position as the US air service gateway to Latin America and the Caribbean.

#### Miami-Dade County Aviation Department

**Event title: Inaugural for new airlines -** The department will be co-hosting inaugural ceremonies for new airlines servicing MIA with the respective airline.

#### Free Trade Area of the Americas (FTAA)

**Event title: Caribbean symposium -** The FTAA Caribbean Symposium will promote Miami-Dade County as the viable candidate for the future Headquarters.

## Miami-Dade County Aviation Department

**Event title:** Annual MDAD Health and Safety Fair - This event is for Miami Dade Aviation Department to promote safety and awareness for employees, property and our business partners.

Ordinance

## Revenue Fund

Tamiami Airport Opa-locka Airport Homestead Airport T & T Airport Transfer from Improvement Fund	45,538,000 508,333,000
Miami International Airport Tamiami Airport Opa-locka Airport Homestead Airport T & T Airport Transfer from Improvement Fund Total	508,333,000
Tamiami Airport Opa-locka Airport Homestead Airport T & T Airport Transfer from Improvement Fund Total  \$ 5	
Opa-locka Airport Homestead Airport T & T Airport Transfer from Improvement Fund Total  \$ 5	
Homestead Airport T & T Airport Transfer from Improvement Fund Total  \$ 1	1,679,000
T & T Airport Transfer from Improvement Fund  Total  \$ 1	2,419,000
Transfer from Improvement Fund  Total  \$ 5	425,000
Total \$	-
	35,295,000
Expenditures:	\$593,689,000
Miami International Airport	336,393,000
Tamiami Airport	690,000
Opa-locka Airport	769,000
Homestead Airport	515,000
T & T Airport	334,000
Contingency	4,000,000
Transfer to General Fund Administrative Reimbursement	10,098,000
Empowerment Zone Projects (matching funds)	2,000,000
	\$354,799,000
Transfer to Other Funds:	
Bond Debt Service	157,910,000
Reserve Maintenance	7,500,000
Improvement Fund	25,582,000
	\$190,992,000
Operating Reserve/Ending Cash Balance	\$47,898,000
Total \$	\$593,689,000

# Improvement Fund

Revenues:	2005-06
	0.4.470.000
Carryover	86,472,000
Transfer from Revenue Fund	25,582,000
Interest Earnings	\$00,000 \$112,854,000
Total	\$112,654,000
Expenditures:	
Entitlement	5,000,000
Transfer to Revenue Fund	35,295,000
Ending Cash Balance	72,559,000
Total	\$112,854,000
Reserve Maintenance Fund	
Revenues:	2005-06
Revenues:  Carryover Transfer from Revenue Fund	2005-06 36,500,000 7,500,000
Carryover Transfer from Revenue Fund	36,500,000
Carryover	36,500,000 7,500,000
Carryover Transfer from Revenue Fund Interest Earnings	36,500,000 7,500,000 500,000
Carryover Transfer from Revenue Fund Interest Earnings Total  Expenditures:	36,500,000 7,500,000 500,000 \$44,500,000
Carryover Transfer from Revenue Fund Interest Earnings Total  Expenditures:  Projects Work-in Progress	36,500,000 7,500,000 500,000 \$44,500,000
Carryover Transfer from Revenue Fund Interest Earnings Total  Expenditures:  Projects Work-in Progress Projects Committed	36,500,000 7,500,000 500,000 \$44,500,000
Carryover Transfer from Revenue Fund Interest Earnings Total  Expenditures:  Projects Work-in Progress Projects Committed Capital Repairs and Maintenance	36,500,000 7,500,000 500,000 \$44,500,000 7,000,000 34,500,000
Carryover Transfer from Revenue Fund Interest Earnings Total  Expenditures:  Projects Work-in Progress Projects Committed Capital Repairs and Maintenance Deferred Projects -Uncritical	36,500,000 7,500,000 500,000 \$44,500,000 7,000,000 34,500,000 2,500,000
Carryover Transfer from Revenue Fund Interest Earnings Total  Expenditures:  Projects Work-in Progress Projects Committed Capital Repairs and Maintenance	36,500,000 7,500,000 500,000 \$44,500,000 7,000,000 34,500,000

Ordinance

## Construction Fund

Revenues:	2005-06
Grant Funds	91,758,000
Bond Proceeds	605,111,000
Department Operating Revenue	19,731,000
Interest Earnings	1,000,000
Total	\$717,600,000
Expenditures:	
Construction in Progress	716,600,000
Ending Cash Balance	1,000,000
Total	\$717,600,000

	DESCRIPTION	RATE
1	Establish new Remote Parking Fees	The fee shall be: \$3.00 per hour for the 1 <sup>st</sup> and 2 <sup>nd</sup> hour; \$2.00 for the 3 <sup>rd</sup> hour; and \$8.00 daily maximum.
2	Establish new Valet Parking Fees	The fee shall be: \$7.00 1 <sup>st</sup> hour; \$5.00 per hour for the 2 <sup>nd</sup> and 3 <sup>rd</sup> hour; \$3.00 for the 4 <sup>th</sup> hour; and \$20.00 daily maximum.
3	Revise Concourse Use Fee including CUTE infra- structure charges	The fee shall be \$2.42 per departing seat from the current \$2.17 per departing seat. CUTE portion is \$.06 per departing seat.
4	Revise Ticket Counter Usage Fee hourly fees for common use CUTE equipment operated at CUTE ticket counters and baggage makeup areas. This fee also includes the conversation of Class I ticket counter space rental on a per square foot basis to an hourly charge for CUTE ticket counters.	The fee shall be \$10.45 per ticket counter hour from the current \$8.309, per CUTE ticket counter position up to a maximum of \$126.00 from current \$120.00 per 24-hour day per CUTE ticket counter position.
5	Revise Ticket Counter Display Fees	The fee shall be \$.74 per hour for CUTE ticket counter users from the current \$.856 per hour; \$120.00 monthly cap applies to all users.
6	Revise Hourly Charges  TWOV (Transit without Visa)  Lounges  ITI (International to International)  Lounges  ITI Baggage  BMU Ramp	The fee shall be \$2.68 per hour for each respective area from the current \$2.241 per hour.

	DESCRIPTION	RATE
7	Revise Manual CUTE Ticket Counter Rates	Standard Manual Rate for Wide body Aircraft (over 200 seats) \$293.44 from the current \$232.65, and Narrow Aircraft (100 seats through 200 seats) \$167.68 from the current \$132.94, Regional Commuter Aircraft (20 seats through 100 seats) \$83.84 from the current \$132.94 and Small Turbo Aircraft under 20 seats \$41.92 from the current \$132.94.  Unauthorized Manual Rate for Wide body Aircraft (over 200 seats) \$586.88 from the current \$465.30, and for Narrow Aircraft (100 seats through 200 seats) \$335.36 from the current \$265.88, Regional Commuter Aircraft (20 seats through 100 seats) \$167.68 from the current \$265.88 and Small Turbo Aircraft under 20 seats \$83.84 from the current \$265.88.
8	Establish new Offsite FIDS Rate	The fee shall be \$60 per location per month.
9	Establish new Security Violation Fees	The fee shall be: First Offense \$100.00 Second Offense \$250.00 Third Offense \$500.00 In addition all court cost will also be applicable.

